

2023-2024

LP-GAS & NH3 EQUIPMENT CATALOG



Contents

INTRODUCTION	01
OUR STORY	02-03
EXCELA-FLO REGULATORS	04-49
TRUCK AND PLANT EQUIPMENT	50144
ACCU-MAX FLOAT GAUGES	145-153
PRESSURE RELIEF VALVES & MANIFOLDS	154-167
DOT/ASME CONTAINER VALVES	168-179
DISPENSING VALVES & ADAPTERS	180-185
PIGTAILS, HOGTAILS & HOSE ASSEMBLIES	186-190
FITTINGS & ACCESSORIES	191-211
REPLACEMENT PARTS & REPAIR KITS	212-220
INDEX	221-225
WARRANTY	226-227

ABOUT THIS CATALOG

This catalog is designed to provide a comprehensive overview of Marshall Excelsior's products. Due to the continuous development and additions to our product lines, this catalog may not include all products Marshall Excelsior offers. To see any new products that have been developed after this publication visit www.marshallexcelsior.com.

Pictures in this catalog will resemble the product shown. However, due to continuous improvements and changes in regulations, we do not guarantee that the picture in this catalog will be the exact replica of the product purchased. Any pictures shown in a group of products will resemble the other products being offered in the same group unless otherwise stated.

Marshall Excelsior is a manufacturer of LP-Gas and anhydrous ammonia (NH_3) equipment. Unless otherwise stated, all products are designed and manufactured to be used only with LP-Gas or NH_3 and can withstand temperatures from -40° to $+180^{\circ}$ Fahrenheit. If there is a product that you would like to use for a different application contact your authorized Marshall Excelsior Distributor or Marshall Excelsior before installing the product.

This catalog is for general information only and should <u>not</u> be viewed as an all inclusive catalog of important technical information, regulations, warnings or installation instructions. Contact your authorized Marshall Excelsior Distributor or Marshall Excelsior for more information.





Since 1976 Marshall Excelsior Company has been a progressive manufacturer of top quality and competitively priced LPG & NH₂ equipment that is leading the industry in innovation and low emission products. We offer a full range of products that support the LPG & NH, Bulk Plant, Transport, Delivery/ Dispensing, and Domestic applications. As our product line continues to grow, we are striving to improve product functionality while taking the industry standards to a higher level of quality and performance without adding excessive cost. While following along this path, our engineering staff exercises a heavy reliance on the input from our customers throughout any new product design phase. It has been through these theories and approaches that we have been able to carve out our niche in an industry where safety and performance must work hand-in-hand. Our goal is to create the safest equipment solutions for everyday operations while allowing the largest amount of product to be transferred, dispensed, or otherwise used, resulting in an overall savings to the customer.

In addition to our company philosophy for new product development, you will find our approach to daily operations equally unique. In a time where materials, fuels, and other manufacturing costs are on the rise, we have not only remained competitive, but one of the industry leaders in on-time deliveries and short lead-times. The reason is simple; we not only manufacture our products effectively, but carry one of the most extensive on-hand inventories available in the industry. This allows our distributors to react quickly without having an excessive amount of stock on hand.

Put this together with our proactive, responsive sales and customer service staff and you have a winning combination.

As one of the industry leaders in responsiveness it is essential for our organization to be able to react in a rapid fashion, hence our fully integrated manufacturing and purchasing process. Our capabilities in manufacturing range from high volume to custom made product. Both of which are supported by our wide variety of manufacturing equipment, highly skilled personnel, and dedicated purchasing staff. Combine these attributes with our top notch ISO9001 quality system and you have a combination that easily rivals that of our nearest competition.

Over the course of time Marshall Excelsior Company has become a name that our customers can rely on not only for high quality products and services, but as a partner in building their business. Together, with our commitment to the industries served and our eagerness to improve and expand our product-line our customers routinely find the opportunity to promote our organization. It is through this personal touch that our business has become the organization that it is today.

MEC is innovation made simple



INDUSTRY INVOLVEMENT









































































EVERYTHING STARTS WITH QUALITY

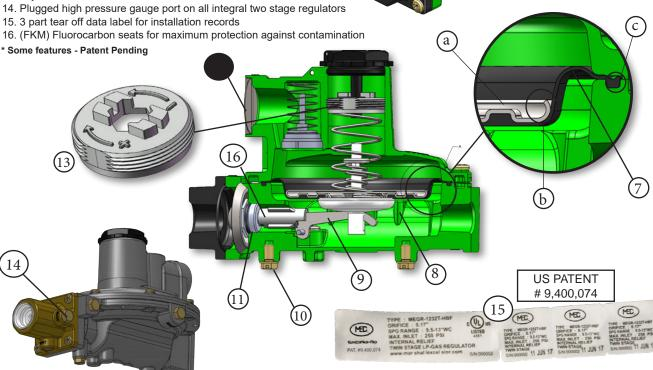






FEATURES AND BENEFITS

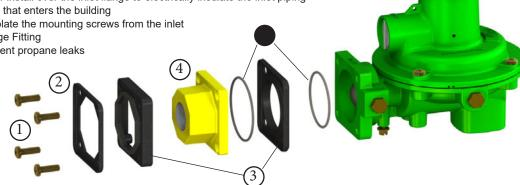
- 1. Dust cap with hex and finger grips
- 2. Full round flange for evenly distributed compression
- 3. Bonnet locating tabs
- 4. Premium powder coat inside and out
- 5. Large wrench flats
- 6. Ribbed vent screen for easy removal
- 7. Fabric reinforced molded diaphragm
 - a. Interlocking diaphragm and diaphragm plate.
 - b. Rounded edges on diaphragm plate
 - c. Sealing and locating bead on diaphragm
- 8. Travel stops to prevent damage to diaphragm
- 9. Stainless steel lever design
- 10. Pre-installed mounting screws for installation convenience
- 11. Large aluminum orifice
- 12. Large drip vent
- 13. Adjustment direction indicator



SENTINEL™ DIELECTRIC INLET CONSTRUCTION



- 2. Reinforcement Plate
 - a. distibutes mounting screw loads across plate
 - b. drip-lip to prevent water and condensation collection
- 3. Dielectric Isolator Plate and Cover
 - a. Isolator plate and cover install over the inlet flange to electrically insulate the inlet piping from the piping system that enters the building
 - b. plate is designed to isolate the mounting screws from the inlet
- 4. Dielectric 3/4" FNPT Flange Fitting
- 5. Double o-ring seal to prevent propane leaks



US PATENT

#10,670,174 B2



INSTALLATION AND OPERATING INSTRUCTIONS

MEGR-1100, 1200 AND 1600 SERIES

!WARNING!

Failure to follow these instructions or to properly install and maintain this equipment could result in an explosion and/or fire causing property damage and personal injury or death.

Marshall Excelsior equipment must be installed, operated and maintained in accordance with federal, state and local codes and MEC instructions. The installation in most states must also comply with NFPA 54 and NFPA 58 standards.

Only personnel trained in the proper procedures, codes, standards and regulations of the LP-Gas industry shall install and service this equipment.



WARNING: These products contain a chemical known to the state of California to cause cancer and birth defects or reproductive harm.

Things to tell the gas customer:

- Show the customer the vent, vent assembly or vent line. Stress that
 this opening must remain unobstructed at all times. Tell the customer
 to check the vent opening after a freezing rain, sleet storm, or snow to
 make sure ice has not formed in the vent.
- Show the customer the shutoff valve on the container. The customer should close this valve immediately if gas is smelled, appliance pilot lights fail to stay on or appear higher than usual or any other abnormal situation occurs.
- Tell the customer to call your company to service the regulator if the regulator vents gas or a leak develops in the system. Only a qualified gas service person shall install or service the regulators.

Scope of the Manual

This instruction manual covers installation and maintenance for the first stage, second stage, and integral two-stage regulators used on LP-Gas vapor service applications. They are not to be used on liquid service.

Description

- 25 Year Recommended Replacement Life: The MEC Regulator Series is designed using rugged time-proven design concepts and constructed of corrosion resistant materials, both internally and externally. With proper installation and periodic inspection and maintenance, they will meet a 25 Year Recommended Replacement Life.
- Screened Drip-Lip: Screened Drip-Lip is oriented either over the inlet, outlet, or at 90° depending on the configuration.
- Pressure Tap Size Restrictions: 1/8" NPT / #54 (0.055") orifice on all
 pressure points
- Temperature Capabilities: -40°F to 160°F (-40°C to 71°C)

Contact the factory if the regulator is to be used on any service other than LP-Gas, or in a Severe Duty Application, or any application other than Domestic Type or Household Use. The following information is located on the spring case: The Part Number, orifice size, spring range and date code.

2nd Stage Low Pressure Regulator - UL Listed:



MEGR-1222 MEGR-1252 MEGR-1622 MEGR-1642 MEGR-1652 FIGURE 1: SECOND STAGE REGULATOR

The second stage regulator is designed to reduce the outlet pressure from a first-stage regulator (usually 10 psig (0,69 bar)) to an outlet pressure of 11 -inches water column (27 millibars).

The combination of a high capacity relief valve and large vent provide overpressure protection which exceeds UL standards and is capable of limiting the downstream pressure to 2 psig (0,14 bar) even in a double failure situation when used with a first-stage regulator.

Integral Two-Stage Regulator - UL Listed:



MEGR-1232 MEGR-1632 FIGURE 2: INTEGRAL TWO-STAGE REGULATOR

The integral two-stage regulator contains a non-adjustable first stage regulator on the inlet of the second stage portion of the regulator. It is designed to reduce the tank pressure to an outlet pressure of 11 inches water column. The second stage portion has a high capacity internal relief valve construction. The first stage does not have an internal relief valve.

First Stage Regulator - UL Listed:



MEGR-1222H MEGR-1622H FIGURE 3: FIRST STAGE REGULATOR

The first stage regulators are designed for high pressure (pounds per square inch) vapor service. These regulators have high capacity internal relief valves. The outlet pressure setting is factory set at a nominal 10 psig (0,69 bar).

2 PSI Service Regulator - UL Listed:



MEGR-1622E MEGR-1652E FIGURE 4: 2 PSI SERVICE REGULATOR

The 2 PSI service regulator is designed to reduce the outlet pressure from a first-stage regulator (usually 10 psig (0.69 bar)) to a nominal outlet pressure of 2 psig (0,14 bar).

The combination of high capacity relief valve and large vent provide overpressure protection which exceeds UL standards and is capable of limiting the downstream pressure in a double failure situation when used with a first-stage regulator.

2-PSI Integral Two Stage Regulator - UL Listed:



MEGR-1232E MEGR-1632E FIGURE 5: 2 PSI INTEGRAL TWO-STAGE REGULATOR

The integral two-stage 2 PSI regulator contains a non-adjustable first stage regulator on the inlet of the second stage portion of the regulator. It is designed to reduce the tank pressure to a nominal outlet pressure of 2 psig (0,14 bar). The second stage portion has a high capacity internal relief valve construction. The first stage does not have an internal relief valve.

Installation

!WARNING!

All vents should be kept open to permit free flow of air in and out of the regulator. Protect vent openings against the entrance of rain, snow, ice formation, paint, mud, insects or any other foreign material that could plug the vent or vent line.



INSTALLATION AND OPERATING INSTRUCTIONS

MEGR-1100, 1200 AND 1600 SERIES

Installation (Continued)

!WARNING!

LP-Gas may discharge to the atmosphere through the vent. An obstructed vent which limits air or gas flow can cause abnormally high pressure that could result in personal injury or property damage.

The first stage and integral two-stage regulators are not suitable for indoor installations. Never use them on low pressure (inches of water column) service because personal injury or property damage could occur.

Before installation:

- Check for damage, which may have occurred in shipment.
- Check for and remove any dirt or foreign material that may have accumulated in the regulator body.
- Replace old pigtails. Blow out any debris, dirt or copper sulfate in the copper tubing and the pipeline.
- Apply pipe compound to the male threads of the pipe before installing the regulator.
- Make sure gas flow through the regulator is in the same direction as the arrow on the body. "Inlet" and "Outlet" connections are clearly marked.



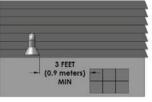
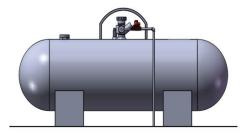


Figure 2: Regulator with Vent Pointed Down

Installation Location, see Figure 2:

- The installed regulator should be adequately protected from vehicular traffic and damage from other external sources.
- Install the regulator with the vent pointed vertically down. If the
 vent cannot be installed in a vertically down position, the regulator
 must be installed under a separate protective cover. Installing the
 regulator with the vent down allows condensation to drain,
 minimizes the entry of water or other debris from entering the
 vent, and minimizes vent blockage from freezing precipitation.
- Do not install the regulator in a location where there can be excessive water accumulation or ice formation, such as directly beneath a down spout, gutter or roof line of building. Even a protective hood may not provide adequate protection in these instances.
- Install the regulator so that any gas discharge though the vent or vent assembly is over 3 -feet (0,9 meters) horizontally from any building opening below the level of discharge and not less than 5feet in any direction away from any source of ignition, openings into direct vent appliances, or mechanical ventilation air intakes.
- Install the regulator high enough above ground level at least 24inches (60 cm) - so that rain splatter cannot freeze in the vent.
- Some installations, such as in areas with heavy snowfall, may require a hood or enclosure to protect the regulator from snow load and vent freeze over.



Horizontally Installed Regulators, see Figure 3:

Horizontally mounted regulators, such as found in single cylinder installations and ASME tanks, must be installed beneath a protective cover or under the ASME tank dome. If possible, slope or turn the vent down sufficiently to allow any condensation to drain out of the spring case. Be careful that the slot in the tank dome or protective cover for the regulator's outlet piping does not expose the vent to the elements. The first stage vent on the integral two-stage regulator should be pointed down

Indoor Installations, see Figure 4:

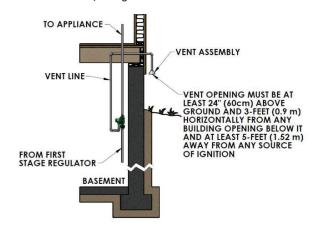


Figure 4: Basement Installation

The first stage and integral regulators are not recommended for indoor installations. The second stage regulator may be installed indoors as follows.

By code, regulators installed indoors have limited inlet pressure, and they **require** a vent line to the outside of the building. A vent assembly, such as MEC ME960 or at least 3/4" NPT pipe, Gray PVC Schedule 40 Rigid Non-Metallic Electrical Conduit for above Ground Service, per UL 651, should be used. The same installation precautions, previously discussed throughout this manual for the regulator vent, apply to the end of the vent tube assembly. Vent lines must not restrict the gas flow from the regulator's internal relief valve. To install the vent line, remove the vent screen and apply a good grade of pipe compound to the male threads of the line. Vent lines should be as straight as possible with a minimum number of bends.

Underground Installations, see Figure 5:

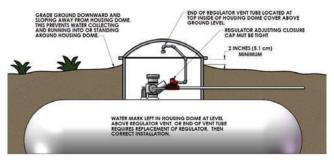


Figure 5: Underground Installation

!WARNING!

The integral two-stage regulators require 2 vent lines, one for the first stage vent (1/4" OD copper tube inverted flare connection: 7/16-24 UN thread) and the other for the second stage vent (3/8" NPT) of the regulator. Failure to use 2 separate vent tubes can result in early regulator failure and / or over pressuring the second stage that could result in fire or personal injury.

A regulator installed in the dome of an underground container requires a vent line to prevent water from entering the regulator spring case. Remove the vent screen(s) and install a vent line(s). The vent line must be run from the regulator vent(s) to above the maximum water table. The vent line opening(s) must terminate at the extreme top inside of the dome cover. Make sure the regulator's closing cap is on tightly, and maintain drainage away from the dome at all times.

Adjustment

Each regulator is factory set. If it becomes necessary to increase the outlet pressure, remove the closing cap and turn the adjustment screw clockwise. Turn the adjusting screw counterclockwise to decrease the outlet pressure.

The inlet and outlet pressure tap plugs may be removed using a 7/16" wrench. The pressure tap is restricted with a #54 orifice, so the plug can be removed with pressure in the regulator. Install a pressure gauge to determine the regulator's inlet pressure and outlet setting during adjustment. Actual pressure at the second stage regulator may be less due to line loss. After setting, add thread sealant to the pipe plug and reinstall it. Replace the closing cap. Check the plug for leakage.

Overpressure Protection

!WARNING!

Some type of overpressure protection is needed if actual inlet pressure can exceed the inlet pressure rating. Overpressuring any portion of this equipment above the limits shown in the Specifications may cause damage to regulator parts, leaks in the regulator, or personal injury due to bursting of pressurecontaining parts or explosion of accumulated gas.

If any portion of the regulator is exposed to an overpressure condition that exceeds the limits in the Specifications, it must be inspected for damage that may have occurred.

Large volumes of gas may discharge though the regulator vent during internal relief valve operation, which can, if not controlled, result in fire or explosion from accumulated gas.

The first stage, integral two-stage, and second stage series regulator, except for the first stage of the integral two-stage, contain internal relief valves. The internal relief valve in all units will give overpressure protection against excessive build-up resulting from seat leakage due to worn parts, chips or foreign material on the orifice. The amount of internal relief protection provided varies with the regulator type and the cause for the overpressure relief valve operation. When the internal relief valve opens, gas escapes to the atmosphere through the regulator's vent.

Some type of additional external overpressure protection must be provided if the outlet pressure in an overpressure condition exceeds the inlet pressure rating of the gas system or downstream equipment. Common methods of external overpressure protection include relief valves, monitoring regulators, shutoff devices, and series regulation.

Maintenance

!WARNING!

To avoid personal injury or equipment damage, do not attempt any maintenance or disassembly without first isolating the regulator from system pressure and relieving all internal pressure.

Regulators that have been disassembled for repair must be tested for proper operation before being returned to service. Only parts manufactured by MEC should be used for repairing MEC regulators. Relight pilot lights according to normal startup procedures found in the appliance manufacturers' instructions. Due to normal wear or damage that may occur from external sources, these regulators must be inspected and maintained

periodically. The frequency of inspection and replacement of the regulators depends upon the severity of service conditions or the requirements of local, state and federal regulations. Even under ideal conditions, these regulators should be replaced after 25 years from date of manufacture or sooner should inspection reveal the need.

Visually inspect the regulator each time a gas delivery is made for:

- Improper installation; such as vent not pointed vertically down or under a cover, no vent line on underground systems
- Plugged or frozen vent
- Wrong regulator or no regulator in the system
- External corrosion
- Flooded Regulator; water in spring case, regulator submersed on underground tanks
- Regulator age
- Any other condition that could cause the uncontrolled escape of gas

Failure to do the above could result in personal injury or property damage.

Vent Opening

Make sure the regulator vent, vent assembly, or vent line does not become plugged by mud, insects, ice, snow, paint, etc. The vent screen aids in keeping the vent from becoming plugged; the screen should be clean and properly installed.

Water inside Regulators from Floods, Weather or Water Table on Underground Systems

Replace any regulator that has been flooded or has been submersed below the water, has water in the spring case or shows evidence of external or internal corrosion. Checking for internal corrosion on the first stage and integral two-stage of the second stage portion, can be done by removing the closing cap and with the aid of a flashlight observing the condition of the relief valve spring, main spring and internal spring barrel area. A more detailed examination will require shutting down the gas system and the complete removal of the adjusting screw. The second stage regulator must be completely disassembled by a qualified person to look for internal corrosion. Closely examine regulators installed with their vent horizontal for signs of corrosion. Correct any improper installations.

Regulator Replacement

Older regulators are more likely to fail catastrophically because of worn or corroded parts. Replace all regulators over 25 years of age. Other service or environmental conditions may dictate replacement of the regulator before the end of its 25 year service life.

Regulators that are installed on underground systems and in areas that are subject to sea salt (coastal) atmospheres should be inspected annually for external and internal corrosion and may require replacement sooner.

Regulator Repair

Only personnel trained in the proper procedures, codes, standards and regulations of the LP-Gas industry shall install and service this equipment.

Regulators that have been disassembled for repair must be tested for proper operation before being returned to service. Only parts manufactured by MEC should be used to repair MEC regulators. Be sure to give the complete Part Number of the regulator when corresponding with the factory.

The part number, orifice size, and spring range are on a label attached to the spring barrel. The date of manufacture is stamped on the regulator. Always provide this information in any correspondence with your MEC Distributor regarding replacement parts or technical assistance. If construction changes are made in the field, be sure that the regulator marking is also changed to reflect the most recent construction.



TABLE 1: 1100 AND 1200 SERIES SPECIFICATIONS

PEGIII ATOR		CAPACITY	INIET	OUTLET	3/8-INCH FNPT	NOMINAL PELIFE VALVE	MAX OUTL	MAX OUTLET PRESSURE	OBIEICE	MAX	MAX	OUTLET	OUTLET	BEGIII ATOB
APPLICATION	PART NUMBER	PROPANE	CONNECTION	CONNECTION	STANDARD	START-TO-	INLET	MAX OUTLET	SIZE	INLET	INLET	STANDARD	SPRING	COLOR
		(1)			LOCATION	DISCHARGE	PRESSURE	PRESSURE		PRESSURE	PRESSURE	SETPOINT	RANGE	
	MEGR-1222-BAF	450,000	1/2-in FNPT (7)	1/2-in FNPT					0.14-in (3,6 mm)					
	MEGR-1222-CFF	000		2 /4 in ENDT					0.17-in					
00000 00000	MEGR-1222-DFF	0000,0000	3/4-in FNPT (7)	3/4-III FINE	1000		30 psig		(4,3 mm)	10 psig	75 psig	11-in w.c.	9.5 to 13- in w.c.	9
ageic pilopac	MEGR-1252-BAF	500,000	1/2-in FNPT (7)	1/2-in FNPT (6)	٥٨٠٥		(2,07 bar)		0.14-in (3,6 mm)	(0,69 bar)	(5,2 bar)	(27 mbar)	(24 to 32 mbar)	ם מינים
	MEGR-1252-CFF	650,000		(2) TOME -: 6) C		1 psi		2 psig	0.17-in					
	MEGR-1252-DFF	700,000	3/4-in FNPT (7)	3/4-III FINF I (6)		(0,07 par)		(U,14 bar)	(4,3 mm)					
	MEGR-1232-BBF (3)		1/4-in FNPT									First Stage:	.00043 +0413	
	MEGR-1232-HBF (3)	450,000	FPOL	1/2-in FNPT	First Stage (2): Down							≈10 psi	rirst stage: non-adjustable	
Integral Two-Stage	MEGR-1232T-HBF (4)		FPOL Tee		Second Stage: Over		250 psig (17.2 har)		0.17-in (4.3 mm)	250 psig (17.2 har)	250 psig (17.2 har)	(0,69 bar)	Second Stage:	Gray
00	MEGR-1232-HFF (3)(5)	625,000	FPOL	2 /4 in ENDT	Outlet		(1)			(1)	(1)	11-in w.c.	9.5 to 13-in w.c.	
	MEGR-1232T-HFF (4)	000,629	FPOL Tee	3/4-111 51451								(27 mbar)	(24 tO 32 IIIDAI)	
2 PSI	MEGR-1232E-BBH (3)	000 002	1/4-in FNPT	1/2-in ENBT	First Stage (2): Down	4 psi	50 psig	5 psig	0.17-in	250 psig	250 psig	2 psig	1.0 to 2.2 psi	White
Service	MEGR-1232E-HBH (3)	000,000	FPOL	7/7	Outlet	(0,28 bar)	(3,4 bar)	(0,34 bar)	(4,3 mm)	(17,2 bar)	(17,2 bar)	(0,14 bar)	(0,069 to 0,15 bar)	AA.
	MEGR-1122H-AAJ (3)(5)		1/4-in FNPT						0.15-in (3,8mm)				8 to 12 psi (0,55 to 0,83 bar)	
	MEGR-1222H-BGF (3)(5)	1,000,000	FPOL	1/2-in FNPT				•	0.14-in					
First Stage	MEGR-1222HT-BGF		FPOL Tee		Over Outlet	16 psi (1 10 bar)	Not A	Not Applicable	(3,6 mm)	250 psig	250 psig (17.2 har)	10 psi (0 69 har)	;	Red
	MEGR-1222H-BGJ (3)	1,700,000		3/4-in FNPT		(100 01(1)			1	(100 3(11)	(100 1/11)	(1000)	9 to 12 psi (0.62 to 0.83 bar)	
	MEGR-1252H-BGF (3)	1,400,000	FPOL	1/2-in FNPT (6)					0.17-III (4,3 mm)					
	MEGR-1252H-BGJ (3)	1,500,000		3/4-in FNPT (6)										
(1): Capacities Based on:	Based on:													

- Second Stage: 10 psig (0,69 bar) inlet pressure with 2-inches w.c. (5 mbar) droop.

- Integral Second Stage: 30 psig (2,07 bar) inlet pressure and 2-inches w.c. (5 mbar) droop.

- First Stage: 30 psig (2,07 bar) inlet pressure and 20% droop.

(2): Integral First Stage Vent size: 7/16-24 UN thread for 1/4-inch OD copper tube inverted flare fitting.
(3): "XA" option available; First Stage Vent (2) Down, Second Stage Vent opposite Gauge Taps
(4): "XA" option available; First Stage Vent (2) opposite Gauge Taps, Second Stage Vent opposite Gauge Taps
(5): "XB" option available; Vent over Gauge Taps
(6): Back mount outlet port
(7): Sentine!" Dielectric inlet port option available

NS
4TIO
CIFIC
SPE
ERIES
S 009
2: 1(
ABLE
۲

					I ADLL 4.	ABLE 2. 1000 SENIES SPECIFICATIONS	STECHTON	Sign						
		CAPACITY			3/4-INCH FNPT	NOMINAL	MAX OUTLI	MAX OUTLET PRESSURE		MAX	MAX	OUTLET	OUTLET	
REGULATOR	DADALIM FOAD	BTU/HR	INLET	OUTLET	SCREENED VENT	RELIEF VALVE	WITH DISC	WITH DISC REMOVED	ORIFICE	ALLOWABLE	EMERGENCY	PRESSURE	PRESSURE	REGULATOR
APPLICATION	PAKI NOINIBEK	PROPANE	CONNECTION	CONNECTION	STANDARD	START-TO-	INLET	MAX OUTLET	SIZE	INLET	INLET	STANDARD	SPRING	COLOR
		(T)			LOCATION	DISCHARGE	PRESSURE	PRESSURE		PRESSURE	PRESSURE	SELPOINT	KANGE	
	MEGR-1622-BCF	710,000	1/2-in FNPT (9)	1/2-in FNPT								_		
	MEGR-1622-CFF (6)	1 300 000	(-)	3/4-in FNPT										
Second	MEGR-1622-DFF (6)	1,300,000	3/4 is ENDT (0)		1000		50 psig			10 psig	15 psig	11-in w.c.	9 to 13-in w.c.	200
Stage	MEGR-1642-DFF	000'006	3/4-III FINF I (9)	3/4-in FNPT (7)	סאפו וווער		(3,4 bar)			(0,69 bar)	(1,03 bar)	(27 mbar)	(22 to 32 mbar)	פושב
	MEGR-1652-CFF	1,000	1/2-in FNPT (9)	3 /4 in ENDT (8)										
	MEGR-1652-DFF	т,000,000	3/4-in FNPT (9)	3/4-111 110 10)		1 psi		2 psig						
	MEGR-1632-BCF (3)		1/4-in FNPT			(0,07 bar)		(0,14 bar)				First Stage:		
	MEGR-1632-HCF (3)	700,000	FPOL	1/2-in FNPT	First Stage (2):							≈10 psi	First Stage:	
Integral	MEGR-1632T-HCF (4)		FPOL Tee		Down		250 psig			250 psig	250 psig	(0,69 bar)	non-adjustable	Š
Two-Stage	MEGR-1632-CFF (3)	950,000	1/4-in FNPT		Second Stage: Over		(17,2 bar)			(17,2 bar)	(17,2 bar)	Second Stage:	9 to 13-in w.c.	ģ
	MEGR-1632-JFF (3)(5)	000 000	FPOL	3/4-in FNPT	Outlet							11-in w.c.	(22 to 32 mbar)	
	MEGR-1632T-JFF (4)	900,000	FPOL Tee									(z/ mbar)		
	MEGR-1622E-BCH	1,100,000	1/2-in FNPT (9)	1/2-in FNPT			i.				L			
	MEGR-1622E-DCH	1,400,000	9 /4 is ENBT (9)	3/4-in FNPT	Over Inlet		3 4 har)		7/32-in	TO psig	LS psig (1 03 har)			
2 Psi	MEGR-1652E-DFH	1,300,000		3/4-in FNPT (8)			(()	<u>.</u>	(2,6 mm)	(-)	(-)	, ion	10 +0 +0	
(0,14 bar)	MEGR-1632E-BCH (3)	850 000	1//-ip ENDT	1/2-in FNPT	First Stage (2):	4 psi (0.28 bar)		5 psig (0.34 bar)				2 psig (0.14 bar)	1.0 to 2.2 psi (0.069 to 0.15 bar)	White
Service	MEGR-1632E-CFH (3)	000,000	T/ +- / T	3/4-in FNPT	Down	(100 04(0)	250 psig	(100 10 (0)		250 psig	250 psig	((100 00000)	
	MEGR-1632E-HCH (3)	900,000	1001	1/2-in FNPT	Second Stage: Over		(17,2 bar)			(17,2 bar)	(17,2 bar)			
	MEGR-1632E-JFH (3)	850,000	-	3/4-in FNPT	Outlet									
	MEGR-1622H-BGJ	2,200,000	1/2-in FNPT	1/2-in FNPT										
	MEGR-1622H-DGJ	2,500,000	3/4-in FNPT	3/4-in FNPT										
	MEGR-1622H-HGJ	000 002 6	FPOL	1/2 is ENDT								10 psi	8 to 12 psi	
	MEGR-1622HT-HGJ	2,300,000	FPOL Tee	T/ Z-111 LINE 1		0						(0,69 bar)	(0,55 to 0,83 bar)	
First Stage	MEGR-1622H-JGJ	3 750 000	FPOL	3/4 is ENDT	Over Outlet	18 psi (1.24 har)	Not Ap	Not Applicable		250 psig (17.2 har)	250 psig (17.2 har)			Red
	MEGR-1622HT-JGJ	2,730,000	FPOL Tee	3/ 		(100 - 1(-)				(1) 1 (1)	(100 = (1-1)			
	MEGR-1622H-BGK	2,100,000	1/2-in FNPT	1/2 is ENDT									7	
	MEGR-1622H-HGK	2,200,000	IDdi	T/ Z-111 LINE 1								5 psi (0.34 bar)	4-6 psi (0.34 bar)	
	MEGR-1622H-JGK	2,650,000	-	3/4-in FNPT								,	(

(1): Capacities Based on:

Second Stage: 10 psig (0,69 bar) inlet pressure with 2-inches w.c. (5 mbar) droop. Integral Second Stage: 30 psig (2,07 bar) inlet pressure and 2-inches w.c. (5 mbar) droop. First Stage: 30 psig (2,07 bar) inlet pressure and 20% droop.

^{(2):} Integral First Stage Vent size: 7/16-24 UN thread for 1/4-inch OD copper tube inverted flare fitting. (3): "XA" option available; First Stage Vent (2) Down, Second Stage Vent opposite Gauge Taps

^{(4): &}quot;XA" option available; First Stage Vent (2) opposite Gauge Taps, Second Stage Vent opposite Gauge Taps

^{(5): &}quot;XB" option available; Vent over Gauge Taps

^{(6): &}quot;XO" option available, Vent over outlet

^{(7):} Side discharge outlet port

^{(8):} Back mount outlet port

^{(9):} Sentinel™ Dielectric inlet port option available

DOMESTIC - FIRST/SECOND STAGE

REFERENCE GUIDE

В	LOAD STU/HR.	DISTANCE Maximum distance from 1st Stage Regulator to 2nd Stage Regulator	PIPE SIZE Between 1st and 2nd Stage Regulator	MEC REGULATOR	MEC	PIGT	AILS	ı	ME DIELEC UNIO	TRIC
	400,000	80 Feet	1/2" CTS iron pipe or 1/2" OD copper tubing @ 10 PSI	1ST STAGE Compact MEGR-1122H-AAJ 1/4" x 1/2" MEGR-1222H-BGF F. POL x 1/2" 2ND STAGE Compact MEGR-1222-BAF 1/2" x 1/2" MEGR-1222-GFF 1/2" x 3/4" Backmounts MEGR-1252-BAF 1/2" x 1/2" MEGR-1252-BAF 1/2" x 3/4"	1/4" X POL 3/8" tube OD 1/4" tube OD 1/4" tube OD POL X POL 3/8" tube OD 1/4" tube OD 3/8" tube OD	Length 12" 6" Length 12" 6" Length 12" 6"	Part No. ME1689-12 ME1669-12 ME1669-06 Part No. ME1680-12 ME1664-12 ME1664-06	MNPT X 1/2" 1/2" 1/2"	* M. FLARE 3/8" 1/2" 5/8"	Part. No. ME690-4-6 ME690-4-8 ME690-4-10
		40 Feet	1/2" CTS iron pipe or 1/2" OD copper tubing @ 10 PSI	1ST STAGE Compact MEGR-1122H-AAJ 1/4" x 1/2" MEGR-1222H-BGF F. POL x 1/2" MEGR-1222H-BGJ 1/2" x 3/4"	1/4" X POL 3/8" tube OD	Length	Part No. ME1689-12	1/2"	M. FLARE 3/8"	Part No. ME690-4-6
	900,009	100 Feet	5/8" OD copper tubing @ 10 PSI	2ND STAGE Compact MEGR-1222-BAF 1/2" x 1/2" MEGR-1222-CFF 1/2" x 3/4"	1/4" tube OD 1/4" tube OD	6"	ME1669-06	1/2"	5/8"	ME690-4-8 ME690-4-10
	9	1,000 Feet	3/4" IPS iron pipe @ 10 PSI	MEGR-1222-DFF 3/4" x 3/4" Backmounts MEGR-1252-BAF 1/2" x 1/2" MEGR-1252-CFF 1/2" x 3/4" MEGR-1252-DFF 3/4" x 3/4"	3/8" tube OD 1/4" tube OD 3/8" tube OD	12" 12" 6"	Part No. ME1680-12 ME1664-12 ME1680-06	3/4" 3/4" 3/4"	3/8" 1/2" 5/8"	Part No. ME690-6-6 ME690-6-8 ME690-6-10
		20 Feet	1/2" OD copper tubing @ 10 PSI	1ST STAGE Compact MEGR-1122H-AAJ 1/4" x 1/2" MEGR-1222H-BGF F. POL x 1/2"	1/4" X POL 3/8" tube OD 1/4" tube OD	Length 12" 12"	Part No. ME1689-12 ME1669-12	MNPT X 1/2" 1/2"	3/8" 1/2"	Part No. ME690-4-6 ME690-4-8
	800,000	70 Feet	5/8" OD copper tubing @ 10 PSI	MEGR-1222H-BGJ 1/2" x 3/4" 2ND STAGE Full Size - Straight Outlet MEGR-1622-CFF 1/2" x 3/4"	1/4" tube OD POL X POL	6"	ME1669-06 Part No.	1/2"	5/8" M. FLARE	ME690-4-10
	ω -	600 Feet	3/4" IPS iron pipe @ 10 PSI	MEGR-1622-DFF 3/4" x 3/4" Backmounts MEGR-1652-CFF 1/2" x 3/4" MEGR-1652-DFF 3/4" x 3/4"	3/8" tube OD 1/4" tube OD 3/8" tube OD	12" 12" 6"	ME1680-12 ME1664-12 ME1680-06	3/4" 3/4" 3/4"	3/8" 1/2" 5/8"	ME690-6-6 ME690-6-8 ME690-6-10
	000	10 Feet	1/2" CTS iron pipe or copper tubing @ 10 PSI 5/8" OD	1ST STAGE Full Size MEGR-1222H-BGJ 1/2" x 3/4" MEGR-1622H-HGJ F. POL x 1/2"	-		-	•		
	1,000,000	50 Feet	copper tubing @ 10 PSI 3/4" IPS	MEGR-1622H-JGJ F. POL x 3/4" 2ND STAGE Full Size - Straight Outlet MEGR-1622-DFF 3/4" x 3/4"	1/4" X POL 3/8" tube OD	12"	Part No. ME1680-12	3/4"	M. FLARE	ME690-6-6
	-	400 Feet	iron pipe @ 10 PSI 5/8" copper	Backmounts MEGR-1652-DFF 3/4" x 3/4" 1ST STAGE	1/4" tube OD 3/8" tube OD	6"	ME1664-12 ME1680-06	3/4"	1/2" 5/8"	ME690-6-8 ME690-6-10
	2,000,000	10 Feet	tubing @ 10 PSI	Full Size MEGR-1622H-JGJ F. POL x 3/4" 2ND STAGE	POL X POL	Length	Part No.		M. FLARE	Part No.
	2,0	100 Feet	3/4" IPS iron pipe @ 10 PSI	MEGR-1HSRL-BFC 3/4"x 3/4" Straight Outlet	3/8" tube OD 1/4" tube OD 3/8" tube OD	12" 12" 6"	ME1680-12 ME1664-12 ME1680-06	3/4" 3/4" 3/4"	3/8" 1/2" 5/8"	ME690-6-8 ME690-6-10
	2,500,000	80 Feet	3/4" IPS iron pipe @ 10 PSI	1ST STAGE MEGR-1627/7710 1" X 1"		N.	2ND STAG //IEGR-CS1200I 1-1/4" X 1-1,	R6EC6		
	2,500	225 Feet	1" iron pipe @ 10 PSI		<i>k</i> =	4	6			
	MEGR-1122 MAX BTU/H: 1,00		700.000 ME	GR-1622H U/H: 2,750,000 MEGR-1222 MAX BTU/H 800,000	MEGR-1252 MAX BTU/H 700,	000	MEGR-1622 MAX BTU/H: 1,300,0		MEGR-1 MAX BTU/H: 1	

DOMESTIC - FIRST STAGE

COMPACT MODELS

These first stage regulators are used to reduce LP gas tank pressures for a second stage regulator (normally 10 PSIG). All MEC first stage regulators are red indicating high outlet pressure. Compact First stage regulator vents have 3/8" FNPT tapped ports and E-Z Grip screens located over the outlet. The MEGR-1222H series offers optimal relief performance that well exceeds UL test requirements providing double failure overpressure protection when used with MEC MEGR-1622, MEGR-1642 & MEGR-1652 Series Second Stage regulators. All MEC *Excela-Flo*™ domestic regulators feature a 25 year recommended replacement life and our exclusive 3 part tear away leak check adhesive sticker.



MEGR-1122H-AAJ

MEGR-1122H Series: Offers a compact first stage regulator design perfect for tight applications such as underground tank domes. They feature an adjustment range from 9-12 PSIG (factory set @ 10 PSIG), stainless steel internal components, fluorocarbon (FKM) seat discs, molded lip fabric reinforced diaphragms and large aluminum precision machined orifice to minimize freeze ups while providing superior downstream regulation and maximum corrosion resistance against weather or contaminated gas.

MEGR-1222H Series: Offers a compact first stage regulator design perfect for tight applications such as underground tank domes. They feature an adjustment range from 9-12 PSIG (factory set @ 10 PSIG), stainless steel internal components, fluorocarbon (FKM) seat discs, molded lip fabric reinforced diaphragms and large aluminum precision machined orifice to minimize freeze ups while providing superior downstream regulation and maximum corrosion resistance against weather or contaminated gas.

Tested in the

U.S.A

SPECIFICATIONS

Type: First Stage

Max. Inlet Pressure: 250 PSIG Exterior Finish: Red Powder Coat Interior Finish: Red Powder Coat

Orifice Size: 0.15"

Diaphragm: Fabric Reinforced NBR Molded Lip O-Ring

Bonnet/Body Seal

Relief Type: Internal Relief - Spring Loaded Bonnet / Body Material: Die Cast Aluminum

Seat Material: Fluorocarbon (FKM)

Listings: CUL 144

Mounting Holes: Standard 3-1/2" Center

Pressure Taps: #54 Orifice 1/8" FNPT Plugged (2)
Relief Travel Stop: Molded in Adjustment Cap - Grey









MEGR-1222H-BGJ

Part No.	Capacity in BTU/H LPG ⁽¹⁾	Inlet	Outlet	Vent Port	Outlet Adj. Range (PSI)	Outlet Set Point (PSI)
MEGR-1122H-AAJ	1,000,000	1/4" FNPT	1/2" FNPT	3/8" FNPT	8-12	10
MEGR-1122H-AAJXA ⁽²⁾	1,000,000	1/4" FNPT	1/2" FNPT	3/8" FNPT	8-12	10
MEGR-1222H-BGF	1,000,000	F. POL	1/2" FNPT	3/8" FNPT	9-12	10
MEGR-1222H-BGFXA ⁽²⁾	1,000,000	F. POL	1/2" FNPT	3/8" FNPT	9-12	10
MEGR-1222H-BGFXB ⁽³⁾	1,000,000	F. POL	1/2" FNPT	3/8" FNPT	9-12	10
MEGR-1222H-BGJ	1,700,000	F. POL	3/4" FNPT	3/8" FNPT	9-12	10

⁽¹⁾ Based on 30 PSIG Inlet pressure and 20% droop



⁽²⁾ Indicates regulator vent opposite pressure tap ports

⁽³⁾ Indicates regulator vent over pressure taps

DOMESTIC - FIRST STAGE

COMPACT BACK MOUNT

These first stage regulators are used to reduce LP gas tank pressures for a second stage regulator (normally 10 PSIG). All MEC first stage regulators are red indicating high outlet pressure. Compact First stage regulator vents have 3/8" FNPT tapped ports and E-Z Grip screens located over the outlet. The MEGR-1222H series offers optimal relief performance that well exceeds UL test requirements providing double failure overpressure protection when used with MEC MEGR-1622, MEGR-1642 & MEGR-1652 Series Second Stage regulators. All MEC *Excela-Flo*™ domestic regulators feature a 25 year recommended replacement life and our exclusive 3 part tear away leak check adhesive sticker.



MEGR-1252H-BGFXA w/ flexible riser



LEFT IMAGE: MEGR-1252H-BGFXA w/ ME690 Dielectric Union

SPECIFICATIONS

Type: First Stage

Max. Inlet Pressure: 250 PSIG Exterior Finish: Red Powder Coat Interior Finish: Red Powder Coat

Orifice Size: 0.17

Diaphragm: Fabric Reinforced NBR Molded Lip O-Ring Bonnet/Body Seal

Relief Type: Internal Relief - Spring Loaded Bonnet / Body Material: Die Cast Aluminum

Seat Material: Fluorocarbon (FKM)

Listings: Chus/ UL 144

Mounting Holes: Standard 3-1/2" Center

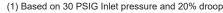
Pressure Taps: #54 Orifice, 1/8" FNPT, Plugged (2) **Relief Travel Stop:** Molded in Adjustment Cap - Grey



Anti-freeze Heat Transfer Fins
PATENT PENDING

The MEGR-1252H Series offers a compact first stage regulator design perfect for tight applications such as underground tank domes. They feature an adjustment range from 9-12 PSIG (factory set @ 10 PSIG), stainless steel internal components, fluorocarbon (FKM) seat discs, molded lip fabric reinforced diaphragms and large aluminum precision machined orifice to minimize freeze ups while providing superior downstream regulation and maximum corrosion resistance against weather or contaminated gas. With the outlet located 90 degrees from the inlet this configuration is perfectly oriented to exit the protective shroud of both above and below ground tanks without additional elbow fittings or connections. The "XA" model locates the pressure tap ports opposite the vent so that the regulator can be mounted horizontally for easy access and proper downward positioning of the vent opening.

Part No.	Capacity in BTU/H LPG ⁽¹⁾	Inlet	Outlet	Outlet Adj. Range (PSI)	Outlet Set Point (PSI)
MEGR-1252H-BGF	1,400,000	F. POL	1/2" FNPT	9-12	10
MEGR-1252H-BGFXA ⁽²⁾	1,400,000	F. POL	1/2" FNPT	9-12	10
MEGR-1252H-BGJ	1,500,000	F. POL	3/4" FNPT	9-12	10
MEGR-1252H-BGJXA ⁽²⁾	1,500,000	F. POL	3/4" FNPT	9-12	10



⁽²⁾ Indicates vent orientation opposite pressure taps



FULL SIZE MODELS

These first stage regulators are used to reduce LP gas tank pressures for a second stage regulator (normally 10 PSIG). All MEC first stage regulators are red indicating high outlet pressure. First stage full size regulator vents have 3/4″ FNPT tapped ports and E-Z Grip screens located over the outlet. Both the MEGR-1122H and the MEGR-1622H series offer optimal relief performance that exceeds UL test requirements providing double failure overpressure protection when used with MEC MEGR-1622 & MEGR-1652 series second stage regulators. All MEC *Excela-Flo™* domestic regulators feature a 25 year recommended replacement life and the MEC exclusive tear away leak check adhesive sticker.

MEGR-1622H Series: Offers all of the same features as the compact MEGR-1122H Series in a full size version. Our full size MEGR-1622H Series has a large fabric reinforced diaphragm for superior downstream regulation, heavy duty wrench flats, and a large 3/4" FNPT tapped drip lip vent to help prevent relief vent blockage.

PATENT PENDING

SPECIFICATIONS

Type: First Stage

Max. Inlet Pressure: 250 PSIG Exterior Finish: Red Powder Coat Interior Finish: Red Powder Coat

Orifice Size: 0.219"

Diaphragm: Fabric Reinforced NBR Molded Lip O-Ring

Bonnet/Body Seal

Relief Type: Internal Relief - Spring Loaded
Bonnet / Body Material: Die Cast Aluminum

Seat Material: Fluorocarbon (FKM)

Listings: շար / UL 144

Mounting Holes: Standard 3-1/2" Center

Pressure Taps: #54 Orifice, 1/8" FNPT, Plugged (2)
Relief Travel Stop: Molded in Adjustment Cap - Black



PATENT PENDING





Part No.	Capacity in BTU/H LPG ⁽¹⁾	Inlet	Outlet	Vent Port	Outlet Adj. Range (PSI)	Outlet Set Point (PSI)
MEGR-1622H-BGJ	2,200,000	1/2" FNPT	1/2" FNPT	3/4" FNPT	8-12	10
MEGR-1622H-DGJ	2,500,000	3/4" FNPT	3/4" FNPT	3/4" FNPT	8-12	10
MEGR-1622H-HGJ	2,300,000	F. POL	1/2" FNPT	3/4" FNPT	8-12	10
MEGR-1622H-JGJ	2,750,000	F. POL	3/4" FNPT	3/4" FNPT	8-12	10

(1) Based on 30 PSIG Inlet pressure and 20% droop



DOMESTIC - FIRST STAGE

5 PSI OUTLET PRESSURE

These first stage regulators are used to reduce LP gas tank pressures for a second stage regulator (5 PSIG). All MEC first stage regulators are red indicating high outlet pressure. First stage regulator vents have 3/4" FNPT tapped ports and E-Z Grip screens located over the outlet. The MEGR-1622H series offer optimal relief performance that well exceeds UL test requirements providing double failure overpressure protection when used with MEC MEGR-1622, MEGR-1642 & MEGR-1652 Series Second Stage regulators. All MEC *Excela-Flo*™ domestic regulators feature a 25 year recommended replacement life and our exclusive tear away leak check adhesive sticker.



Part No.	Туре	Capacity in BTU/H LPG ⁽¹⁾	Inlet	Outlet	Outlet Adj. Range (PSI)	Outlet Set Point (PSI)
MEGR-1622H-BGK	Full Size	2,100,000	1/2" FNPT	1/2" FNPT	4-6	5
MEGR-1622H-HGK	Full Size	2,200,000	F. POL	1/2" FNPT	4-6	5
MEGR-1622H-JGK	Full Size	2,650,000	F. POL	3/4" FNPT	4-6	5
(4) 5 4 66 5616		1.000/				



FEMALE POLTEE INLET

These first stage F. POL tee inlet regulators are used to reduce LP gas tank pressures for a second stage regulator (normally 10 PSIG) in a multiple tank manifold installation without adapters or tees. All MEC first stage regulators are red indicating high outlet pressure. Compact First stage regulator vents have 3/8" FNPT tapped ports and E-Z Grip screens located over the outlet. The MEGR-1222HT series offers optimal relief performance that well exceeds UL test requirements providing double failure overpressure protection when used with MEC MEGR-1622, MEGR-1642 & MEGR-1652 Series Second Stage regulators. All MEC *Excela-Flo*™ domestic regulators feature a 25 year recommended replacement life and our exclusive tear away leak check adhesive sticker.

PATENT PENDING



MEGR-1222HT
Compact Tee Inlet Series

SPECIFICATIONS

Type: First Stage

Max. Inlet Pressure: 250 PSIG
Exterior Finish: Red Powder Coat
Interior Finish: Red Powder Coat

Orifice Size: 0.15" (Compact) & 0.219" Full

Diaphragm: Fabric Reinforced NBR Molded Lip O-Ring Bonnet/Body Seal

Relief Type: Internal Relief - Spring Loaded
Bonnet / Body Material: Die Cast Aluminum

Seat Material: Fluorocarbon (FKM)

Listings: c UL 144

Mounting Holes: Standard 3-1/2" Center

Pressure Taps: #54 Orifice 1/8" FNPT Plugged (2) Relief Travel Stop: Molded in Adjustment Cap -

Gray (Compact), Black (Full Size)

Part No.	Туре	Capacity in BTU/H LPG ⁽¹⁾	Inlet	Outlet	Outlet Adj. Range (PSI)	Outlet Set Point (PSI)
MEGR-1222HT-BGF	Compact	1,000,000	F. POL/Tee	1/2" FNPT	8-12	10
MEGR-1622HT-HGJ	Full	2,300,000	F. POL/Tee	1/2" FNPT	8-12	10
MEGR-1622HT-JGJ	Full	2,750,000	F. POL/Tee	3/4" FNPT	8-12	10

(1) Based on 30 PSIG Inlet pressure and 20% droop



⁽¹⁾ Based on 30 PSIG inlet pressure and 20% droop.

DOMESTIC - SECOND STAGE

SENTINEL™ DIELECTRIC INLET REFERENCE GUIDE

LOAD BTU/HR.	DISTANCE Maximum distance from 1st stage regulator to 2nd stage regulator	PIPE SIZE Between 1st and 2nd Stage Regulator	MEC REGULATOR	MEC PIGTAILS
400,000	80 Feet	1/2" CTS iron pipe or 1/2" OD copper tubing @ 10 PSI	1ST STAGE Compact MEGR-1122H-AAJ 1/4" x 1/2" MEGR-122H-BGF F. POL x 1/2" 2ND STAGE Compact MEGR-1222D-BAF 1/2" x 1/2" MEGR-1222D-CFF 1/2" x 3/4" Backmounts MEGR-1252D-BAF 1/2" x 1/2" MEGR-1252D-CFF 1/2" x 3/4"	1/4" X POL Length Part No. 3/8" tube OD 12" ME1689-12 1/4" tube OD 12" ME1669-12 1/4" tube OD 6" ME1669-06 POL X POL Length Part No. 3/8" tube OD 12" ME1680-12 1/4" tube OD 12" ME1680-12 1/4" tube OD 6" ME1680-06
00	40 Feet	1/2" CTS iron pipe or 1/2" OD copper tubing @ 10 PSI	1ST STAGE Compact MEGR-1122H-AAJ 1/4" x 1/2" MEGR-1222H-BGF F. POL x 1/2" MEGR-1222H-BGJ F. POL x 3/4"	1/4" X POL Length Part No. 3/8" tube OD 12" ME1689-12 1/4" tube OD 12" ME1669-12 1/4" tube OD 6" ME1669-06
900,009	100 Feet	5/8" OD copper tubing @ 10 PSI	2ND STAGE Compact MEGR-1222D-BAF 1/2" x 1/2" MEGR-1222D-CFF 1/2" x 3/4"	POL X POL Length Part No.
	1,000 Feet	3/4" IPS iron pipe @ 10 PSI	MEGR-1222D-DFF 3/4" x 3/4" Backmounts MEGR-1252D-BAF 1/2" x 1/2" MEGR-1252D-CFF 1/2" x 3/4" MEGR-1252D-DFF 3/4" x 3/4"	3/8" tube OD 12" ME1680-12 1/4" tube OD 12" ME1664-12 3/8" tube OD 6" ME1680-06
	20 Feet	1/2" OD copper tubing @ 10 PSI	1ST STAGE Compact MEGR-1122H-AAJ 1/4" x 1/2" MEGR-1222H-BGF F. POL x 1/2" MEGR-1222H-BGJ F. POL x 3/4"	1/4" X POL Length Part No. 3/8" tube OD 12" ME1689-12 1/4" tube OD 12" ME1669-12
800,000	70 Feet	5/8" OD copper tubing @ 10 PSI	2ND STAGE Full Size - Straight Outlet	1/4" tube OD 6" ME1669-06
	600 Feet	3/4" IPS iron pipe @ 10 PSI	MEGR-1622D-CFF 1/2" x 3/4" MEGR-1622D-DFF 3/4" x 3/4" Backmounts MEGR-1652D-CFF 1/2" x 3/4" MEGR-1652D-DFF 3/4" x 3/4"	POL X POL Length Part No. 3/8" tube OD 12" ME1680-12 1/4" tube OD 12" ME1664-12 3/8" tube OD 6" ME1680-06
00	10 Feet	1/2" CTS iron pipe or copper tubing @ 10 PSI	1ST STAGE Compact MEGR-1222H-BGJ F. POL x 3/4" Full Size MEGR-1622H-HGJ F. POL x 1/2" MEGR-1622H-JGJ F. POL x 3/4"	
1,000,000	50 Feet	5/8" OD copper tubing @ 10 PSI	2ND STAGE Full Size - Straight Outlet	POL X POL Length Part No. 3/8" tube OD 12" ME1680-12 1/4" tube OD 12" ME1664-12 3/8" tube OD 6" ME1680-06
	400 Feet	3/4" IPS iron pipe @ 10 PSI	MEGR-1622D-DFF 3/4" x 3/4" Backmounts MEGR-1652D-DFF 3/4" x 3/4"	
MEGR-1122 MAX BTU/H: 1,00				R-1642D U/H: 900,000 MEGR-1652D MAX BTU/H: 1,000,000

DOMESTIC - SECOND STAGE

SENTINEL™ DIELECTRIC INLET

PATENT PENDING

MEGR-1222D/MEGR-1622D Compact/Full Size Series

PATENT PENDING



MEGR-1252D Compact Back Mount

PATENT PENDING



MEGR-1642D **Full Size Series**

PATENT PENDING



MEGR-1652D **Back Mount Series**



Tested in the

USA

SENTINEL™ Series Second Stage Dielectric Regulators are used to reduce outlet pressures from first stage regulators (normally 10 PSI) to 11" WC in domestic installations. All MEC SENTINELTM Series second stage regulators are green with yellow inlet connections indicating low outlet pressure and dielectric separation. Second stage regulator vents have FNPT drip lip tapped ports and our exclusive E-Z grip screens located over the inlet. All MEC SENTINELTM Series second stage domestic regulators feature an all stainless steel inlet filter screen to reduce debris from passing through the regulator. Both the MEGR-1622D and the MEGR-1652D Series regulators offer optimal relief performance that well exceeds UL test requirements providing double failure overpressure protection (no more than 2 PSI downstream pressure) when used with MEGR-1122H, MEGR-1222H and MEGR-1622H Series First Stage regulators. All MEC Excela-Flo™ domestic regulators feature a 25 year recommended replacement life and our exclusive tear away leak check adhesive sticker.

SENTINEL™ Series Second Stage Dielectric Regulators feature an integral dielectric inlet connection designed to isolate upstream metallic piping from electrical current prior to piping entering a building in complaince with NFPA 58 - 2020 section 6.11.3.17. Since the FNPT inlet serves as the dielectric separation media, any standard MNPT threaded connector or valve can be installed without a separate dielectric union. Both compact and full size models feature the same basic footprint measurement from inlet to outlet, as all standard Excela-Flo™ second stage regulators, making it ideal for regulator change-outs.

MEGR-1622D & MEGR-1652D Series feature inlet and outlets that are inline, while the MEGR-1252D and MEGR-1652D offer a convenient rear back mount discharge outlet. The MEGR-1642D Series offers a side discharge located 90 degrees from the inlet making it ideal for installations with horizontal piping including those with vapor metering systems.

SPECIFICATIONS

Type: Second Stage

Max. Inlet Pressure: 10 PSIG

Exterior Finish: Green Powder Coat Body and Yellow Powder Coat Inlet

Interior Finish: Green Powder Coat

Orifice Size: Compact - .14" (BAF), 0.17" (CFF & DFF) / Full - 0.219" Diaphragm: Fabric Reinforced (NBR) Molded Lip O-Ring Bonnet/Body Seal

Relief Type: Internal Relief - Spring Loaded Bonnet / Body Material: Die Cast Aluminum

Seat Material: Fluorocarbon (FKM)

Listings: $_{\rm C}$ (UL) $_{\rm US}$ / UL 144 **Mounting Holes**: Standard 3-1/2" Center

Pressure Taps: #54 Orifice 1/8" FNPT Plugged (2)

Relief Travel Stop: Molded In Adjustment Cap - Black (Full Size), Gray (Compact)

Part No.	Туре	Capacity in BTU/H LPG ⁽¹⁾	Inlet	Outlet	Outlet Adj. Range ("WC)	Outlet Set Point ("WC)
MEGR-1222D-BAF	Compact	500,000	1/2" FNPT	1/2" FNPT	9.5-13	11
MEGR-1222D-CFF	Compact	800,000	1/2" FNPT	3/4" FNPT	9.5-13	11
MEGR-1222D-DFF	Compact	800,000	3/4" FNPT	3/4" FNPT	9.5-13	11
MEGR-1252D-BAF ⁽²⁾	Compact Back Mount	450,000	1/2" FNPT	1/2" FNPT	9.5-13	11
MEGR-1252D-CFF ⁽²⁾	Compact Back Mount	650,000	1/2" FNPT	3/4" FNPT	9.5-13	11
MEGR-1252D-DFF (2)	Compact Back Mount	700,000	3/4" FNPT	3/4" FNPT	9.5-13	11
MEGR-1622D-BCF	Full Size	710,000	1/2" FNPT	1/2" FNPT	9-13	11
MEGR-1622D-CFF	Full Size	1,300,000	1/2" FNPT	3/4" FNPT	9-13	11
MEGR-1622D-DFF	Full Size	1,300,000	3/4" FNPT	3/4" FNPT	9-13	11
MEGR-1642D-DFF (3)	Full Size	900,000	3/4" FNPT	3/4" FNPT	9-13	11
MEGR-1652D-CFF (2)	Full Size Back Mount	1,000,000	1/2" FNPT	3/4" FNPT	9-13	11
MEGR-1652D-DFF (2)	Full Size Back Mount	1,000,000	3/4" FNPT	3/4" FNPT	9-13	11

(1) Based on 10 PSIG inlet pressure and 20% droop (2) Indicates back mount configuration

(3) Indicates side discharge configuration

COMPACT MODELS

These compact second stage regulators are used to reduce outlet pressures from first stage regulators (normally 10 PSI) to 11" WC in domestic installations. All MEC second stage regulators are green indicating low outlet pressure. Compact second stage regulator vents have 3/8" FNPT tapped ports and our exclusive E-Z grip screens located over the inlet. All MEC second stage domestic regulators feature a stainless steel inlet filter screen to reduce debris from passing through the regulator. All MEC $^{\rm M}$ domestic regulators feature a 25 year recommended replacement life and our exclusive 3-part tear away leak check adhesive sticker.



MEGR-1222 & MEGR-1252 Series: Offers a compact second stage regulator design perfect for lower to intermediate BTU applications. They feature an adjustable range from 9.5-13" WC (factory set @ 11" WC), stainless steel internal components, fluorocarbon (FKM) seat discs, molded lip fabric reinforced diaphragms and large aluminum precision machined orifices providing superior downstream regulation and maximum corrosion resistance against weather or contaminated gas. The MEGR-1222 Series have both the inlet and outlet in line where the MEGR-1252 series have a rear discharge back mount outlet for convenient wall mount applications.

Anti-freeze Heat Transfer Fins

SPECIFICATIONS

Type: Second Stage

Max. Inlet Pressure: 10 PSIG
Exterior Finish: Green Powder Coat
Interior Finish: Green Powder Coat

Orifice Size: 0.14" (BAF), 0.17" (CFF & DFF)

Diaphragm: Fabric Reinforced (NBR) Molded Lip O-Ring

Bonnet Body Seal

Relief Type: Internal Relief - Spring Loaded Bonnet / Body Material: Die Cast Aluminum

Seat Material: Fluorocarbon (FKM)

Mounting Holes: Standard 3-1/2" Center

Pressure Taps: #54 Orifice 1/8" FNPT Plugged (2)
Relief Travel Stop: Molded In Adjustment Cap - Gray





PATENT PENDING



MEGR-1252 Back Mount



Part No.	Туре	Capacity in BTU/H LPG ⁽¹⁾	Inlet	Outlet	Outlet Adj. Range ("WC)	Outlet Set Point ("WC)
MEGR-1222-BAF	Top Mount	500,000	1/2" FNPT	1/2" FNPT	9.5-13	11
MEGR-1222-CFF	Top Mount	800,000	1/2" FNPT	3/4" FNPT	9.5-13	11
MEGR-1222-DFF	Top Mount	800,000	3/4" FNPT	3/4" FNPT	9.5-13	11
MEGR-1252-BAF ⁽²⁾	Back Mount	450,000	1/2" FNPT	1/2" FNPT	9.5-13	11
MEGR-1252-CFF ⁽²⁾	Back Mount	650,000	1/2" FNPT	3/4" FNPT	9.5-13	11
MEGR-1252-DFF ⁽²⁾	Back Mount	700,000	3/4" FNPT	3/4" FNPT	9.5-13	11

- (1) Based on 10 PSIG inlet pressure and 20% droop
- (2) Indicates back mount configuration
- (3) Indicates vent over outlet



DOMESTIC - SECOND STAGE

FULL SIZE MODELS

These second stage regulators are used to reduce outlet pressures from first stage regulators (normally 10 PSI) to 11" WC in domestic installations. All MEC second stage regulators are green indicating low outlet pressure. Second stage full size regulator vents have 3/4"FNPT tapped ports and our exclusive E-Z grip screens located over the inlet. All MEC second stage domestic regulators feature a stainless steel inlet filter screen to reduce debris from passing through the regulator. Both the MEGR-1622 and the MEGR-1652 Series offer optimal relief performance that exceeds UL test requirements providing double failure overpressure protection (no more than 2 PSI downstream pressure) when used with MEGR-1122H and MEGR-1622H Series First Stage regulators. All MEC *Excela-Flo*™ domestic regulators feature a 25 year recommended replacement life and our exclusive tear away leak check adhesive sticker.

MEGR-1622 & MEGR-1652 Series:

Offers all of the same features as the compact MEGR-1122 Series but in a full size, high capacity version. Our full size second stage regulators have a large fabric reinforced diaphragm for superior downstream regulation, heavy duty wrench flats, and a large 3/4" FNPT tapped drip lip vent to help prevent relief valve blockage. The MEGR-1622 Series have both the inlet and outlet in line where the MEGR-1652 series have a rear discharge back mount outlet for convenient wall mount applications.



SPECIFICATIONS

Type: Second Stage

Max. Inlet Pressure: 10 PSIG Exterior Finish: Green Powder Coat Interior Finish: Green Powder Coat

Orifice Size: 0.219"

Diaphragm: Fabric Reinforced (NBR) Molded Lip O-Ring

Bonnet Body Seal

Relief Type: Internal Relief - Spring Loaded Bonnet / Body Material: Die Cast Aluminum

Seat Material: Fluorocarbon (FKM)

Listings: CULUS / UL 144

Mounting Holes: Standard 3-1/2" Center

Pressure Taps: #54 Orifice 1/8" FNPT Plugged (2)
Relief Travel Stop: Molded In Adjustment Cap - Black

PATENT PENDING



MEGR-1652 Back Mount Series

Part No.	Туре	Capacity in BTU/H LPG ⁽¹⁾	Inlet	Outlet	Outlet Adj. Range ("WC)	Outlet Set Point ("WC)
MEGR-1622-BCF	Top Mount	710,000	1/2" FNPT	1/2" FNPT	9-13	11
MEGR-1622-CFF	Top Mount	1,300,000	1/2" FNPT	3/4" FNPT	9-13	11
MEGR-1622-DFF	Top Mount	1,300,000	3/4" FNPT	3/4" FNPT	9-13	11
MEGR-1622-DFFXO (3)	Top Mount	1,300,000	3/4" FNPT	3/4" FNPT	9-13	11
MEGR-1652-CFF (2)	Back Mount	1,000,000	1/2" FNPT	3/4" FNPT	9-13	11
MEGR-1652-DFF (2)	Back Mount	1,000,000	3/4" FNPT	3/4" FNPT	9-13	11

- (1) Based on 10 PSIG inlet pressure and 20% droop
- (2) Indicates back mount configuration
- (3) Indicates vent over outlet



FULL SIZE 12-24" WC

MEGR-1622-DFG & MEGR-1652-DFG Series:

These second stage regulators are used to reduce outlet pressures from first stage regulators (normally 10 PSI) to a range of 12-24" WC in domestic installations. The elevated outlet pressure range allows the use of these regulators models in applications where something above 11" WC (normal outlet pressure) but below 2 PSI (2 PSI system pressure) is desired. Some appliances, burners, generators and similar high demand applications operate ideally at pressures above typical domestic regulator (nominal 11" WC) outlet pressures.

All MEC second stage regulators are green indicating low outlet pressure. Second stage full size regulator vents have 3/4"FNPT tapped ports and our exclusive E-Z grip screens located over the inlet. All MEC second stage domestic regulators feature an internal stainless steel inlet filter screen to reduce debris from passing through the regulator. Both the MEGR-1622 and the MEGR-1652 Series offer optimal relief performance providing double failure overpressure protection (no more than 2 PSI downstream pressure) when used with MEGR-1122H and MEGR-1622H Series First Stage regulators. All MEC *Excela-Flo*™ domestic regulators feature a 25 year recommended replacement life and our exclusive 3-part tear away leak check adhesive sticker.



MEC full size second stage regulators have a large fabric reinforced diaphragm for superior downstream regulation, heavy duty wrench flats, and a large 3/4" FNPT tapped drip lip vent to help prevent relief valve blockage. The MEGR-1622 Series have both the inlet and outlet in line where the MEGR-1652 series have a rear discharge back mount outlet for convenient wall mount applications.

Tested in the

U.S.A

SPECIFICATIONS

Type: Second Stage / Full Size
Max. Inlet Pressure: 10 PSIG
Exterior Finish: Green Powder Coat
Interior Finish: Green Powder Coat

Orifice Size: 0.219

Diaphragm: Fabric Reinforced (NBR) Molded Lip

O-Ring Bonnet/Body Seal

Relief Type: Internal Relief - Spring Loaded Bonnet / Body Material: Die Cast Aluminum

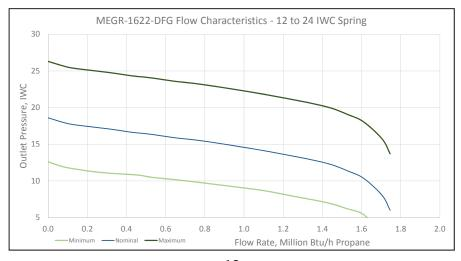
Seat Material: Fluorocarbon (FKM) **Mounting Holes**: Standard 3-1/2" Center

Pressure Taps: #54 Orifice 1/8" FNPT Plugged (2)
Relief Travel Stop: Molded In Adjustment Cap: Black



Part No.	Part No. Type		Inlet	Outlet	Outlet Adj. Range ("WC)	Outlet Set Point ("WC)
MEGR-1622-DFG	Inline	1,500,000	3/4"	3/4"	12-24	18
MEGR-1652-DFG (2)	Back Mount	1,200,000	FNPT	FNPT	12-24	18

- (1) Based on 10 PSIG inlet pressure and 25% droop
- (2) Indicates back mount configuration





DOMESTIC - SECOND STAGE

SIDE OUTLET

These second stage regulators are used to reduce outlet pressures from first stage regulators (normally 10 PSI) to 11" WC in domestic installations. All MEC second stage regulators are green indicating low outlet pressure. Second stage regulator vents have 3/4"FNPT tapped ports and our exclusive E-Z grip screens located over the inlet. All MEC second stage domestic regulators feature a stainless steel inlet filter screen to reduce debris from passing through the regulator. The MEGR-1642 Series offers optimal relief performance that well exceeds UL test requirements providing double failure overpressure protection (no more than 2 PSI downstream pressure) when used with MEGR-1122H, MEGR-1222H and MEGR-1622H Series First Stage regulators. All MEC *Excela-Flo*™ domestic regulators feature a 25 year recommended replacement life and our exclusive tear away leak check adhesive sticker.

MEGR-1642 Series: Features an adjustable range from 9-13" WC (factory set @ 11" WC), stainless steel internal components, fluorocarbon (FKM) seat discs, molded lip fabric reinforced diaphragms and large aluminum precision machined orifices providing superior downstream regulation and maximum corrosion resistance against weather or contaminated gas.

Our full size second stage regulators have a large fabric reinforced diaphragm for superior downstream regulation, heavy duty wrench flats, and a large 3/4" FNPT tapped drip lip vent to help prevent relief valve blockage. The MEGR-1642 Series has the outlet at 90 degrees from the inlet making it ideal for vapor meter installations.

SPECIFICATIONS

Type: Second Stage

Max. Inlet Pressure: 10 PSIG Exterior Finish: Green Powder Coat Interior Finish: Green Powder Coat

Orifice Size: 0.219" (Full)

Diaphragm: Fabric Reinforced (NBR) Molded Lip O-Ring Bonnet / Body Seal

Relief Type: Internal Relief - Spring Loaded Bonnet / Body Material: Die Cast Aluminum

Seat Material: Fluorocarbon (FKM)

Listings: CUL 144

Mounting Holes: Standard 3-1/2" Center

Pressure Taps: #54 Orifice 1/8" FNPT Plugged (2)
Relief Travel Stop: Molded In Adjustment Cap - Black



MEGR-1642-DFF

MEC <i>Excela-Flo™</i> Second Stage Domestic Regulators									
Capacity in Part No. Type BTU/H LPG ⁽¹⁾ Inlet Outlet ("WC") Outlet Adj. Range ("WC") ("WC")									
MEGR-1642-DFF	Full Size Side Outlet	900,000	3/4" FNPT	3/4" FNPT	9-13	11			

(1) Based on 10 PSIG inlet pressure and 20% droop



HIGH CAPACITY - SECOND STAGE

LIGHT COMMERCIAL

The MEGR-1622C Series Light Commercial Regulators feature higher output capacity and are designed to reduce outlet pressures from first stage regulators (normally 10 PSI) to 11" WC (Black Cap) or 18" WC (yellow cap), in light commercial/industrial applications. All MEC second stage regulators are green indicating low output pressure with MEGR-1622C units featuring higher output 12"-24" WC range indicated with yellow bonnet adjustment cap. Second stage full size regulator vents have \(^3\)" FNPT tapped ports and our exclusive E-Z grip screen located over the inlet. The MEGR-1622C Series regulators feature a stainless steel inlet filter screen to reduce debris from passing through the regulator and affecting sealing performance. The MEGR-1622C Series regulators also offer optimal relief performance that exceeds UL test requirements providing double failure overpressure protection (no more than 2 PSI downstream pressure) when utilized in conjunction with MEC MEGR-1122H or MEGR-1622H Series first stage regulators. All MEC Regulators feature a 25 year recommended replacement life and our exclusive 3 part tear away adhesive leak check sticker.

SPECIFICATIONS

Type: Adjustable / Inches WC
Max. Inlet Pressure: 10 PSIG
Exterior Finish: Green Powder Coat
Interior Finish: Green Powder Coat

Orifice Size: 0.264"

Diaphragm: Fabric Reinforced (NBR) Molded Lip O-Ring

Bonnet Body Seal

Relief Type: Internal Relief - Spring Loaded Bonnet / Body Material: Die Cast Aluminum

Seat Material: Fluorocarbon (FKM)

Listings: cULus / UL 144

Mounting Holes: Standard 3-1/2" Center

Pressure Taps: #54 Orifice 1/8" FNPT Plugged (2)
Relief Travel Stop: Molded In Adjustment Cap -

Black (9-13" WC), Yellow (12-24" WC)









Part No.	Capacity in BTU/H LPG @ 8.8" WC Outlet Pressure	Capacity in BTU/H LPG @ 13" WC Set Point and 8.8" WC Outlet Pressure	Inlet	Outlet	Outlet Adj. Range ("WC)	Outlet Set Point ("WC)
MEGR-1622C-DGF	1,800,000	2,200,000	3/4" FNPT	1" FNPT	9-13	11
MEGR-1622C-DGG	2,500,000		3/4" FNPT	1" FNPT	12-24	18
MEGR-1622C-GGF	1,800,000	2,200,000	1" FNPT	1" FNPT	9-13	11
MEGR-1622C-GGG	2,500,000		1" FNPT	1" FNPT	12-24	18



DOMESTIC - SECOND STAGE

SENTINEL™ 2 PSI DIELECTRIC INLET

SENTINEL™ Series 2 PSI Second Stage Dielectric Regulators are used to reduce outlet pressures from first stage regulators (normally 10 PSI) to nominal 2 PSI in domestic installations. 2 PSI service regulators are used in conjunction with an LPG line regulator either at the indoor appliance or a remote manifold distribution header inlet. All MEC **SENTINEL**™ 2 PSI Series second stage regulators are white with yellow inlet connections indicating 2 PSI outlet pressure and dielectric separation. 2 PSI service regulators have 3/4″ FNPT tapped vents and our exclusive E-Z grip screens located over the inlet. All MEC **SENTINEL**™ Series 2 PSI SERVICE regulators feature an all stainless steel inlet filter screen to reduce debris from passing through the regulator. Both the MEGR-1622ED and the MEGR-1652ED Series regulators offer optimal relief performance that well exceeds UL test requirements. All MEC **Excela-Flo**™ domestic regulators feature a 25 year recommended replacement life and our exclusive tear away leak check adhesive sticker.

SENTINEL™ Series 2 PSI Second Stage Dielectric Regulators feature an integral dielectric inlet connection designed to isolate upstream metallic piping from electrical current prior to piping entering a building in complaince with NFPA58 - 2017 section 6.11.316. Since the FNPT inlet serves as the dielectric separation media, any standard MNPT threaded connector or valve can be installed without a separate dielectric union. All models feature the same basic footprint measurement from inlet to outlet as standard *Excela-Flo*™ Second Stage regulators, making it ideal for regulator change-outs.

PATENT PENDING



MEGR-1622ED Series features an inline inlet and outlet orientation.

PATENT PENDING



Features a rear discharge back mount outlet for convenient wall mount applications.

SPECIFICATIONS

Type: 2 PSI

Max. Inlet Pressure: 10 PSIG

Exterior Finish: White Coat Body and Yellow Powder Coat Inlet

Interior Finish: White Powder Coat

Orifice Size: 0.219"

Diaphragm: Fabric Reinforced (NBR) Molded Lip O-Ring Bonnet/Body Seal

Relief Type: Internal Relief - Spring Loaded Bonnet / Body Material: Die Cast Aluminum

Seat Material: Fluorocarbon (FKM)

Listings: (UL)_{US} / UL 144

Mounting Holes: Standard 3-1/2" Center
Pressure Taps: #54 Orifice 1/8" FNPT Plugged (2)
Relief Travel Stop: Molded In Adjustment Cap - Black

Part No.	Туре	Capacity in BTU/H LPG ⁽¹⁾	Inlet	Outlet	Vent Port	Outlet Adj. Range (PSI)	Outlet Set Point (PSI)
MEGR-1622ED-BCH	Full Size	1,100,000	1/2" FNPT	1/2" FNPT	3/4" FNPT	1.0 - 2.2	2
MEGR-1622ED-DCH	Full Size	1,400,000	3/4" FNPT	3/4" FNPT	3/4" FNPT	1.0 - 2.2	2
MEGR-1652ED-DFH (2)	Full Size Back Mount	1,300,000	3/4" FNPT	3/4" FNPT	3/4" FNPT	1.0 - 2.2	2

(1) Based on 10 PSIG inlet pressure and 20% droop

(2) Indicates back mount configuration



2 PSI OUTLET

These 2 PSI service regulators are used to reduce outlet pressures from first stage regulators (normally 10 PSI) to a nominal 2 PSI. 2 PSI service regulators are used in conjunction with an LPG line regulator either at the indoor appliance or a remote manifold distribution header inlet. All MEC 2 PSI service regulators are white with black adjustment caps. The full size 2 PSI service regulators have 3/4" FNPT tapped vents and our exclusive E-Z grip screens located over the inlet. All MEC 2 PSI service regulators feature a stainless steel inlet filter screen to reduce debris from passing through the regulator. Both the MEGR-1622E and MEGR-1652E series offer optimal relief performance that exceeds UL test requirements. All MEC M domestic regulators feature a 25 year recommended replacement life and our exclusive tear away leak check adhesive sticker.

MEGR-1622E Series:

Offers a full size high capacity molded lip fabric reinforced diaphragm, stainless steel internal components, fluorocarbon (FKM) seat discs, precision machined aluminum orifices, and an adjustment range from 1.0-2.2 PSI (factory set @ 2 PSI) providing superior downstream regulation and maximum corrosion resistance against weather or contaminated gas.



SPECIFICATIONS

Type: Second Stage 2 PSI Max. Inlet Pressure: 10 PSI

Exterior Finish: White Powder Coat **Interior Finish:** White Powder Coat

Orifice Size: 0.219"

Seat Material: Fluorocarbon (FKM)

Diaphragm: Fabric Reinforced (NBR) / Molded Lip O-Ring

Bonnet/Body Seal

Relief Type: Internal Relief - Spring Loaded Bonnet / Body Material: Die Cast Aluminum

Listings: Chus / UL 144

Mounting Holes: Standard 3-1/2" Center

Pressure Taps: #54 Orifice, 1/8" FNPT, Plugged (2)
Relief Travel Stop: Molded in Adjustment Cap - Black



MEGR-1652E Series:

Offers all of the same features as the MEGR-1622E Series but with a rear discharge back mount outlet for convenient wall mount applications.

Part No.	Туре	Capacity in BTU/H LPG ⁽¹⁾	Inlet	Outlet	Vent Port	Outlet Adj. Range (PSI)	Outlet Set Point (PSI)
MEGR-1622E-BCH	Full Size	1,100,000	1/2" FNPT	1/2" FNPT	3/4" FNPT	1.0-2.2	2
MEGR-1622E-DCH	Full Size	1,400,000	3/4" FNPT	3/4" FNPT	3/4" FNPT	1.0-2.2	2
MEGR-1652E-DFH ⁽²⁾	Full Size Back Mount	1,300,000	3/4" FNPT	3/4" FNPT	3/4" FNPT	1.0-2.2	2

⁽¹⁾ Based on 10 PSIG inlet pressure and 20% droop.



⁽²⁾ Indicates back mount configuration.

FULL SIZE REGULATOR ALTERNATE SPRING KITS

The MEP1600 Series alternate spring kits are designed to allow any MEC *Excela-Flo*™ full size second stage or integral full size two-stage regulator to be a adapted in the field for applications that require lower or higher output pressure than the standard 9-13" WC adjustment will permit. Each kit includes an alternate spring, new bonnet label showing the new spring range of adjustment, and a detailed set of installation instructions for performing the modification.



MEP1600-24 12-24" WC Spring Kit

SPECIFICATIONS

- · Includes color coded spring, new bonnet label and installation instructions
- Alternate springs do not affect product warranty or recommended service life when installed in a new uninstalled regulator
- Can be used in conjunction with all full size second stage and integral two-stage Excela-flo regulators (MEGR-1622, 1642, 1652 and 1632 series)
- · Greatly increases the versatility of all MEC full size second stage and integral two-stage regulators
- Can be used in LPG or Natural Gas applications
- · Maximum inlet operating pressures remain unchanged for the regulator when MEP1600 alternate springs are installed

Part No.	Description	Adjustment Range	Spring Color
MEP1600-7	Excela-Flo™	5-7" WC	Red
MEP1600-8	Full Size Second Stage and	6-8" WC	Blue
MEP1600-12	Full Size Integral Two-Stage	8-12" WC	Green
MEP1600-24	Alternate Spring Range Kit	12-24" WC	Yellow

UNIVERSAL REGULATOR BRACKET

Universal Slotted H Style Bracket for both full size and compact MEC *Excela-Flo*™ domestic regulators

FEATURES

- Anodized aluminum stamping for maximum strength and durability
- Slotted and elongated regulator mounting holes for quick, convenient and secure regulator retention
- · Multiple screw holes for easy and reliable building/structure installation





DOMESTIC - INTEGRAL TWO STAGE

REFERENCE GUIDE

LOAD BTU/HR.	DISTANCE maximum distance from regulator outlet to furthest appliance	PIPE TO APPLIANCE	MEC REGULATOR	MEC PIGTAILS				
00	10 Feet	1/2" CTS Iron Pipe or copper tubing @ 11" water column regulator set pressure		POL X POL Length Part. No. 3/8" tube OD 12" ME1680-12 1/4" tube OD 12" ME1664-12 3/8" tube OD 6" ME1680-06				
100,000	35 Feet	5/8" copper tubing @ 11" water column regulator set pressure		SIGN COST OF MILESCO CO				
1	100 Feet	3/4" IPS Iron pipe @ 11" water column regulator set pressure	MEGR-1232-HBF F. POL X 1/2" MEGR-1232-HFF F. POL X 3/4" MEGR-1232-BBF 1/4" X 1/2"					
000	10 Feet	5/8" copper tubing @ 11" water column regulator set pressure		POL X POL Length Part. No. 3/8" tube OD 12" ME1680-12 1/4" tube OD 12" ME1664-12 3/8" tube OD 6" ME1680-06				
200,000	50 Feet	3/4" IPS Iron pipe @ 11" water column regulator set pressure	MEGR-1232-HBF F. POL X 1/2" MEGR-1232-HFF F. POL X 3/4" MEGR-1232-BBF 1/4" X 1/2"					
000	30 Feet	3/4" IPS Iron pipe @ 11" water column regulator set pressure		POL X POL Length Part. No. 3/8" tube OD 12" ME1680-12 1/4" tube OD 12" ME1664-12 3/8" tube OD 6" ME1680-06				
300,000	70 Feet	1" IPS Iron pipe @ 11" water column regulator set pressure	MEGR-1232-HFF F. POL X 3/4" MEGR-1632-HCF F. POL X 1/2" MEGR-1632-BCF 1/4" X 1/2"					
000	20 Feet	3/4" IPS Iron pipe @ 11" water column regulator set pressure		POL X POL Length Part. No. 3/8" tube OD 12" ME1680-12 1/4" tube OD 12" ME1664-12 3/8" tube OD 6" ME1680-06				
400,000	60 Feet	1" IPS Iron pipe @ 11" water column regulator set pressure	MEGR-1232-HFF F. POL X 3/4" MEGR-1632-JFF F. POL X 3/4" MEGR-1632-CFF 1/4" X 3/4"					



DOMESTIC - INTEGRAL TWO-STAGE

COMPACT MODELS

These Integral Two-Stage regulators combine the first and second stage regulator set-up into one convenient unit converting tank pressure to 11" WC. All MEC Integral Two-Stage domestic regulators are gray indicating low outlet pressure. Integral Two-Stage regulators are recommended for installations with short piping distances, but provide the same advantages of two-stage regulation with a single unit. All MEC integral two-stage regulator vent have tapped ports (7/16-24 - First Stage) (3/8" FNPT - Second Stage) and our exclusive E-Z Grip screens located over the outlet. The MEGR-1232 series offer optimal relief performance that well exceeds UL test requirements providing over pressure protection of no more than 2 PSI downstream pressure. MEC *Excela-Flo*™ Integral Two-Stage domestic regulators feature a 25 year recommended replacement life, our exclusive *Tri-Tap*™ (tank, 10 PSI, 11" WC) pressure port system and our exclusive 3-part tear away leak check adhesive sticker.

MEGR-1232 Compact Series: Offers a compact integral two-stage regulator design perfect for lower BTU applications and confined spaces. They feature an adjustment range from 9-13" WC (factory set @ 11" WC). Stainless steel integral components, fluorocarbon (FKM) seat discs, molded lip fabric reinforced diaphragms, and large precision machined aluminum orifices providing superior downstream regulation and maximum corrosion resistance against weather or contaminated gas.

SPECIFICATIONS

Type: Integral Two-Stage

Max. Inlet Pressure: 250 PSIG

Exterior Finish: Gray Powder Coat
Interior Finish: Gray Powder Coat

Orifice Size: 0.170"

Seat Material: Fluorocarbon (FKM)

Diaphragm: Fabric Reinforced NBR / Molded Lip

O-Ring Bonnet Body Seal

Relief Type: Internal Relief - Spring Loaded Bonnet / Body Material: Die Cast Aluminum

Listings: CUL 144

Mounting Holes: Standard 3-1/2" Center

Pressure Taps: #54 Orifice, 1/8" FNPT, Plugged (3)
Relief Travel Stop: Molded in Adjustment Cap - Gray





PATENT PENDING



Part No.	Capacity in BTU/H LPG ⁽¹⁾	Inlet	Outlet	Outlet Adj. Range ("WC)	Outlet Set Point ("WC)
MEGR-1232-BBF	450,000	1/4" FNPT	1/2" FNPT	9.5-13	11
MEGR-1232-BBFXA ⁽²⁾	450,000	1/4" FNPT	1/2" FNPT	9.5-13	11
MEGR-1232-HBF	450,000	F. POL	1/2" FNPT	9.5-13	11
MEGR-1232-HBFXA ⁽²⁾	450,000	F. POL	1/2" FNPT	9.5-13	11
MEGR-1232-HFF	625,000	F. POL	3/4" FNPT	9.5-13	11
MEGR-1232-HFFXA ⁽²⁾	625,000	F. POL	3/4" FNPT	9.5-13	11
MEGR-1232-HFFXB ⁽³⁾	625,000	F. POL	3/4" FNPT	9.5-13	11

(1) Based on 30 PSIG inlet pressure and 20% droop

(2) Indicates regulator vents opposite pressure tap ports

(3) Indicates regulator vents over pressure tap ports

Accessories						
Part No. Description						
MEP1632	MEC <i>Excela-Flo</i> [™] Integral Twin Stage - First Stage Vent Guard					
ME2130 First Stage Pipe Away Elbow 1/4" M. Inverted Flare x 1/4" F. Inverted Flare						



PATENT PENDING

FULL SIZE MODELS

These integral two-stage regulators combine the first and second stage regulator set-up into one convenient unit converting full tank pressure to 11" WC. All MEC integral two-stage domestic regulators are gray indicating low outlet pressure. Integral twostage regulators are recommended for installations with short piping distances, but provide the same advantages of two-stage regulation with a single unit. All MEC integral two-stage regulator vent have tapped ports (7/16 -24-First Stage) (3/8" FNPT Second Stage Compact / 3/4" FNPT Second Stage Full Size) and our exclusive E-Z Grip screens located over the outlet. Both the MEGR-1232 and MEGR-1632 series offer optimal relief performance that exceeds UL test requirements providing over pressure protection of no more than 2 PSI downstream pressure. MEC *Excela-Flo*™ integral two-stage domestic regulators feature a 25 year recommended replacement life, our exclusive Tri-Tap™ (Tank, 10 PSI, 11" WC) pressure port system and tear away leak check adhesive sticker.

MEGR-1632 Series: Offers all of the same features as the compact MEGR-1232 series in a full size high capacity version. The full size MEGR-1632 diaphragm provides superior downstream regulation, has heavy duty wrench flats and a large 3/4" FNPT tapped drip lip vent to help prevent relief vent blockage.

SPECIFICATIONS

Type: Integral Two-Stage Max. Inlet Pressure: 250 PSIG Exterior Finish: Gray Powder Coat Interior Finish: Gray Powder Coat

Orifice Size: 0.219"

Seat Material: Fluorocarbon (FKM)

Diaphragm: Fabric Reinforced NBR / Molded Lip

O-Ring Bonnet Body Seal

Relief Type: Internal Relief - Spring Loaded Bonnet / Body Material: Die Cast Aluminum

Listings: CUL 144

Mounting Holes: Standard 3-1/2" Center

Pressure Taps: #54 Orifice. 1/8" FNPT. Plugged (3) Relief Travel Stop: Molded in Adjustment Cap - Black





PATENT PENDING



Part No.	Capacity in BTU/H LPG ⁽¹⁾	Inlet	Outlet	Vent Port	Outlet Adj. Range ("WC)	Outlet Set Point ("WC)
MEGR-1632-BCF	700,000	1/4" FNPT	1/2" FNPT	3/4" FNPT	9-13	11
MEGR-1632-BCFXA ⁽²⁾	700,000	1/4" FNPT	1/2" FNPT	3/4" FNPT	9-13	11
MEGR-1632-CFF	950,000	1/4" FNPT	3/4" FNPT	3/4" FNPT	9-13	11
MEGR-1632-CFFXA ⁽²⁾	950,000	1/4" FNPT	3/4" FNPT	3/4" FNPT	9-13	11
MEGR-1632-HCF	700,000	F. POL	1/2" FNPT	3/4" FNPT	9-13	11
MEGR-1632-HCFXA ⁽²⁾	700,000	F. POL	1/2" FNPT	3/4" FNPT	9-13	11
MEGR-1632-JFF	900,000	F. POL	3/4" FNPT	3/4" FNPT	9-13	11
MEGR-1632-JFFXA ⁽²⁾	900,000	F. POL	3/4" FNPT	3/4" FNPT	9-13	11
MEGR-1632-JFFXB ⁽³⁾	900,000	F. POL	3/4" FNPT	3/4" FNPT	9-13	11

⁽¹⁾ Based on 30 PSIG inlet pressure and 20% droop

(3) Indicates regulator vents over pressure tap ports

(2) indicates regulator vents	(z) indicates regulator vents opposite pressure tap ports						
Accessories							
Part No. Description							
MEP1632	Integral Twin Stage - First Stage Vent Guard						
ME2130	First Stage Pipe Away Elbow 1/4" M. Inverted Flare x 1/4" F. Inverted Flare						



DOMESTIC - INTEGRAL TWO-STAGE

FIRST STAGE VENT GUARD

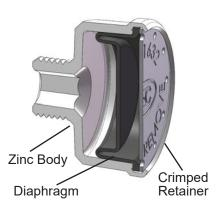
The MEP1632, when installed properly into the first stage vent opening of any MEC MEGR-1232 or MEGR-1632 Series Integral Two Stage *Excela-Flo*™ regulator, completely seals this port making it weather proof by preventing moisture from entering the vent portion of the regulator. Installing the MEP1632 meets all NFPA58 requirements for vent protection from elements on all MEC Excela-Flo" integral twin stage first stage regulator vent openings no matter whether it is exposed or under a cover. Orientation of the second stage regulator vent opening must stay facing vertically down or piped away per **MEC** regulator installation and operating instructions.

MEP1632 Installed in MEGR-1632 Series Full Size Twin-Stage Regulator

*Regulator not included







MEP1632 Kit w/ instructions

Part No.	Description
MEP1632	MEC Excela-Flo [™] Integral Twin Stage - First Stage Vent Guard

SPECIFICATIONS

- 7/16-24 UN threaded connection
- Anodized zinc die-cast body for maximum strength and durability
- Convenient wrenching flats for easy installation
- Supplied with sealing o-ring and installation instructions
- Sealed and crimped vulcanized diaphragm for leak & worry free service
- Does not restrict flow or impact regulator performance when installed properly



FLEX-VENT™ COMPACT REGULATOR KIT

The MEC *Flex-Vent*" provides a safe and easy solution to vent LP Gas regulators away from open sources of ignition or other potential fire hazards. Meets all requirements of the new flexible material allowance in the NFPA 58 – 2020 section 6.11.3.17.

FEATURES

- Durable, UV stable flexible PVC hose material suitable for use with LP Gas vapor
- 3/4" NPT swivel inlet for easy installation
- Standard 90° vent assembly with screen
- · Mounting clamps and coated masonry screws supplied
- · Crimped ends for maximum durability
- Available in 3, 4, 6 & 10 ft. lengths*






Part No.	Description	Accessories			
ME960-36	MEC Flex-Vent Kit - Fixed Ends - 3 ft.				
ME960-48	MEC Flex-Vent Kit - Fixed Ends - 4 ft.	90° Regulator			
ME960-72	MEC Flex-Vent Kit - Fixed Ends - 6 ft.				
ME960-120	ME960-120 MEC Flex-Vent Kit - Universal Outlet (not crimped) - 10 ft.				
ME960-120C	MEC Flex-Vent Kit - Universal Outlet (crimped) - 10 ft.				





FLEX-VENT™ COMPACT REGULATOR VENT ADAPTER

The MEP960 vent adapter allows universal installation of the ME960 series flex vent kits into the 3/8" FNPT vent port of the MEC *Excela-Flo*™ compact regulators. The MEC *Flex-Vent*™ provides a safe and easy solution to vent LP Gas regulators away from openings, sources of ignition or other potential fire hazards. Meets all requirements of the flexible material allowance in the NFPA 58 – 2020 section 6.11.3.17.





FEATURES

- Durable Brass Construction
- 3/8" MNPT x 3/4" FNPT adapter configuration

Part #	Description
MEP960	Compact Regulator Vent Adapter - 3/8" MNPT x 3/4" FNPT



DOMESTIC - INTEGRAL TWO STAGE

TEE INLET

These Integral Two-Stage regulators combine the first and second stage regulator set-up into one convenient unit converting tank pressure to 11" WC with the convenience of a F. POL Tee inlet for multiple tank applications. All MEC Integral Two-Stage domestic regulators are gray indicating low outlet pressure. Integral Two-Stage regulators are recommended for installations with short piping distances, but provide the same advantages of two-stage regulation with a single unit. All MEC Integral Two-Stage regulator vent have tapped ports (7/16-24 - First Stage) (3/4" FNPT - Second Stage) and our exclusive E-Z Grip screens located over the outlet. Both the MEGR-1232T and MEGR-1632T series offer optimal relief performance that well exceeds UL test requirements providing over pressure protection of no more than 2 PSI downstream pressure. MEC *Excela-Flo*™ integral two-stage domestic regulators feature a 25 year recommended replacement life, our exclusive Tri-Tap™ (tank, 10 PSI, 11" WC) pressure port system and tear away leak check adhesive sticker.

NOTE: All models available in "XA" configuration with both first & second stage vents located opposite pressure taps and tee inlets perpendicular to vents specifically for horizontal installation.



MEGR-1232T Compact Series: Offers a compact integral two-stage regulator design perfect for lower BTU applications and confined spaces. They feature an adjustment range from 9-13" WC (factory set @ 11" WC). Stainless steel integral components, fluorocarbon (FKM) seat discs, molded lip fabric reinforced diaphragms, and large precision machined aluminum orifices providing superior downstream regulation and maximum corrosion resistance against weather or contaminated gas.

SPECIFICATIONS

Type: Integral Two-Stage

Max. Inlet Pressure: 250 PSIG

Exterior Finish: Gray Powder Coat

Interior Finish: Gray Powder Coat

Orifice Size: 0.17" (Compact) 8.0.210" (F

Orifice Size: 0.17" (Compact) & 0.219" (Full)

Seat Material: Fluorocarbon (FKM)

Diaphragm: Fabric Reinforced NBR / Molded Lip O-Ring

Bonnet/Body Seal

Relief Type: Internal Relief - Spring Loaded Bonnet / Body Material: Die Cast Aluminum

Listings: CUL 144

Mounting Holes: Standard 3-1/2" Center

Pressure Taps: #54 Orifice 1/8" FNPT Plugged (3)
Relief Travel Stop: Molded in Adjustment Cap -

Gray (Compact), Black (Full Size)



MEGR-1632T Full Size Series: Offers all of the same features as the compact MEGR-1232 series in a full size high capacity version. The full size MEGR-1632 diaphragm provides superior downstream regulation, has heavy duty wrench flats and a large 3/4" FNPT tapped drip lip vent to help prevent relief vent blockage.

Part No.	Туре	Capacity in BTU/H LPG ⁽¹⁾	Inlet	Outlet	Outlet Adj. Range ("WC)	Outlet Set Point ("WC)
MEGR-1232T-HBF	Compact	450,000	F. POL Tee	1/2" FNPT	9.5-13	11
MEGR-1232T-HBFXA ⁽²⁾	Compact	450,000	F. POL Tee	1/2" FNPT	9.5-13	11
MEGR-1232T-HFF	Compact	625,000	F. POL Tee	3/4" FNPT	9.5-13	11
MEGR-1232T-HFFXA ⁽²⁾	Compact	625,000	F. POL Tee	3/4" FNPT	9.5-13	11
MEGR-1632T-HCF	Full Size	700,000	F. POL Tee	1/2" FNPT	9-13	11
MEGR-1632T-HCFXA ⁽²⁾	Full Size	700,000	F. POL Tee	1/2" FNPT	9-13	11
MEGR-1632T-JFF	Full Size	900,000	F. POL Tee	3/4" FNPT	9-13	11

(1) Based on 30 PSIG inlet pressure and 20% droop

(2) Indicates regulator vents opposite pressure tap ports

. ,	
	Accessories
Part No.	Description
MEP1632	MEC <i>Excela-Flo</i> [™] Integral Twin Stage - First Stage Vent Guard
ME2130	First Stage Pipe Away Elbow 1/4" M. Inverted Flare x 1/4" F. Inverted Flare



2 PSI OUTLET PRESSURE

MEC Excela-Flo™ Integral Two-Stage regulators combine the first and second stage regulator set-up into one convenient unit converting tank pressure to 2 PSI. All MEC integral two-stage 2 PSI regulators are white indicating 2 PSI outlet pressure. Integral two-stage 2 PSI regulators are recommended for installations with short piping distances, but provide the same advantages of two-stage regulation with a single unit. 2 PSI service regulators are used in conjunction with an LPG line regulator either at the indoor appliance or a remote manifold distribution header inlet. All MEC integral two-stage regulator vent have tapped ports (7/16-24-First Stage) (3/8″ FNPT or 3/4″ FNPT - Second Stage) and our exclusive E-Z Grip screens located over the outlet. Both the MEGR-1232E and MEGR-1632E series offer optimal relief performance that well exceeds UL test requirements providing over pressure protection of no more than 4 PSI downstream pressure.

MEC *Excela-Flo*™ Integral Two-Stage domestic regulators feature a 25 year recommended replacement life, our exclusive *Tri-Tap*™ (tank, 10 PSI, 2 PSI) pressure port system and tear away leak check adhesive sticker.

SPECIFICATIONS

Type: Integral Two-Stage 2 PSI
Max. Inlet Pressure: 250 PSIG
Exterior Finish: White Powder Coat
Interior Finish: White Powder Coat
Orifice Size: 0.17" (Compact) & 0.219" (Full)

Seat Material: Fluorocarbon (FKM)

Diaphragm: Fabric Reinforced NBR / Molded Lip

O-Ring Bonnet/Body Seal

Relief Type: Internal Relief - Spring Loaded Bonnet / Body Material: Die Cast Aluminum

Listings: CUL 144

Mounting Holes: Standard 3-1/2" Center Pressure Taps: #54 Orifice 1/8" FNPT Plugged (3) Relief Travel Stop: Molded in Adjustment Cap -

Gray (Compact), Black (Full Size)





MEGR-1232E Compact Series: Offers a compact integral two-stage 2 PSI regulator design perfect for lower BTU applications and confined spaces. They feature an adjustment range from 1-2.2 PSI (factory set @ 2 PSI). Stainless steel integral components, fluorocarbon (FKM) seat discs, molded lip fabric reinforced diaphragms, and large precision machined aluminum orifices providing superior downstream regulation and maximum corrosion resistance against weather or contaminated gas.



MEGR-1632E Full Size Series: Offers all of the same features as the compact MEGR-1232E series in a full size high capacity version. The full size MEGR-1632E diaphragm provides superior downstream regulation, has heavy duty wrench flats and a large 3/4" FNPT tapped drip lip vent to help prevent relief vent blockage.

Part No.	Туре	Capacity in BTU/H LPG ⁽¹⁾	Inlet	Outlet	Outlet Adj. Range (PSI)	Outlet Set Point (PSI)
MEGR-1232E-BBH	Compact	500,000	1/4" FNPT	1/2" FNPT	1-2.2	2
MEGR-1232E-BBHXA ⁽²⁾	Compact	500,000	1/4" FNPT	1/2" FNPT	1-2.2	2
MEGR-1232E-HBH	Compact	500,000	F. POL	1/2" FNPT	1-2.2	2
MEGR-1232E-HBHXA ⁽²⁾	Compact	500,000	F. POL	1/2" FNPT	1-2.2	2
MEGR-1632E-BCH	Full Size	850,000	1/4" FNPT	1/2" FNPT	1-2.2	2
MEGR-1632E-BCHXA ⁽²⁾	Full Size	850,000	1/4" FNPT	1/2" FNPT	1-2.2	2
MEGR-1632E-CFH	Full Size	850,000	1/4" FNPT	3/4" FNPT	1-2.2	2
MEGR-1632E-CFHXA(2)	Full Size	850,000	1/4" FNPT	3/4" FNPT	1-2.2	2
MEGR-1632E-HCH	Full Size	900,000	F. POL	1/2" FNPT	1-2.2	2
MEGR-1632E-HCHXA ⁽²⁾	Full Size	900,000	F. POL	1/2" FNPT	1-2.2	2
MEGR-1632E-JFH	Full Size	850,000	F. POL	3/4" FNPT	1-2.2	2



- (1) Based on 30 PSIG inlet pressure and 20% droop
- (2) Indicates regulator vents opposite pressure tap ports

(=)						
Accessories						
Part No. Description						
MEP1632	MEC <i>Excela-Flo</i> [™] Integral Twin Stage - First Stage Vent Guard					
ME2130	First Stage Pipe Away Elbow 1/4" M. Inverted Flare x 1/4" F. Inverted Flare					



INTEGRAL TWO-STAGE

2 PSI OUTLET PRESSURE

The MEGR-300 Compact Integral Two Stage 2 PSI Regulator is approved for use in nearly all portable applications and light duty domestic installations. Ideally suited for installations to reduce tank pressure to a nominal 2 PSI outlet pressure. 2 PSI systems typically incorporate a line service regulator within the home that further reduces the 2 PSI system pressure to approximately 11" WC prior to the appliance. These regulators feature all zinc body construction, red powder coated bonnets (identify 2 PSI model), high and low 1/8" NPT pressure tap ports, an integral second stage drip lip vent, and optional standard or 90 degree vent locations.

The MEGR-300 series compact high capacity integral two stage regulator meet UL, and NFPA requirements.

SPECIFICATIONS

Type: Two Stage

Max. Inlet Pressure: 250 PSI Inlet Connection: 1/4" FNPT Outlet Connection: 3/8" FNPT

Exterior Finish: Red Powder Coat / Raw Zinc

Diaphragm: Fabric Reinforced Molded with O-Ring Bonnet / Body Seal

Diaphragm Type: Internal Relief - Spring Loaded

Bonnet / Body Material: Die Cast Zinc

Listings: (h) LISTED / UL 144

Mounting Holes: 3-1/2" On Center

Pressure Taps: 1/8" FNPT Plugged



Part No.	Description	BTU/H LPG @ 30 PSI Inlet*	Accessories	
MEGR-300	Compact 2 Stage 2 PSI Regulator 1/4" FNPT Inlet x 3/8" FNPT Outlet		MEGR-900 (Z-Bracket) MEGR-861	
MEGR-300-90	Compact 2 Stage 2 PSI Regulator 1/4" FNPT Inlet x 3/8" FNPT Outlet - 90° Vent	225,000	(1st Stage Cover) MEGR-862 (2nd Stage Cover)	

^{*} Setpoint: 100 PSIG Inlet @ 2 PSI Outlet Flowing @ 30 SCFH Air





DOMESTIC - AUTOMATIC CHANGEOVER

COMPACT





MEGR-175CS61622-BCF



FULL SIZE

MEGR-175CS61622E-BCH

These Two Stage Automatic Changeover regulators combine the first and second stage regulator into one unit converting full tank pressure to 11" WC. MEC *Excela-Flo™* Automatic Changeover regulators prevent gas outages by switching supply cylinders over to the reserve cylinder automatically when the primary cylinder is near empty. When the primary cylinder is depleted causing the changeover to occur a red indicator will appear signifying the reserve cylinder in now in use and the primary cylinder can be refilled without loss of service.

SPECIFICATIONS

Type: Automatic Changeover Two-Stage

Max. Inlet Pressure: 250 PSIG

Exterior Finish: Gold / Green Powder Coat Orifice Size: 0.140" (Compact) & 0.219" (Full)

Seat Material: (NBR) 1st Stage, Fluorocarbon (FKM) 2nd Stage

Diaphragm: Fabric Reinforced (NBR) /

Molded Lip O-Ring Bonnet/Body Seal

Relief Type: Internal Relief - Spring Loaded

Bonnet / Body Material: Die Cast Zinc/Plastic 1st Stage,

Die Cast Aluminum 2nd Stage

Listings: c U_{US} / UL 144 2nd Stage

Mounting Holes: Standard 3-1/2" Center

Pressure Taps: #54 Orifice, 1/8" FNPT, Plugged (1)
Relief Travel Stop: Molded in Adjustment Cap -

Gray (Compact), Black (Full Size)

MEGR-175CS61622-BCF Series: Offers all of the same features as the compact MEGR-175S61222 series but with a full size high capacity second stage regulator option. The full size second stage diaphragm provides superior downstream regulation and features heavy duty wrench flats and a large 3/4" FNPT tapped drip lip vent to help prevent relief vent blockage. This regulator is perfect for manifolding larger tanks together such as 420 LB cylinders.

MEGR-175CS61222-BAF Series: Offers a compact two stage regulator option for lower BTU applications such as mobile or seasonal homes. They feature a second stage adjustment from 8-14" WC (factory set @ 11" WC), stainless steel internal components, fluorocarbon (FKM) seat discs, molded lip fabric reinforced diaphragms, and large precision machined aluminum orifices providing superior downstream regulation and maximum resistance against weather or contaminated gas. The compact second stage features a 3/8" FNPT drip lip vent.

Part No.	Туре	Primary Cyl- inder Capacity in BTU/H LPG ⁽¹⁾	Auxiliary Cyl- inder Capacity in BTU/H LPG ⁽¹⁾	Inlet	Outlet	Outlet Adj. Range ("WC)	Outlet Set Point ("WC)
MEGR-175CS61222-BAF	Compact	400,000	340,000	1/4" IF (2)	1/2" FNPT	9.5-13	11
MEGR-175CS61622-BCF	Full Size	650,000	570,000	1/4" IF (2)	1/2" FNPT	9-13	11
MEGR-175CS61622E-BCH	Full Size	625,000	525,000	1/4" IF (2)	1/2" FNPT	1.0-2.2 PSI	2 PSI

(1) Based on 30 PSIG inlet pressure and 20% droop



AUTOMATIC CHANGEOVER



The <u>MEGR-253 Series</u> Automatic Changeover regulators automatically redirect LP gas vapor flow from an empty service cylinder to a reserve cylinder, without interruption of service. It features an easy to read green indicator which changes to red when the service cylinder needs to be refilled.

As a two-stage high-pressure regulator, the <u>MEGR-253H</u> reduces container pressure to approximately 10 to 15 PSIG and then the second stage completes the process by reducing inlet pressure down to 11 inches of water column outlet pressure.

The <u>MEGR-253L</u> is specifically intended for application with low BTU demands but still require two stage regulation. The Model MEGR-253L is ideally suited for RV, manufactured homes, cabins or other applications with a single appliance or low BTU multiple appliance applications while still permitting maximum range of output pressure adjustment.

The MEGR-253, MEGR-253H and MEGR-253L Series regulators meet UL, RVIA and NFPA requirements.

SPECIFICATIONS

Type: Two Stage

Max Inlet Pressure: 250 PSI

Inlet Connection: 1/4" Female Inverted Flare (2)

Outlet Connection: 3/8" FNPT (1)

Exterior Finish: Unfinished Zinc (MEGR-253),

Powder Coat (MEGR-253H & 253L)

Diaphragm: Fabric Reinforced Molded with O-Ring Bonnet / Body Seal

Relief Type: Internal Relief - Spring Loaded Bonnet / Body Material: Die Cast Zinc

Listings: (LISTED / UL 144)
Mounting Holes: 3-1/2" On Center
Pressure Taps: 1/8" FNPT, Plugged (1)



MEGR-900 Z-Mounting Bracket



MEGR-RVB L-Mounting Bracket



MEGR-862 Second Stage Cover

Part No.	Description	Primary Cylinder BTU/Hr.*	Reserve Cylinder BTU/Hr.*	Covers	Mounting Bracket
MEGR-253	2 Stage Auto Changeover Regulator 1/4" Inv. Flare x 3/8" FPT	225,000	150,000		MEGR-900
MEGR-253H	High Capacity 2 Stage Auto Changeover Regulator 1/4" Inv. Flare x 3/8" FPT	350,000	200,000	MEGR-862	or
MEGR-253L	Low Capacity 2 Stage Auto Changeover Regulator 1/4" Inv. Flare x 3/8" FPT	150,000	100,000		MEGR-RVB

^{*} BTU/H Capacity @ 20% Droop

Note: MEGR-253 and MEGR-253H set point: 100 PSIG Inlet @ 11" WC outlet flowing @ 30 SCFH Air MEGR-253L set point: 100 PSIG Inlet @ 11" WC outlet flowing @ 10 SCFH Air



COMPACT INTEGRAL TWO STAGE



SPECIFICATIONS

Type: Two Stage

Max. Inlet Pressure: 250 PSI Inlet Connection: 1/4" FNPT Outlet Connection: 3/8" FNPT

Exterior Finish: Unfinished Zinc / Powder Coated Diaphragm: Fabric Reinforced Molded with

O-Ring Bonnet / Body Seal

Diaphragm Type: Internal Relief - Spring Loaded

Bonnet/ Body Material: Die Cast Zinc Listings: ULISTED / UL 144 Mounting Holes: 3-1/2" On Center Pressure Taps: 1/8" FNPT Plugged The <u>MEGR-291</u> two-stage regulators are approved for use in nearly all portable applications and outdoor cooking appliances utilizing low pressure. They feature all zinc body construction, high and low 1/8" NPT pressure tap ports, an integral second stage drip lip vent and optional standard or 90 degree vent locations.

The <u>MEGR-291H</u> is ideally suited for high demand RV, outdoor appliances, cabins, seasonal homes, gas fire places, water heaters, ranges or other moderate to low demand domestic home installations.(Green bonnet identifies high capacity model).

The <u>MEGR-291L</u> is specifically intended for application with low BTU demands but still require two stage regulation. The Model MEGR-291L is ideally suited for RV, manufactured homes, cabins or other applications with one appliance or low BTU multiple appliance applications while still permitting maximum range of output pressure adjustment.

The MEGR-291 Series regulators meet UL, RVIA and NFPA requirements.

Compact Integral Two Stage Regulators								
Part No.	Inlet	Outlet	Capacity	Vent Orientation	BTU/H LPG @ 30 PSI Inlet*	Accessories		
MEGR-291			Standard		175,000			
MEGR-291H			High	Over Outlet	225,000			
MEGR-291L	1/4" FNPT	– 3/8" FNPT	Low		120,000	MEGR-RVB		
MEGR-298	1/4 1141 1		Standard	90°	175,000	(L- Bracket)		
MEGR-298H			High	90°	225,000	MEGR-900		
MEGR-298L			Low	90°	120,000	(Z-Bracket)		
MEGR-295	Hard Nose		Standard	90°	175,000	MEGR-861		
MEGR-295H	Excess Flow		High	90°	225,000	(1st Stage Cover)		
MEGR-295L	POL		Low	90°	120,000			
MEGR-291-20681			Standard	Over Ovelet	175,000	MEGR-862 (2nd Stage		
MEGR-291H-20681	Green		High	Over Outlet	225,000	Cover)		
MEGR-298-20681	Type I QCC		Standard	90°	175,000			
MEGR-298H-20681			High	90°	225,000			

MEGR-291 and MEGR-291H setpoint: 100 PSIG Inlet @ 11" WC Outlet Flowing @ 30 SCFH Air * BTU/H Capacity @ 20% Droop







MEGR-861 First Stage Cover



MEGR-862 Second Stage Cover



LOW PRESSURE - SINGLE STAGE

The MEGR-230 single-stage regulators are approved for use in small portable applications and outdoor cooking appliances ulitizing low pressure.

NOTE: Single-stage regulators are not approved for RV use per NFPA 1192.



Type: Single Stage

Orifice Diameter: 0.059" Diameter

BTU Capacity: 140,000 BTU (based on 25 PSI inlet @ 20% droop)

Max. Inlet Pressure: 250 PSI Inlet Connection: 1/4" FNPT Outlet Connection: 3/8" FNPT Exterior Finish: Green Wet Coat

Diaphragm Type: Molded with O-Ring Bonnet / Body Seal

Bonnet/Body Material: Die Cast Aluminum

Listings: LISTED / UL 144

Mounting Holes: 1" On Center











Part No.	Description	Outlet Pressure Setting	Vent Orientation
MEGR-218	Single Stage Regulator - SN FF POL w/ Plastic Handwheel x 3/8" FNPT - 90° Vent		90°
MEGR-230	Single Stage Regulator - 1/4" FNPT Inlet X 3/8" FNPT Outlet		Over Outlet
MEGR-230-9	Single Stage Regulator - SN .9 GPM Excess Flow POL Inlet x 3/8" FNPT Outlet		Over Outlet
MEGR-230-90	GR-230-90 Single Stage Regulator - 1/4" FNPT Inlet X 3/8" FNPT Outlet - 90° Vent		90°
MEGR-230-1618	GR-230-1618 Single Stage Regulator - Black F. QCC Inlet (100,000 BTU/ H) x 3/8" FNPT Outlet - 90° Vent		90°
MEGR-230-1326	MEGR-230-1326 Single Stage Regulator - Black F. QCC Inlet (100,000 BTU/ H) x 3/8" FNPT Outlet		Over Outlet
MEGR-231	Single Stage Regulator - Hardnose FF POL Inlet x 3/8" FNPT Outlet - 90° Vent		90°



SINGLE STAGE

PRESSURE REDUCING

The **MEGR-1912 Series** regulators are direct-operated, spring-loaded models designed for use in a variety of service and industrial applications. These regulators have limited-capacity internal relief across the diaphragm to help minimize over pressurization.

The **MEGR-1912 Series** with capacity ratings of less than 320,000 BTU/hr (129 scfh), are often used on small portable outdoor appliances.

Underwriters Laboratories requires horizontally mounted regulators to be installed with vent opening protection to prevent blockage by freezing rain.

SPECIFICATIONS

Type: Single Stage

Max. Inlet Pressure: 250 PSI

Vent Screen: Monel Gasket: CGR 2750

Relief Valve: Brass and Zinc

Control and Relief Valve Spring: Plated Steel

Diaphragm Assembly: Nitrile (NBR) with Zinc disk

Spring Case: Die Cast - Zinc Spring Seat: Plated Steel Diaphragm Plate: Plated Steel

Body Material / Lower Casting: Die Cast - Zinc

Temperature Range: -20° to 170° F **Approximate Weight:** 1.3 lbs.



MEGR-1912 Series

Part No.	Inlet x Outlet Connection Style	Orifice Sizes, Inches (mm)	Outlet Pressure Setting	Outlet Pressure Ranges, Inches W.C. (mbar)	Vent Orientation	BTU/H LPG @ 100 PSI Inlet
MEGR-1912/101*	1/4" x 3/8" FNPT	0.073 (1,8)	11-inches w.c. (27 mbar)	9.25 to 13 (23 to 32)	Over Outlet	242,953
MEGR-1912/104*	1/4" x 1/4" FNPT	0.073 (1,8)	11-inches w.c. (27 mbar)	9.25 to 13 (23 to 32)	Over Outlet	242,953
MEGR-1912/109	1/4" x 3/8" FNPT	0.073 (1,8)	7-inches w.c. (17 mbar)	5 to 10 (12 to 25)	Over Outlet	242,953
MEGR-1912/197	1/4" x 3/8" FNPT	0.094 (2,4)	20-inches w.c. (50 mbar)	12 to 24 (30 to 60)	Over Outlet	313,488
MEGR-1912H/108*	1/4" x 3/8" FNPT	0.094 (2,4)	1.5 PSI (103 mbar)	0.8 to 2.7 psi (34 to 186 mbar)	Over Outlet	297,814
MEGR-1912H/520*	1/4" x 1/4" FNPT	0.094 (2,4)	3.5 PSI (241 mbar)	2.7 to 5 psi (186 to 345 mbar)	Over Outlet	

NOTE: Other configurations and materials available upon request



HIGH PRESSURE

The **MEGR-130** series fixed high pressure single stage regulators are designed to provide an economical solution for pounds to pounds service applications. The MEGR-130 can be used to regulate air as well as LP gas. Regulators must be installed in compliance with federal, state or local codes or laws in accordance with NFPA 58.



MEGR-130-30 Pre-Set at 30 PSIG

MADE IN USA



Non-Adjustable Configurations						
Part No.	Description					
MEGR-130-05	Compact High Pressure Fixed Reg 5 PSI - 1/4" FNPT Inlet/Outlet					
MEGR-130-10	Compact High Pressure Fixed Reg 10 PSI - 1/4" FNPT Inlet/Outlet					
MEGR-130-20	Compact High Pressure Fixed Reg 20 PSI - 1/4" FNPT Inlet/Outlet					
MEGR-130-30	Compact High Pressure Fixed Reg 30 PSI - 1/4" FNPT Inlet/Outlet					
MEGR-130-50	Compact High Pressure Fixed Reg 50 PSI - 1/4" FNPT Inlet/Outlet					
MEGR-130-80	Compact High Pressure Fixed Reg 80 PSI - 1/4" FNPT Inlet/Outlet					

SPECIFICATIONS

Type: Adjustable or Fixed / PSI

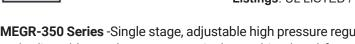
Max. Inlet Pressure: 250 PSIG (17,2 bar)

Inlet Connection: 1/4" FNPT
Outlet Connection: 1/4" FNPT
Orifice Diameter: 0.0625"
Exterior Finish: Red Anodized

Diaphragm: Fabric Reinforced Buna N **Bonnet/Body Material**: Die Cast Zinc

BTU / H Capacity: 1,200,000 BTU/H @ 40 PSI

Listings: UL LISTED / UL 144



MEGR-350 Series -Single stage, adjustable high pressure regulator. The body and bonnet of both the fixed and adjustable regulators are precisely machined and feature a crimped design and fabric reinforced rubber diaphragm creating a positive seal for leak-free performance.

MEGR-360 with the Type I (QCC) is designed specifically for appliances such as turkey fryers, fish fryers, camp stoves and torch applications that require pounds to pounds pressure instead of inches water column. These regulators will meet or exceed most requirements on a specific outlet setting (0-10 PSI) depending on the application.



MEGR-350 Adjustable 0-10 PSIG

Adjustable Configurations					
Part No.	Description				
MEGR-350	Compact High Press. Adjustable Reg 0-10 PSI - 1/4" FNPT Inlet/Outlet				
MEGR-350-20	Compact High Press. Adjustable Reg 0-20 PSI - 1/4" FNPT Inlet/Outlet				
MEGR-350-30	Compact High Press. Adjustable Reg 0-30 PSI - 1/4" FNPT Inlet/Outlet				
MEGR-351	Compact High Pressure Adjustable Reg 0-10 PSI - Full Flow POL x 1/4" FNPT				
MEGR-360	Compact High Pressure Adjustable Reg 0-10 PSI - Black F. QCC x 1/4" FNPT				

NOTE: Not designed to provide 100% shutoff of flow



The **MEGR-6120 Series** are UL listed high-pressure regulators that meet a variety of applications for liquid or vapor service. The compact body design makes these regulators particularly useful in installations with space limitations. The basic MEGR-6120 Series regulators come equipped with a handwheel adjustment. The non-adjustable ME6121 Series provides a tamper-resistant spring case and one of seven fixed set points: 5, 10, 20, 30, 40, 50, or 60 PSI.

The MEGR-6120 & MEGR-6121 Series are UL listed as high pressure, non-relief regulators. Both MEGR-6120 & MEGR-6121 Series regulators contain brass materials that are <u>not</u> compatible with anhydrous ammonia service.

SPECIFICATIONS

Type: Adjustable or Fixed / PSI

Max. Inlet Pressure: 250 PSI (17, 2 bar)

Inlet Connection: 1/4" FNPT Outlet Connection: 1/4" FNPT

Gauge Port: 1/4" FNPT

Exterior Finish: Red Wet Coat

Diaphragm: Fabric Reinforced Buna N **Body / Bonnet Material**: Die Cast Aluminum

Liquid Capacity: 3-5 GPH **Listings:** UL LISTED / UL 144



Adjustable Configurations						
Part No. Description						
MEGR-6120-30	High Pressure Adjustable Reg 1-30 PSI - 1/4" FNPT Inlet/Outlet					
MEGR-6120-60	High Pressure Adjustable Reg 1-60 PSI - 1/4" FNPT Inlet/Outlet					
MEGR-6120-100	High Pressure Adjustable Reg 1-100 PSI - 1/4" FNPT Inlet/Outlet					

CAPACITIES: BTU/H LPG (VAPOR)						
Outlet Set Point	Inlet Pressure	BTU / HR				
15 PSI	50 PSI	850,000				
15 PSI	100 PSI	1,700,000				
15 PSI	150 PSI	2,500,000				
20 PSI	50 PSI	900,000				
20 PSI	100 PSI	1,800,000				
40 PSI	100 PSI	1,500,000				
40 PSI	150 PSI	2,000,000				
50 PSI	100 PSI	1,300,000				
50 PSI	150 PSI	1,800,000				
50 PSI	200 PSI	2,300,000				

Approximate BTU/H vapor capacities taking 10-20% droop into consideration

Note: Side Outlet Connection Style (Plugged): 1/4" MNPT, pressure gauge (MEJ500 Series) can be installed



Non-Adjustable Configurations						
Part No.	Description					
MEGR-6121-05	High Pressure Fixed Reg 5PSI - 1/4" FNPT Inlet/Outlet					
MEGR-6121-10	High Pressure Fixed Reg 10PSI - 1/4" FNPT Inlet/Outlet					
MEGR-6121-20	High Pressure Fixed Reg 20PSI - 1/4" FNPT Inlet/Outlet					
MEGR-6121-30	High Pressure Fixed Reg 30PSI - 1/4" FNPT Inlet/Outlet					
MEGR-6121-40	High Pressure Fixed Reg 40PSI - 1/4" FNPT Inlet/Outlet					
MEGR-6121-50	High Pressure Fixed Reg 50PSI - 1/4" FNPT Inlet/Outlet					
MEGR-6121-60	High Pressure Fixed Reg 60PSI - 1/4" FNPT Inlet/Outlet					



HIGH PRESSURE

The **MEGR-164 Series** adjustable high-pressure regulators offer a wide selection of available pressure ranges. High pressure regulators are typically used to reduce tank pressure to an intermediate pressure for use by another regulator. They may be used as high pressure regulators on distribution systems when used in conjunction with first-stage downstream regulators.

When equipped with an integral relief valve (MEGR-164SR Series), the regulator may be used as a final-stage regulator on high pressure systems. It may also be used as a first-stage regulator when set at 10 PSIG (0,69 bar) or less. The 1/4"-inch FNPT tapped side outlet can be used to install a pressure gauge or a hydrostatic relief valve. This series contains brass materials that are <u>not</u> compatible with anhydrous ammonia service.

SPECIFICATIONS

Type: Adjustable/ PSI

Max. Inlet Pressure: 250 PSI

Inlet Connection: 1/2" FNPT or 3/4" FNPT Outlet Connection: 1/2" FNPT or 3/4" FNPT

Exterior Finish: Gray Urethane

Regulator Spring: Steel

Stem Guide/Disk Holder: Stainless Steel
Diaphragm: Fabric Reinforced Nitrile (NBR)
Bonnet/Body Material: Cast Aluminum

Vent: Non-Relieving

Operating Temperature Range: -40° to 200° F

Listings: UL LISTED / UL 252



MEGR-164 Series

Part No.	Description	Outlet Pressure Setting, PSIG	Outlet Adjustment Range, PSIG	BTU/H * LPG @ 60 PSI Inlet	BTU/H * LPG @ 100 PSI Inlet
MEGR-164/33		10	0-30	6,098,000	6,800,000
MEGR-164/35	1/2" FNPT x 1/2" FNPT	20	0-30	6,400,000	8,335,000
MEGR-164/36	Adjustable High Pressure Regulator	40	0-60	6,100,000	9,145,000
MEGR-164/222	-	50	0-125	4,900,000	7,225,000
MEGR-164SR/21	1/2" FNPT x 1/2" FNPT	10	0-15	4,675,000	7,825,000
MEGR-164SR/22	Adjustable High Pressure Regulator	15	0-30	3,050,000	4,125,000
MEGR-164SR/23	w/ Internal Relief Valve	20	0-30	3,405,000	4,755,000
MEGR-164-6/33		10	0-30	9,150,000	10,875,000
MEGR-164-6/35	3/4" FNPT x 3/4" FNPT	20	0-30	10,105,000	12,400,000
MEGR-164-6/36	Adjustable High Pressure Regulator	40	0-60	9,960,000	13,415,000
MEGR-164-6/222		50	35-100	4,575,000	11,890,000
* BTU/H Capacity @ 2	0% Droop				

RECOMMENDED TO USE WITH EXTERNAL PRESSURE RELIEF DEVICE SUCH AS MEGR-1290 SERIES



HIGH PRESSURE INDUSTRIAL

HIGH TEMPERATURE

The MEGR-2104/MEGR-2106 Series is a highly reliable and accurate adjustable high-pressure regulator designed to offer a wide selection of available pressure ranges for LPG and NH3 applications. With models designed to reduce container pressure to between 3 PSI-125 PSI coupled with the high BTU delivery capacity, this regulator series is perfect for a wide range of high demand industrial/commercial LPG applications such as temporary heat, grain drying, asphalt heaters, agriculture and manufacturing process applications along with alternate trim construction models for industrial NH3 Applications.

All models feature a convenient factory plugged ¼"FNPT tapped auxiliary port allowing for easy installation of a pressure gauge or test port. Models available with three different seal trim levels for LPG, NH3 and High temperature applications:

Nitrile - Standard LPG Service (-40° - 170°F.)

FKM - High Temperature LPG Service (-40° - 300°F.)

NBR/PTFE - NH3 Service (-40° - 170°F.)



SPECIFICATIONS

Type: Adjustable/ PSI

Max. Inlet Pressure: 250 PSI

Inlet Connection: 1/2", 3/4" or 1" FNPT Outlet Connection: 1/2", 3/4" or 1" FNPT

Exterior Body Finish: Red Urethane: Standard/High Temp

Models; Green Urethane: NH3 Models; Body Exterior Finish: Gray Urethane Regulator Spring: Steel / Stainless Steel Stem Guide/Disk Holder: Stainless Steel

Diaphragm: Fabric Reinforced Nitrile (NBR) for standard, FKM

for High Temp., NBR with PTFE for NH3 **Bonnet/Body Material**: Die Cast Aluminum

Vent: Non-Relieving Listings: CSA Listed

Part No.	Service	Inlet & Outlet Connections	Recommended Delivery Pressure Range (PSIG)	Capacity determined @ set pressure of PSIG*	Flow Capacity**	
MEGR-2104NL/4			3-30	20	11,000,000 BTU/hr. LPG	
MEGR-2104NM/4	LP-Gas		25-50	30	14,000,000 BTU/hr. LPG	
MEGR-2104NH/4			45-125	60	14,500,000 BTU/hr. LPG	
MEGR-2104VL/4	LP-Gas	1 /0" ENDT	3-30	20	11,000,000 BTU/hr. LPG	
MEGR-2104VM/4	(High Temp)	1/2" FNPT	25-30	30	14,000,000 BTU/hr. LPG	
MEGR-2104TL/4			3-25	20	7,000CFH NH3	
MEGR-2104TM/4	NH ₃ ***		20-50	30	8,000 CFH NH3	
MEGR-2104TH/4			45-125	60	9,300 CFH NH3	
MEGR-2106NL/6			3-30	20	11,000,000 BTU/hr. LPG	
MEGR-2106NM/6	LP-Gas	LP-Gas		25-50	30	14,000,000 BTU/hr. LPG
MEGR-2106NH/6			45-125	60	14,500,000 BTU/hr. LPG	
MEGR-2106VL/6	LP-Gas	3/4" FNPT	3-30	20	11,000,000 BTU/hr. LPG	
MEGR-2106VM/6	(High Temp)	3/4 FINE I	25-50	30	14,000,000 BTU/hr. LPG	
MEGR-2106TL/6			3-25	20	7,700 CFH NH3	
MEGR-2106TM/6	NH ₃ ***		20-50	30	7,700 CFH NH3	
MEGR-2106TH/6			45-125	60	10,000 CFH NH3	
MEGR-2106NL/8			3-30	20	11,000,000 BTU/hr. LPG	
MEGR-2106NM/8	LP-Gas		25-50	30	14,000,000 BTU/hr. LPG	
MEGR-2106NH/8		1" FNPT	45-125	60	14,500,000 BTU/hr. LPG	
MEGR-2106VL/8	LP-Gas		3-30	20	11,000,000 BTU/hr. LPG	
MEGR-2106VM /8	(High Temp)		25-50	30	14,000,000 BTU/hr. LPG	

^{*} Set pressure is established with 100 PSIG inlet pressure and a flow of 500,000 BTU/hr. propane for LPG service and 180 CFH NH₃



 $^{^{\}star\star}$ Capacity determined at 100 PSIG inlet, set pressure note on chart at 20% droop

^{***} Not CSA Listed

HIGH PRESSURE

The **MEGR-11301F** is a reliable and accurate regulator making it ideal for numerous high pressure applications. This multi-purpose regulator can be used as a pilot supply or pressure-loading regulator where high pressure operating medium must be reduced for use by gas regulator pilots or pressure-loaded regulators. Its rugged design and multiple outlet ports offer versatility for a wide variety of applications.

SPECIFICATIONS

Type: Adjustable / PSI

Max. Inlet Pressure: 5500 PSIG
Inlet Connection: 1/4" FNPT (1 Port)
Outlet Connection: 1/4" FNPT (3 Ports)

Exterior Finish: Brass

Bonnet / Body Material: Brass **Bottom Cap and Spring Case**: Brass

Gasket: Nitrile (NBR)

Valve Spring: Stainless Steel Diaphragm: Stainless Steel

Valve Disks: Nylon

Vent: 4 Holes (5/32" each) **Temp. Range**: -40° F. / 225° F.



Part No. Description		Inlet (1 Port)/ Outlet (3 Ports)	Outlet Pressure Range (PSIG)
MEGR-11301F	High Pressure Regulator	1/4" FNPT	0-120

LIQUID BACKPRESSURE/RELIEF VALVE

The **MEGR-198H Series**, liquid service valves are direct-operated relief valves for use on relief and backpressure applications involving large LP-Gas pumping systems and vaporizers. Internal pressure registration eliminates the need for a control line.

SPECIFICATIONS

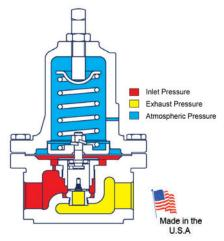
Type: Adjustable / PSI

Orifice Material: Stainless Steel
Max. Inlet Pressure: 300 PSIG
Regulator Spring: Plated Steel
O-Ring Seat: Nitrile (NBR)

Exterior Finish: Gray Powder Coat

Diaphragm: Stainless Steel
Body Material / Spring Case: Iron





Part No.	Inlet/Outlet	Relief Pressure Setting		Relief Capabilities GPM/LPG 10 PSI Over 50 PSI Over		
	Size	PSIG (BAR)	Outlet Range PSIG (BAR)	10 PSI Over Set P oint	50 PSI Over Set Point	
MEGR-198H-22	3/4" FNPT	100 (6.9)	70 to 140 (4.8 to 9.7)	49	93	
MEGR-198H-30	1" FNPT	100 (6.9)	70 to 140 (4.8 to 9.7)	49	93	
MEGR-198H-31	1" FNPT	175	130-200	52	109	



COMMERCIAL / INDUSTRIAL

FIRST STAGE / HIGH PRESSURE

The MEGR-1627 Series commercial/industrial regulator is a large capacity, high pressure unit for use in conjunction with MEGR-CS1200 or MEGR-S1202 Series regulators. It can also be used on final-stage (PSI to PSI) service. The diaphragm case and/or regulator body on the MEGR-1627 Series can be rotated in any of four positions to allow installation in locations with limited space. Available with a monitor or integral relief valve. The MEGR-1627 Series is perfectly suited for jurisdictional systems, grain dryers, direct fired vaporizers or other high capacity service applications.

The MEGR-1630 Series First Stage / Industrial regulators are large capacity, high pressure units for use in conjunction with MEGR-S1202 Series regulators. They can also be used on final stage (pounds-to-pounds) service. These regulators are best suited for industrial applications where high flow capacity is required.

SPECIFICATIONS

Type: Adjustable / PSI

Orifice Diameter: 3/8" or 1/2"
Orifice Material: Aluminum
Max. Inlet Pressure: 250 PSI
Regulator Spring: Steel

Stem Guide / Disk Holder: Stainless Steel

Valve Stem: Steel

Exterior Finish: Grey Powder Coat

Diaphragm: Fabric Reinforced Nitrile (NBR)

Bonnet Cap & Housing/Body Material: Cast Aluminum/ Iron

Temp. Range: -20° F. / 180° F.

Listings: Select models are UL Listed / UL 144



MEGR-1627 Series

Part No.	Description	Inlet/Outlet	Orifice	PSIG Outlet Set Point	PSIG Outlet Range	BTU/H LPG @ 100 PSI Inlet	BTU/H LPG @ 20 PSI Inlet
MEGR-1627/497		1" FNPT	1/2"	20	15-40	36,600,000	6,050,000
MEGR-1627/576	First Stage	2" FNPT	1/2"	10	5-20	45,000,000	6,003,000
MEGR-1627/5810*	High Pressure	3/4" FNPT	3/8"	10	5-20	11,700,000	4,700,000
MEGR-1627/6210*	Regulator	3/4" FNPT	1/2"	10	5-20	12,400,000	6,700,000
MEGR-1627/7710		1" FNPT	1/2"	10	5-20	25,100,000	6,900,000
MEGR-1627B/7710*	First Stage High Pressure - Perpendicular Body	1" FNPT	1/2"	10	5-20	25,100,000	6,900,000
MEGR-1627M/267	First Stage High Pressure	2" FNPT	1/2"	10	5-20	36,100,000	6,003,000
MEGR-1627M/471	Regulator - w/ Monitor	1" FNPT	1/2"	10	5-20	25,100,000	6,900,000
MEGR-1627R/113	First Stage High Pressure w/ Relief	3/4" FNPT	3/8"	10	5-20	9,800,000	4,200,000
MEGR-1627V/5810	First Stage High Pressure	3/4" FNPT	3/8"	10	5-20	11,700,000	4,700,000
MEGR-1627V/7710	- FKM construction **	1" FNPT	1/2"	10	5-20	25,100,000	6,900,000

^{*} UL Listed / UL 144

^{**} For high temperature applications such as vaporizers

Part No.	Description	Inlet/Outlet	Orifice	PSIG Outlet Set Point	Outlet PSIG Range	*SCFH/ HR LPG	BTU/H LPG @ 100 PSI Inlet	BTU/H LPG @ 20 PSI Inlet
MEGR-1630-104/78	First Stage Regulator	2" FNPT	1/2"	10	8-20	18,900	47,000,000	7,700,000

Note: Other configurations and materials may be available upon request.



COMMERCIAL / INDUSTRIAL

SECOND STAGE / LOW PRESSURE

The MEGR-S1202/MEGR-CS1200 Series commercial/industrial regulators are large capacity, low pressure second stage units for installation at schools, bakeries, and similar applications. They contain a limited capacity internal relief valve and can be used in conjunction with either MEGR-1627 Series or MEGR-1630 Series high-pressure regulators.

For high capacity installations, the MEGR-1289H Series relief valve is required to be installed in the downstream system.

MEGR-1HSRL Series: Offers a full size high capacity light commercial type regulator with an adjustment range from 6-14" WC (factory set @ 11" WC), a heavy duty cast iron body with a universal body to bonnet union for fast relocation of inlet to outlet vent location. These light commercial second stage regulators are used to reduce outlet pressures from first stage regulators (normally 10 PSI) to 11" WC.

SPECIFICATIONS

Type: Adjustable / Inches WC or PSI **Orifice Diameter**: 3/8", 5/16", 1/2" or 1"

Max. Inlet Pressure: 25 PSIG Body Material: Cast Iron Regulator Spring: Music Wire

Spring Case/ Stem Guide/ Disk Holder: Aluminum

Disk/ Diaphragm and O-Ring: Fabric Reinforced Nitrile (NBR)

Closing Cap Gasket: Neoprene







Part No.	Description	Inlet/Outlet Connection Style	Orifice	Oulet Pressure Range	Oulet Pressure Setting	Maximum Operating Inlet Pressure	BTU/H LPG @ 25 PSI Inlet	BTU/H LPG @ 10 PSI Inlet
MEGR-1HSRL-BFC		3/4" FNPT	3/8"	6-14" WC	11" WC	40 PSIG	1	2,000,000
MEGR-1HSRL-CFC		1" FNPT	3/8"	6-14" WC	11" WC	40 PSIG	-	2,500,000
MEGR-CS1200IR6EC1		3/4" FNPT	1/2"	6-14" WC	11" WC		2,100,000	1,600,000
MEGR-CS1200IR6EC3	Second	1" FNPT	1/2"	6-14" WC	11" WC		2,500,000	1,900,000
MEGR-CS1200IR6EC6	Stage Low	1-1/4" FNPT	1/2"	6-14" WC	11" WC		3,100,000	2,800,000
MEGR-CS1200IR7EC1	Pressure	3/4" FNPT	5/16"	6-14" WC	7" WC	25 PSIG	*1,250,000	*985,000
MEGR-CS1200IR7EC3	Regulator	1" FNPT	5/16"	6-14" WC	7" WC	23 7316	*1,620,000	*1,525,000
MEGR-S1202G-BNC		1-1/2" FNPT	1"	9 - 18" WC	11" WC		14,700,000	10,800,000
MEGR-S1202G-CNC		2" FNPT	1"	9 - 18" WC	11" WC		30,000,000	23,000,000
MEGR-S1202H-CNK		2" FNPT	1"	1.5-3.25 PSI	2 PSI		22,200,000	10,300,000

Note: Other configurations and materials available upon request. WC = Water Column



^{*} Flow Rates listed in BTU Natural Gas

SECOND STAGE

The MEGR-1133 Series Pressure Regulator: Manual, direct acting, self-operating, spring loaded, adjustable regulator. It is used in applications where pressure reduction is required. The regulator will reduce the risk of "shock" from abrupt changes of downstream conditions. This can help prevent safety equipment from shutting an operation down. The MEGR-1133 is equipped with external pressure registration; an external control line is needed to connect the output pressure port with the diaphragm chamber. The MEGR-1133 utilizes a balance diaphragm to reduce the effects of supply pressure changes on the output pressure. The external pressure registration of the standard MEGR-1133 also allows it to be used as a monitor regulator.

SPECIFICATIONS

Maximum Operating Inlet: 60 PSIG Maximum Emergency Inlet: 125 PSIG

Maximum Operating Outlet: MEGR-1133L - 2 PSIG MEGR-1133H - 10 PSIG End Connections: 2" NPT

Temperature Range: -40°F to 200°F

MATERIALS OF CONTRUCTION

Body: Iron

Bonnet: Aluminum
Orifice: Aluminum
Regulator Spring: Steel

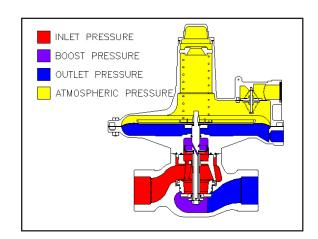
Stem Guide/Disk Holder: Aluminum

Valve Stem: Aluminum

Diaphragm: Fabric Reinforced Nitrile (NBR)

Exterior Finish: Gray Powder Coat





Part No.	Description	Inlet/Outlet	Orifice	Range of Adjustment	Outlet Set Point	BTU/H LPG @ 10 PSI Inlet	BTU/H LPG @ 20 PSI Inlet
MEGR-1133H-2	Second Stage Regulator	2" FNPT	2"	2-5 PSI	2 PSI	27,405,000	52,700,000
MEGR-1133H-3	Second Stage Regulator	2" FNPT	2"	5-10 PSI	5 PSI	22,300,000	41,600,000
MEGR-1133L-4	Second Stage Regulator	2" FNPT	2"	8.5"-18" WC	14" WC	45,600,000	77,100,000
MEGR-1133L-6	Second Stage Regulator	2" FNPT	2"	.75-2 PSI	2 PSI	46,700,000	77,100,000

Note: Other configurations and materials may be available upon request.



VAPOR BACKPRESSURE / RELIEF VALVES

Available in settings ranging between 1 to 75 PSIG for the 3/4" & 1" models and 7"WC to 15 PSI for the 2" models. The **MEGR-1289H Series** relief valve is a throttling relief valve used downstream of pressure regulators to protect the downstream system from overpressure. A smooth throttling action minimizes pressure surges in the system during emergency operation.

This unit features a pilot tube booster to achieve the highest possible relief capacity with a minimum buildup of system pressure.

The MEGR-1289H Series relief valve is installed between large second stage regulators and the burner to provide high capacity relief. They are ideal for low pressure settings due to the increased sensitivity provided by the large diaphragm area. Suitable as a pressure high capacity relief device when installed between a first and second stage regulator.

SPECIFICATIONS

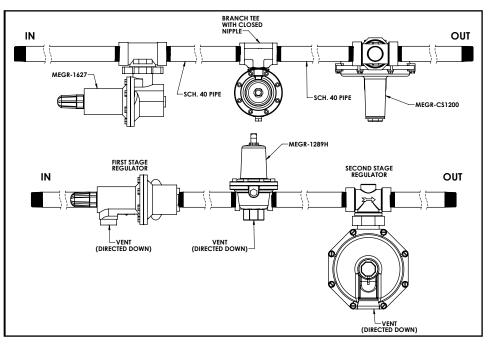
Type: Adjustable / Inches WC or PSI

Max. Inlet Pressure: 100 PSIG (1" Body)
25 PSIG (2" Body)

Spring: Plated Steel

Exterior Finish: Gray Powder Coat

Diaphragm: Fabric Reinforced Nitrile (NBR)
Bonnet/Body Material: 1" - All Aluminum
2" - Aluminum Bonnet / Iron Body





Part No.	Description	Inlet/ Outlet	Max. Inlet PSIG	Set Point	Set Point Range	SCFH / Propane
MEGR-1289H/1	Back Pressure Regulator/ Relief Valve	2" FNPT	25	9" WC	7-18" WC	55,000
MEGR-1289H/2	Back Pressure Regulator/ Relief Valve	2" FNPT	25	1 PSIG	.5-2.25 PSIG	55,500
MEGR-1289H/3	Back Pressure Regulator/ Relief Valve	2" FNPT	25	3 PSIG	1.75-7 PSIG	58,000
MEGR-1289H/4	Back Pressure Regulator/ Relief Valve	2" FNPT	25	6 PSIG	4-10 PSIG	58,500
MEGR-1289H/5	Back Pressure Regulator/ Relief Valve	2" FNPT	25	12 PSIG	10-15 PSIG	61,000
MEGR-1289H/41	Back Pressure Regulator/ Relief Valve	1" FNPT	100	2 PSIG	1-4.5 PSIG	45,500
MEGR-1289H/42	Back Pressure Regulator/ Relief Valve	1" FNPT	100	8 PSIG	4-15 PSIG	46,000
MEGR-1289H/43	Back Pressure Regulator/ Relief Valve	1" FNPT	100	15 PSIG	10-20 PSIG	48,000
MEGR-1289H/49	Back Pressure Regulator/ Relief Valve	1" FNPT	100	25 PSIG	15-50 PSIG	49,000
MEGR-1289HH-1	Back Pressure Regulator/ Relief Valve	1" FNPT	100	50 PSIG	45-75 PSIG	50,000
MEGR-1290H/43	Back Pressure Regulator/ Relief Valve	3/4" FNPT X 1" FNPT	100	15 PSIG	10-20 PSIG	40,000
MEGR-1290H/49	Back Pressure Regulator/ Relief Valve	3/4" FNPT X 1" FNPT	100	25 PSIG	15-50 PSIG	50,000

Note: Other configurations and materials may be available upon request.



COMMERCIAL/INDUSTRIAL

PILOT OPERATED

The **MEGR-199 Series Industrial Regulators:** Large capacity, pilot operated, low or high pressure units for use in applications with loads demanding up to 75,000,000 BTU/H capacity. These regulators are best suited for industrial applications where high flow capacity and a downstream monitor control line can be applied. The MEGR-199 series provides exceptional downstream control while operating at very high capacities with minimal droop under varying flow and inlet pressures.

SPECIFICATIONS

Type: Adjustable/PSI/WC

Max. Inlet Pressure: 150-300 PSI Exterior Finish: Gray Powder Coat

Orifice Size: 7/8" or 1-1/8"
Orifice Material: Stainless Steel

Regulator Spring: Steel Diaphragm Plate: Steel

Diaphragm: Fabric Reinforced Nitrile (NBR)

Body Material: Iron

Bonnet Cap & Bonnet: Iron



Part No.	Description	Inlet/ Outlet	Max. Pres- sure	Orifice	Range of Adjustment	Outlet Set Point	BTU/H LPG @ 20 PSI Inlet ⁽¹⁾
MEGR-199-501P	Pilot Operated Low Pressure Regulator	2" FNPT	150	1-1/8"	7" WC-2 PSI	1	48,825,000
MEGR-199-503P	Pilot Operated Low Pressure Regulator	2" FNPT	150	1-1/8"	2-10 PSI	10	61,425,000
MEGR-199-504P	Pilot Operated Low Pressure Regulator	2" FNPT	150	1-1/8"	5-15 PSI	15	63,000,000
MEGR-199-510P	Pilot Operated High Pressure Regulator	2" FNPT	250	7/8"	7" WC-2 PSI	1	29,295,000
MEGR-199-511P	Pilot Operated High Pressure Regulator	2" FNPT	250	7/8"	1-5 PSI	5	33,075,000
MEGR-199-512P	Pilot Operated High Pressure Regulator	2" FNPT	250	7/8"	5-15 PSI	15	37,800,000
MEGR-199-513P	Pilot Operated High Pressure Regulator	2" FNPT	250	7/8"	2-10 PSI	10	36,225.000
MEGR-199-515P	Pilot Operated High Pressure Regulator	2" FNPT	250	7/8"	10-20 PSI	20	40,950,000
MEGR-199-903P	Pilot Operated High Pressure Regulator	2" FNPT	250	7/8"	10-65 PSI	30	44,100,000
MEGR-199-502PH	Pilot Operated High Pressure Regulator	2" FNPT	300	1-1/8"	1-5 PSI	5	55,125,000
MEGR-199-503PH	Pilot Operated High Pressure Regulator	2" FNPT	300	1-1/8"	2-10 PSI	10	61,425,000
MEGR-199-504PH	Pilot Operated High Pressure Regulator	2" FNPT	300	1-1/8"	5-15 PSI	15	63,000,000
MEGR-199-505PH	Pilot Operated High Pressure Regulator	2" FNPT	300	1-1/8"	10-20 PSI	20	67,725,000
MEGR-199-901PH	Pilot Operated High Pressure Regulator	2" FNPT	300	1-1/8"	10-65 PSI	30	74,025,000
MEGR-199M-504PH	Monitor Pilot Operated High Pressure Regulator	2" FNPT	300	1-1/8"	5-15 PSI	15	42,650,000
MEGR-199M-505PH	Monitor Pilot Operated High Pressure Regulator	2" FNPT	300	1-1/8"	10-20 PSI	20	67,725,000
MEGR-199M-901PH	Monitor Pilot Operated High Pressure Regulator	2" FNPT	300	1-1/8"	10-65 PSI	30	74,025,000

⁽¹⁾ Capacity based on inlet pressures 20 PSIG greater than outlet pressure set point and 20% droop.



COMMERCIAL/INDUSTRIAL OPTIONS

			MEGR-1627 Series Fi	rst Stage Regulator	Options Chart	
Base	Re	lief/Monitor	Body Options	Orifice	Adjustment Range	Spring
P/N	Code	Description	Description	Size	Description	Color
MEGR-1627	M	Monitor	3/4"FNPT	1/8"	5-20PSI	Yellow
	R	Token Relief	1"FNPT	3/16"	15-40PSI	Green
	-	Non-Relieving	2"FNPT	1/4"	10-95PSI	Blue
				3/8"	70-150PSI	Red
				1/2"		

Base		Pressure	Body Options	Adjustment Range
P/N	Code	Description	Description	Description
MEGR-1289	Н	High	1"FNPT	7-18"WC*
	L	Low	2"FNPT	10-14"WC**
				.5-2.25PSI*
MEGR-1290	Н	High	3/4"FNPT	1.75-7PSI*
	L	Low	-	4-10PSI*
				10-15PSI*
				1-4.5PSI**
				4-15PSI**
Note - Availal	ble In 2'	Body Only.		10-20PSI**
* Note - Availa	able in 3	3/4" or 1" Body	Only.	15-50PSI**
** Note - Avai	lable in	3/4" or 1" HH B	ody Only.	45-75PSI***

MEGR-1HSRL	Series	House Service	Regulator P/N Configurator Chart					
Base	Вс	dy Options	0	rifice	Adjustment Range			
P/N	Code	Description	Code	Size	Code	Description		
MEGR-1HSRL	В	3/4"FNPT	С	1/8"	Α	3.5-6.5"WC		
	С	1"FNPT	D	3/16"	В	5-8.5"WC		
	B/C	3/4 x 1"FNPT	Е	1/4"	С	6-14"WC		
			F	3/8"	D	12-33"WC		
			G	1/2"	E	.5-2PSI		
					F	.5-3PSI		

Base	Sensing		F	Relief	Orifice		Adjustment Range		Body Options	
P/N	Code	Description	Code	Description	Code	Size	Code	Description	Code	Description
MEGR-CS1200	- 1	Internal	R	Internal	1	1/8"	Α	3.5-6.5"WC	C1	3/4"FNPT
					2	3/16"	С	5-8.5"WC	C3	1"FNPT
					3	1/4"	E	6-14"WC	C6	1-1/4"FNPT
					7	5/16"	F	12-33"WC		· •
					5	3/8"	G	.5-2PSI		
					6	1/2"	Н	.5-3PSI		
					8	5/8"	ı	2-5PSI		

Base		Pressure	Body Options		Orifice		Adjustr		
P/N	Code	Description	Code	Description	Code	Size	Code	Description	Color
ЛEGR-S1202	G	Low	В	1-1/2"FNPT	J	1/4"	Α	3.5-6.5"WC	Red
	Н	High	С	2"FNPT	K	3/8"	В	5-9"WC	Black
					L	1/2"	С	8.5-18"WC	White
				[М	3/4"	D	14-30"WC	Green
					N	1"	J *	1-2PSI	Blue
				ſ	0	1-3/16"	K *	1.5-3.25PSI	Orange
				-			L *	2-5PSI	Yellow
							M *	2-5.5PSI	Green

^{*} Note - Only Available In High Pressure Body Construction

Base		Pressure Body Options		Adjustment Range
P/N	Code	Description	Description	Description
MEGR-1133	Н	High	2"FNPT	2-4"WC
	L	Low		3.5-6"WC
				5-9"WC
				8.5-18"WC
				14-28"WC
				.75-2PSI
				1.5-3.25PSI*
		2-5PSI*		
Note - Only	5-10PSI*			

Base	Monitor		Body Options	Pr	essure	Orifice	Adjustment Range
P/N	Code	Description	Description	Code	Description	Size	Description
MEGR-199	M	Monitor	2"FNPT	Р	250PSI	1/2"	3-12"WC
	-	Standard		PH	300PSI	5/8"	1-5PSI
						3/4"	2-10PSI
						7/8"	5-15PSI
						1-1/8"	10-20PSI
lote - Only A	vailable	in PH Body Confi	guration	48			10-65PSI*



VALVE SAFETY WARNING

Marshall Excelsior Company (MEC) would like to provide you with information regarding the hazards associated with Liquefied Petroleum Gas (LPG) and anhydrous ammonia (NH3) equipment. All MEC products must be installed and maintained in accordance with NFPA 58 "Liquefied Petroleum Gas Code", NFPA 59 "Utility LP-Gas Plant Code" for LPG, and ANSI Standard K61.1 for NH3, as well as all other applicable state, federal and local requirements. In the interest of safety, all persons employed in handling LPG and NH3 must be trained in proper handling and operating procedures.

MEC products are mechanical devices that are subject to wear, contaminants, corrosion, and aging of components made of materials such as rubber and metal. Over time these devices will eventually become inoperative. The safe service life of these products is affected by the environment and conditions of use that they are subjected to. MEC products have a long record of quality and service, so managers and service personnel must keep in mind the hazards that can arise from using aging devices that have outlived their safe service life.

!!! WARNING !!!

Contact with, or inhalation of liquid propane, anhydrous ammonia, and their vapors can cause serious injury and death! NH3 and LPG must be released outdoors in air currents that will ensure dispersion to prevent exposure to people and livestock and in accordance with local regulations. LPG must be kept far enough from open flame or other sources of ignition to prevent fire or explosion! LPG vapor is heavier than air and will not disperse or evaporate rapidly if released in still air! An abundant supply of clean water must be readily available and easily accessible as a means of providing IMMEDIATE First Aid treatment for exposure to anhydrous ammonia.



WARNING: These products contain a chemical known to the state of California to cause cancer and birth defects or reproductive harm

!!! CAUTION !!!

- Always wear suitable eye protection, gloves and protective clothing when operating or servicing LPG and NH3 equipment.
- Check seals, seats and Acme threads for wear and damage before use. Repair or replace all defective parts immediately.
- Always completely relieve system or line pressure prior to servicing equipment and plumbing.
- Use a suitable sealant on tapered pipe joints and always pressure test for leaks prior to returning to service.
- Always replace protective dust caps after use.
- To prevent the accidental opening of any valve, never carry or grasp a valve by its hand wheel or handle.
- To prevent accidental discharge, introducing contaminants and premature wear, never intentionally drag or drop a hose end valve.
- Use only the special wrenches designed for making 2-1/4" and 3-1/4" Acme valve connections.
- Regular inspection and maintenance is essential for continued safe operation.

Hose End and Filling Valves

Follow this procedure on every filling application in order to prevent hazardous conditions:

- Check hose end valve and filler valve for foreign materials and, if present, remove with extreme care. If foreign material cannot be safely removed, do not proceed with filling and replace valve.
- Make sure the Acme connector easily spins on by hand.
 Never use hammers or pipe wrenches to tighten Acme connections.
- If a leak is detected when filling is started, immediately stop the operation and follow procedures to correct the leaking condition.
- Before disconnecting a filler valve, close both the filler and hose end valve tightly and vent the trapped gas by (a) using the vent on the hose end valve or (b) slightly loosening coupling nut to vent the gas before disconnecting. Loosen the filler valve very slowly. If the gas does not stop venting, then there is a leak in the filler valve or hose end valve. Do not disconnect the filling connector. Make sure you are familiar with your companies' procedure for handling this hazardous situation and follow it carefully.

Back Checks and Valves with Back Checks

Back checks limit flow to one direction. They are not intended to be a primary shut-off. Always fully close shut-off valves equipped with back checks when not in use.

Excess Flows and Valves with Excess Flows

Excess flows check closed when their rated flow is exceeded. Always fully open a shut-off valve with an excess flow when in use.

Quick Acting Filling Valves

Inspect valves daily to ensure locking mechanism is working properly.

There are developing trends in state legislation and proposed national legislation making the owner of products responsible for replacing products before they outlive their safe service life. LP-Gas dealers should be aware of such legislation as it affects them.

The contents of this publication are for informational purposes only. While every effort has been made to ensure accuracy, these contents are not to be construed as warranties or guarantees, expressed or implied, regarding the products or services described herein or for their use or applicability.

Marshall Excelsior Co. reserves the right to modify or improve the designs or specifications of such products at any time without notice.

The MEC™ logo is the trademark of Marshall Excelsior Co.



EXCELA-WYND™ HOSE REEL

The new ME9000 Series Excela-Wynd Hose Reel provides increased delivery efficiency and safety while reducing down time, comp. claim injuries and driver fatigue. Other advantages include:


FEATURES _

MADE IN USA

- 17" w x 25" dia. spool
- Holds up to 150' 1" hose
- Auto-wind hose return system
- Variable Speed Controller maintains consistent walking speed
- Adjustable speed to suit driver preference or seasonal conditions
- Auto-push feature takes the starting hose pull effort off the driver
- Premium construction & materials for increased service life and minimal downtime
- Gimbal roller assembly significantly reduces pulling effort, even on hard 90° side pulls
- Internal gear drive eliminates chain
- Designed for minimal maintenance & ease of serviceability
- Integrated design makes your truck look great!



ME9000LH-17/25 *Excela-Wynd*™ Hose Reel w/ Type "D" *Excela-Flange*™ Inlet



Part No.	Description				
ME9000LH-17/25	Excela-Wynd™ Hose Reel with LH Type "D" Excela-Flange™ Inlet				
Accessories	Accessories Description				
VSC9000*	MEC/BASE Engineering Variable Speed Control System				
ME9000WSDA**	Weather Shield - Diamond Plate Aluminum Bright Polished Finish				
ME9000WSSA**	Weather Shield - Smooth Aluminum Silver Powder Coat Finish				

^{*} Required (included with hose reel purchase)



VSC9000

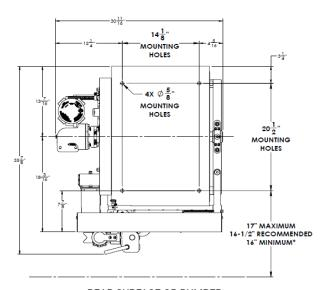


ME9000WSDADiamond Plate Aluminum - Bright Polished Finish



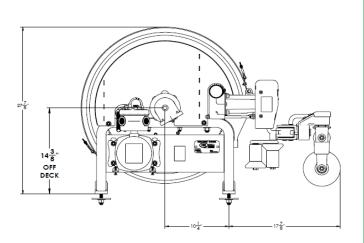
ME9000WSSASmooth Aluminum - Silver Powder Coat Finish

DIMENSIONS: Deck position and mounting specifications:



REAR SURFACE OR BUMPER (DOT CRASH PROECTION PLANE)

^{*} FOR COMPLIANCE WITH TITLE 49CFR, SECTION 178.345-8 (D) ACCIDENT DAMAGE PROTECTION REQUIREMENT (DOT 6" CRASH PROTECTION)






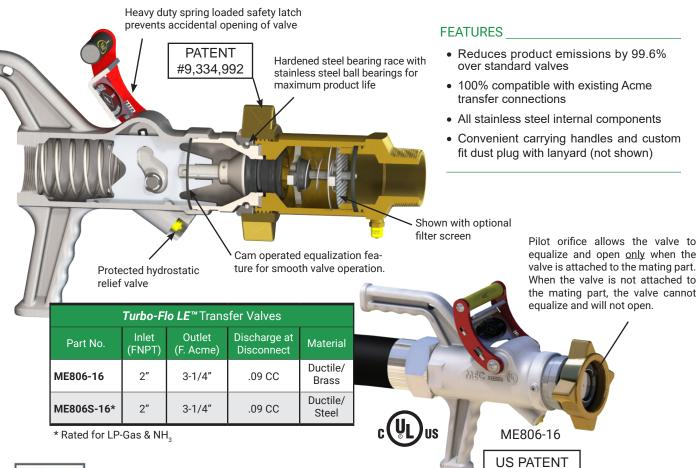
^{**} Optional

TURBO-FLO LE™ TRANSFER SYSTEM

The *Turbo-Flo LE*™ (Low Emission) Transfer System is the industries <u>most efficient and cost-effective way</u> to transfer LP-Gas in bobtail, transport, railcar, and bulk plant applications. This product will pay for itself through gas savings during disconnect and its increased flow rate. While any part of this system is interchangeable with other standard systems, to receive <u>maximum</u> savings, all three products (LE Transfer Valve, LE Acme Adapter, and MEC Globe Valve) must be used simultaneously.



LE TRANSFER VALVE - 2" FNPT X 3-1/4" F. ACME





#8,113,240

ME807-16

LE TRANSFER VALVE - 2" FNPT X 3-1/4" M. ACME

FOR USE WITH LPG & LH3 TRANSFER SYSTEMS

This revolutionary system provides a safe, ergonomic and efficient solution to transfer applications while increasing productivity and dramatically reducing fugitive product emissions. For use with bobtail, transport, railcar and bulk plant applications.

FEATURES _____

- Reduces product emissions 99.6% over standard valve combinations
- 100% compatible with all existing acme transfer connections
- Heavy duty spring loaded safety latch prevents accidental opening of valve
- Cam operated vapor equalization feature for smooth valve operation
- · All stainless internal components
- Factory installed hydrostatic relief valve
- Specially formulated low temperature valve seals for maximum performance and life under all operating conditions
- Integrated Back Check (IBC) feature to allow trapped liquid to be forced back upstream of the valve if liquid is trapped downstream of the valve seat
- Available with brass or steel acme connections
- · Designed for bi-directional flow of product
- Integrated pilot feature allows the ME807 to equalize and open only when connected to mating connection ensuring maximum safety.

The ME135 discharge hose adapter allows transport hoses to be adapted to work with the ME807 LE Shutoff Valve while providing a flexible connection in the transport trailer hose bleed down lines.



	Transfer Valves							
Part No.	Description	Discharge at Discon- nect	Material					
ME807-16	Low Emission Transfer Valve 2" FNPT x 3-1/4" M. Acme Fixed	3.2 CC	Ductile/Brass					
ME807S-16	Low Emission Transfer Valve 2" FNPT x 3-1/4" M. Acme Fixed	3.2 CC	Ductile/Steel					
Accessories								
Part No.	Description							
ME134WR	3-1/4"F.Acme x 2MPT Filler Coupling w/Retainer Ring & 3/8	3"FNPT Port-Br	ass/Steel					
ME134SWR	3-1/4"F.Acme x 2MPT Filler Coupling w/Retainer Ring & 3/	8"FNPT Port-St	teel/Steel					
ME135	3-1/4"F.Acme x 2MPT Filler Coupling w/Ring & Discharge Ho	ose-Brass Nut/	Steel Stem					
ME806-16	Low Emission Transfer Valve 2" FNPT x 3-1/4" F	. Acme Swivel						
ME806S-16	Low Emission Transfer Valve 2" FNPT x 3-1/4" F. Acme Swivel							
ME807PIB	Smart Interlock Technology Sensor Bracket Assembly	y for ME807 Se	ries					



TURBO-FLO LE™ TRANSFER SYSTEM

EXCELA-FLANGE™ SERIES

LE TRANSFER VALVE - 4 BOLT TYPE B FLANGE X 3-1/4" M. ACME

FOR USE WITH LPG & NH, TRANSFER SYSTEMS

The ME808-16 Series valves feature our new modular *Excela-Flange™* 4-bolt inlet flange design that can be easily adapted to both NTP thread or socket weld type A companion flanges (ME840 & ME841 Series) ranging from 1-1/4" to 2" in diameter making it universal to piping sizes within this range. This innovative system allows installers the ability to eliminate unnecessary connections as well as possible leak points by integrating a convenient 4 bolt flange union at the valve inlet. The *Turbo-Flo LE™* system provides a safe, ergonomic and efficient solution for liquid or vapor transfer applications while increasing productivity and dramatically reducing fugitive product emissions. For use with bobtail, transport, railcar and bulk plant applications.



ME808-16

FEATURES _

- Universal 4 bolt inlet flange for built in union joint
- Reduces product emissions 99.6% over standard valve combinations
- 100% compatible with all existing acme transfer connections
- · Heavy duty spring loaded safety latch prevents accidental opening of valve
- Cam operated vapor equalization feature for smooth valve operation
- All stainless internal components
- Factory installed hydrostatic relief valve
- Specially formulated low temperature valve seals for maximum performance and life under all operating conditions
- Integrated Back Check (IBC) feature to allow trapped liquid to be forced back upstream of the valve if liquid is trapped downstream of the valve seat.
- Available with brass or steel acme connections.

Part No.	Description	Discharge at Disconnect	Material	Mating Flange Type	Weight (lbs.)
ME808-16	Low Emission Transfer Valve 4 Bolt Type B Flange x 3-1/4" M. Acme Fixed	3.2 CC	Ductile/ Brass	А	12.3
ME808A-16	Low Emission Transfer Valve 4 Bolt Type B Flange x 3-1/4" M. Acme Fixed - w/ screen	3.2 CC	Ductile/ Brass	А	12.3
ME808S-16	Low Emission Transfer Valve 4 Bolt Type B Flange x 3-1/4" M. Acme Fixed	3.2 CC	Ductile/Steel	Α	12.3
ME808SA-16	Low Emission Transfer Valve 4 Bolt Type B Flange x 3-1/4" M. Acme Fixed - w/ screen	3.2 CC	Ductile/Steel	Α	12.4
	Accessories				
Part No.	Description				
ME807PIB	MEC Smart Interlock Sensor Kit for ME8	07 Series	·		



LOW EMISSION ACME ADAPTERS

			Turbo-Flo	LE ™ Acme	Adapters	3			
						Accessories			
Part No.	Inlet (M. Acme)	Outlet (MNPT)	Factory Installed Screen	Discharge at Disconnect	Material	Mechanical Brake Interlock Retro-Fit	Electronic Proximity Interlock Kit	Back Check Test Adapter	
ME866-8	1-3/4"	1"	No	.16 CC		_	_	_	
ME867-10	2-1/4"	1-1/4"	No	1.96 CC		_	_	_	
ME867A-10	2-1/4"	1-1/4"	Yes	1.96 CC		_	_	_	
ME868-16*	3-1/4"	2"	No	3.11 CC	Brass	ME868MIB	ME868PIB	MEP105	
ME868A-16*	3-1/4"	2"	Yes	3.11 CC		ME868MIB	ME868PIB	MEP105	
ME868-24	3-1/4"	3"	No	3.11 CC		ME868MIB	ME868PIB	MEP105	
ME868A-24	3-1/4"	3"	Yes	3.11 CC		ME868MIB	ME868PIB	MEP105	





ACCESSORIES









U.S. PATENT #8,210,306

ME868BLK – "Bypass Line Kit" is used to create a one-way closed loop between the upstream and downstream sides of a Marshall Excelsior 2" globe valve when used in conjunction with a ME868 Series low emission Acme adapter. The kit features a brass one-way check valve and preformed heavy wall copper tubing with brazed end fittings for durability. This product is intended to prevent over pressurization of the ME868 Series low emission Acme adapters making them truly low emission. This product will also greatly reduce pressures within the ME868 Series adapters thereby decreasing any wear that may occur to the shutoff valves or the low emission Acme adapter.

ME868MIB – "Mechanical Interlock Bracket" allows for a standard Parker style pneumatic air roller valve normally used in conjunction with standard bobtail brake interlock systems to be retro-fit to the ME868 Series low emission Acme adapters. This bracket system allows the standard brake interlock system and connections to be moved forward to the end of the low emission adapter where normal contact with the ME441F8 flange Acme cap can occur. The kit includes all bracketing and mounting hardware. (Kit does not include Parker style pneumatic roller valve P/N CW9425)

ME868PIB – "Proximity Interlock Bracket" uses the new MEC smart interlock technology designed to connect with the Allison automatic transmission "auxiliary function range inhibit" preventing operation of the bobtail while this connection is in use. MEC smart interlock technology incorporates a high grade Turck proximity switch that senses the presence of the stainless steel flange on the ME441F8 Acme cap when secured tightly to the ME868 Series low emission Acme adapter. This kit comes complete with all mounting hardware, MEC smart interlock technology and wiring harness to reach 5' below the deck of the bobtail.

MEP105 – This adapter allows for the periodic evacuation and testing of a bobtail's internal back check valve during five year inspection requirements. The adapter fits snuggly into the female Acme side of a ME130 which then can be threaded onto the ME868 Series low emission Acme adapter pushing the valve poppet to the open position thereby depressurizing the system for testing purposes. (Note: Be sure to consult instruction manual supplied with MEP105 test adapter before attempting use.)



^{*} Not for use in conjunction with soft seat back check

HIGH FLOW GLOBE & ANGLE VALVES

Marshall Excelsior offers three types of globe and angle valves (standard, integrated pilot feature (P) or integrated back check feature (IBC)) depending on the intended application. All Marshall Excelsior globe and angle valves are designed to withstand extreme temperatures and can **increase flow up to 70 percent** over a standard globe valve. The 35 degree seat angle on the 1-1/4" and larger globe valves make them ergonomically designed for bobtail, transport and bulk plant applications. This 35 degree seat angle also allows up to 70 percent more flow. The 1-1/4" and larger globe and angle valves have an optional 360 degree rotating ME829 **E-ZTurn** knob

To increase the longevity of the seal, all Marshall Excelsior globe and angle valves have a 360 degree rotating seal that stops rotating when it contacts the sealing surface while the valve continues to be tightened. The 1-1/4" and larger models feature ball bearings to facilitate increased seal life.

All 1-1/4" and larger globe and angle valves come with an upstream and downstream plugged port. The boss of these ports are large enough to drill and tap a 3/4" FNPT hole for a jumper line or standard by-pass valve.

These valves are mainly used in piping systems to control liquid or vapor flow in bulk plants, bobtails, transports, pumps or compressors. Globe valves are designed to be installed in a straight section of piping and angle valves are designed to be installed when a 90 degree directional change is needed in the piping.

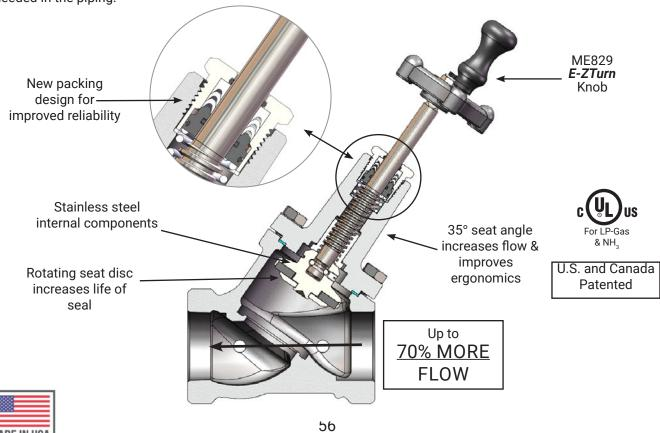
Change the sealing compound and Marshall Excelsior's globe and angle valves can be used in numerous industries including, but not limited to LP-Gas, anhydrous ammonia, petrochemical and chemical applications. The standard seal compound is Nitrile with PTFE or FKM also available. Contact us if you have a need for a different seal compound.

Marshall Excelsior valves are designed to be hand tightened. Using wrenches or excess force to open or close the valve can cause damage to the seal, decreasing the valve's life.

Installation Note: Before installing a globe or angle valve, the piping system and container must be free of dirt, debris, foreign matter and other particles, large or small, that could damage the sealing surface or seal of the valve. A minimal amount of pipe sealant should be used on the mating part. Excess pipe sealant can also cause damage to the seal surface or seal. Damage to the sealing surface or the seal will cause the valve to leak.

To avoid damage to the valve or piping, due to pressure build-up from temperature changes, a hydrostatic relief valve should be installed where liquid can be trapped between two shutoff valves.

A vent valve should be installed on the downstream side of the globe or angle valve if the angle valve is used as a shutoff valve at the end of a loading hose. This allows the operator to vent the trapped liquid before disconnect.





- Double stem seal design ensures leak free operation
- Double lead stem thread ensures quick and efficient operation
- Durable ductile iron valve body with automotive grade powder coat finish
- 1-1/4" & larger globe valves have 35° seat angle for maximum product flow
- 1-1/4" & larger globe valve designed ergonomically correct for bobtail transport and bulk plant applications
- 1-3/4", 2-1/4" & 3-1/4" Acme threads available on globe valves
- Rated for 400 WOG
- Operating temperature -40° to +212° Fahrenheit



ME825-6 Vent Valve Not Included


Pari	No.			Side	No. of	Flange		Acce	ssories		
Angle	Globe	Inlet (FNPT)	Outlet	Port (FNPT)	Side Ports	Style Bonnet	E-Z Turn Knob	Push-To- Turn Locking Handwheel Kit	Hydrostatic Relief Valves	Vent Valves	
ME815-4	ME825-4	1/2"	1/2" FNPT	1/4"	2	No	_	_			
ME815-6	ME825-6	3/4"	3/4" FNPT	1/4"	2	No	_	_	MEH225 MEH225SS MEH25/450		
ME815-8	ME825-8	1"	1" FNPT	1/4"	2	No	_	_			MEJ400
ME815-10	ME825-10	1-1/4"	1-1/4" FNPT	1/4"	2	Yes	ME829	ME815-16LHK		MEJ400SC MEJ402S	
ME815-12	ME825-12	1-1/2"	1-1/2" FNPT	1/4"	2	Yes	ME829	ME815-16LHK			
ME815-16	ME825-16	2"	2" FNPT	1/4"	2	Yes	ME829	ME815-16LHK			
	ME824-16	2"	2" FNPT	1/2"	2	Yes	ME829	ME815-16LHK	MEH50/460	-	
ME815-2F	ME825-2F	2"-300LB Flanged	2"-300LB Flanged	1/4"	2	Yes	ME829	ME815-16LHK	MEH225	MEJ400	
ME815-24	ME825-24	3"	3" FNPT	1/4"	2	Yes	included	_	MEH225SS	MEJ400SC	
ME815-3F		3"-300LB Flanged	3"-300LB Flanged	1/4"	2	Yes	included	-	MEH25/450	MEJ402S	

To order FKM seal add "V" after the prefix part number. For PTFE Seal add "T" after the prefix part number i.e. ME815T-10 or ME815V-10



EXCELA-FLANGE™ HIGH FLOW GLOBE & ANGLE VALVES

The ME813, ME819 and ME823 Series valves feature our new modular *Excela-Flange™* 4 Bolt inlet/outlet design that can be easily adapted to both NTP thread or socket weld type A companion flanges (ME840 & ME841 Series) ranging from 1-1/4″ to 2″ in diameter making it universal to piping sizes within this range. This innovative system allows installers the ability to eliminate unnecessary connections as well as possible leak points by integrating a convenient 4 bolt flange union at the valve inlet/outlet connections.



- **FEATURES**
- All stainless steel internal components with rotating seat disc design & V-cup PTFE packing stem seals
- Durable ductile iron valve body with zinc plating finish
- 1-1/4" & larger globe valves have 35° seat angle for maximum product flow
- 1-1/4" & larger globe valve designed ergonomically correct for bobtail transport and bulk plant applications
- Rated for 400 WOG
- Operating temperature –40° to +212° Fahrenheit
- Up to 70% MORE FLOW than the nearest competitor
- 1/4" FNPT or 1/2" FNPT plugged accessory ports upstream and downstream of valve seat
- · Standard Nitrile seat, optional PTFE or FKM seat
- Some models available with CF8M Stainless Steel body & bonnet

			Side Ports			Mating Flange	Weigh	t (lbs.)
Angle	Globe	Description	(FNPT)	Inlet	Outlet	Туре	Angle	Globe
ME813-10	ME823-10	1-1/4" - 4 Bolt Full Flow Double Flange Valve 2" - 4 Bolt Full Flow Double Flange Valve	1/4"		4 Bolt Flange Type B	Α	14.8	15.3
_	ME822-16		1/2"			Α	-	19.7
ME813-16	ME823-16		1/4"			Α	17.6	19.6
ME813SS-16 (1)	ME823SS-16-4 (1) (2)		1/4"	4 Bolt		Α	16.0	17.0
_	ME818-16		1/2"	Flange	2" FNPT	Α	-	17.7
_	ME819-10	1-1/4" - 4 Bolt Full Flow	1/4"	Type B	1-1/4" FNPT	Α	_	14.0
_	ME819SS-10 (1)	Single Flange Valve	1/4"		1-1/4" FNPT	Α	-	13.5
_	ME819-16 ME819-16-4	2" - 4 Bolt Full Flow	1/4"		2" FNPT	Α	-	17.7
_	ME819SS-16-4 (1) (2)	Single Flange Valve	1/4"			Α	_	15.5

(1) "SS" indicates CF8M Stainless Steel body & bonnet

(2) ME823SS-16-4 and ME819SS-16-4 include a bottom port



NEXT GENERATION

The Next Generation Flanged 2" Globe and Angle Valves feature our new modular *Excela-Flange*™ 4 Bolt inlet/outlet design that can be easily adapted to both NTP thread or socket weld type A companion flanges (ME840 & ME841 Series) ranging from 1-1/4" to 2" in diameter making it universal to piping sizes within this range. This innovative system allows installers the ability to eliminate unnecessary connections as well as possible leak points by integrating a convenient 4 bolt flange union at the valve inlet/outlet connections.

• ALL OF THE SAME GREAT FEATURES OF THE ORIGINAL FULL FLOW MEC GLOBE VALVES WITH ADDITIONAL PRODUCT PERFORMANCE ENHANCEMENTS.

Integrated Back Check Feature: (IBC) These globe and angle valve models incorporate an integrated backcheck

ME823IBC-16

Pilot Feature: (P) This globe valve model incorporates a pilot orifice feature to facilitate pressure equalization in sections of system piping that have bidirectional flow or high differential pressures. This greatly reduces the opening torque required and prevents premature wear of the valve seat.

feature to allow trapped downstream pressure to automatically bypass to the upstream side of the valve. These valves are designed for systems with flow in one direction, creating a closed loop system that prevents the product from relieving to the atmosphere making for a low emission, more environmentally friendly option.

ME813SSIBC-16
2" Double Flange
IBC Stainless Steel
Angle Valve

ME819P-16
2" - Flange x NPT

70% MORE

FLOW

ME823P-16

			Side Ports			Mating Flange	Weigh	t (lbs.)
Angle	Globe	Description	(FNPT)	Inlet	Outlet	Type	Angle	Globe
ME813IBC-16	ME823IBC-16	0,15,115,115,115,115,115,115,115,115,115	1/4"			Α	17.6	20.1
ME813SSIBC-16 (1)	ME823SSIBC-16-4 (1) (2)	2" Full Flow 4 Bolt Double Flange (IBC) Valve	1/4"		4 Bolt	Α	15.5	17.0
_	ME822IBC-16	(130) 14110	1/2"		Flange	Α	_	19.7
ME813P-16	ME823P-16	2" Full Flow 4 Bolt Double Flange (P) Valve	1/4"	Type B 4 Bolt Flange	Type B	Α	18.1	20.1
_	ME822P-16		1/2"			Α	_	20.1
_	ME818IBC-16	2" Full Flow 4 Bolt Single Flange (IBC) Valve	1/2"			Α	_	18.2
_	ME818P-16	2" Full Flow 4 Bolt Single Flange (P) Valve	1/2"	Type B		Α	_	18.2
_	ME819IBC-16		1/4"		2"	Α	_	18.1
_	ME819IBC-16-4	2" Full Flow 4 Bolt Single Flange (IBC) Valve	1/4"		FNPT	Α	_	18.1
_	ME819SSIBC-16-4 (1)		1/4"			Α	_	15.5
_	ME819P-16	2" Full Flow 4 Bolt Single Flange (P) Valve	1/4"			Α	_	18.1

^{(1) &}quot;SS" indicates CF8M Stainless Steel body & bonnet

Integrated Back Check Feature

MADE IN USA



⁽²⁾ ME823SSIBC-16-4 includes a 1/2" FNPT bottom port

HIGH FLOW GLOBE & ANGLE VALVES

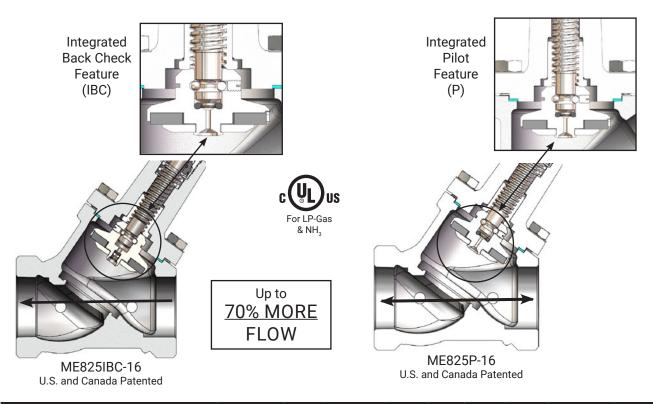
NEXT GENERATION

These **Next Generation High Flow Globe and Angle Valves** have the same great features of the original High Flow **MEC** globe and angle valves with additional product performance enhancements. These globe and angle valves provide a positive shutoff that is highly reliable with High Flow performance with bidirectional flow or reduced product emissions.

Integrated Back Check Feature (IBC) - Designed for use in sections of piping where the trapped liquid pressure may exceed 100 psig between two valves. When trapped liquid pressure exceeds 100 psig, the integrated back check feature automatically bypasses trapped downstream system pressure through the valve seat to the upstream side of the valve into the product container or piping. A closed looped system is created because the 100 psig is far below the 400–500 psig set pressure of a hydrostatic relief valve keeping the product in the system and reducing product emissions.

WARNING: NFPA 58 requires that a hydrostatic relief valve be installed into any section of piping that could allow liquid to become trapped between two shutoff valves.

Integrated Pilot Feature (P) - Designed for sections of piping that have bidirectional flow. Standard globe and angle valves installed in bidirectional systems can have a potential for back pressure to build-up on the upstream side of a closed valve. This pressure adds to the force required to open the valve causing additional wear to the valve stem and seat material. The integrated pilot feature allows the first portion of stem travel to unseat the pilot orifice, automatically equalizing the system pressure prior to unseating the valve holder seal. This greatly reduces the opening torque required in bidirectional systems and prevents premature wear of the primary valve seat material and valve components.



Part No.						No.		Accessories			
Ang	le	Glol	ре	Inlet (FNPT)	()utlet	Side Port	of Side	Flange Style Bonnet	E-Z	Hydrostatic	Vont
Integrated Back Check	Pilot Feature	Integrated Back Check	Pilot Feature			(FNPT)	Ports		Turn Knob	Relief Valves	Vent Valves
ME815IBC-16	ME815P-16	ME825IBC-16	ME825P-16	2"	2" FNPT	1/4"	2	Yes	ME829	MEH225 MEH225S MEH25/450	MEJ400 MEJ400SC MEJ402S
_	_	ME824IBC-16	ME824P-16	2"	2" FNPT	1/2"	2	Yes	ME829	MEH50/460	_



EXCELA-FLANGE™ HIGH FLOW GLOBE VALVES

2" INTEGRATED PILOT VALVES W/ BOTTOM PORT


Provides a positive shut-off valve that is highly reliable with full flow performance while providing bi-directional flow. Ideally suited for use on transport trailers with 1/2" blow down lines to provide rapid and complete product evacuation prior to disconnecting transfer hose. Valves can be purchased with hydrostatic relief valves pre-installed on the out board side port of the globe valve main seal.

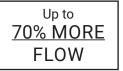
· All of the same great features of the original full flow MEC globe valves with additional product performance enhancements.

Pilot Feature: (P) This globe valve model incorporates a pilot orifice feature to facilitate pressure equalization in sections of system piping that have bidirectional flow or high differential pressures. This greatly reduces the opening torque required and prevents premature wear of the valve seat.

The *Excela-Flange* [™] 2" bottom port operated flanged globe valves feature our new modular Excela-Flange 4 bolt inlet/outlet flange design that can be easily adapted to both NPT thread or socket weld Type A companion flanges (ME840 & ME841 Series) ranging from 1-1/4" to 2" in diameter making it universal to piping sizes within this range. This innovative system allows installers the ability to eliminate unnecessary connections as well as possible leak points by integrating a convenient 4 bolt flange union at the valve inlet/outlet connections.









ME819SSP-16-4

Part No	Description	1/4" FNPT Side Port A	1/4" FNPT Side Port B	1/2" FNPT Bottom Port C	Inlet	Outlet	Mating Flange Type	Weight (lbs)
ME822P-16-4 (1)		Plugged	Plugged	Plugged			Α	20.2
ME822SSP-16-4 (1) (2)		Plugged	Plugged	Plugged			Α	17.0
ME823P-16-4		Plugged	Plugged	Plugged	4 Bolt	4 Bolt Flange Type B	Α	20.1
ME823SSP-16-4 (2)		Plugged	Plugged	Plugged			Α	17.0
ME823P-16H-4	2" Full Flow	Plugged	MEH225	Plugged			Α	20.1
ME823P-16HSS-4		Plugged	MEH225SS	Plugged			Α	20.1
ME823SSP-16HSS-4 (2)	4 Bolt Flange (P)	Plugged	MEH225SS	Plugged	Flange		Α	17.0
ME818P-16-4 ⁽¹⁾	Valve	Plugged	Plugged	Plugged	Туре В		Α	18.2
ME819P-16-4		Plugged	Plugged	Plugged			Α	18.2
ME819SSP-16-4 (2)		Plugged	Plugged	Plugged		2" FNPT	Α	15.5
ME819P-16H-4		Plugged	MEH225	Plugged		Z FNPI	Α	18.2
ME819P-16HSS-4		Plugged	MEH225SS	Plugged			Α	18.2
ME819SSP-16HSS-4 (2)		Plugged	MEH225SS	Plugged			Α	15.5

⁽¹⁾ Indicates all ports 1/2" FNPT



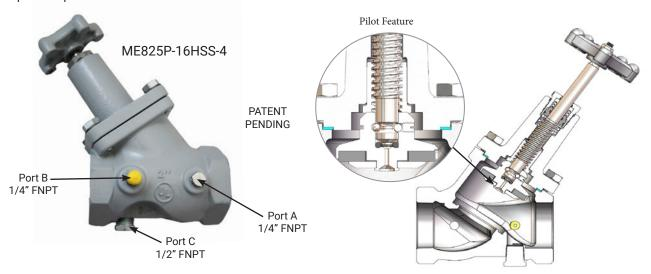
^{(2) &}quot;SS" indicates CF8M Stainless Steel body & bonnet

HIGH FLOW GLOBE VALVES

2" NEXT GENERATION - 1/2" BOTTOM PORT

Provides a positive shut-off valve that is highly reliable with high flow performance while providing bi-directional flow. Ideally suited for use on transport trailers with 1/2" blow down lines to provide rapid and complete product evacuation prior to disconnecting the transfer hose. Valves can be purchased with hydrostatic relief valves pre-installed in the side port of the globe valve downstream of the main seal.


- · All of the same great features of the original full flow MEC globe valves with additional product performance enhancements.
- **Pilot Feature: (P)** These globe valve models incorporate a pilot orifice feature to facilitate pressure equalization in sections of system piping that have bidirectional flow or high differential pressures. This greatly reduces the opening torque required and prevents premature wear of the valve seat.



	Next Generation Glo	bbe and Angle	Valves			
Part No.	Description	1/4" FNPT Side Port A	1/4" FNPT Side Port B	1/2" FNPT Bottom Port	Inlet/ Outlet	Accessories E-Z Turn Knob
ME825P-16-4	Full Flow Valve with Integrated Pilot Feature	Plugged	Plugged	Plugged	2" FNPT	ME829
ME825P-16H-4	Full Flow Valve with Integrated Pilot Feature	Plugged	MEH225	Plugged	2" FNPT	ME829
ME825P-16HSS-4	Full Flow Valve with Integrated Pilot Feature	Plugged	MEH225SS	Plugged	2" FNPT	ME829

PUSH-TO-TURN LOCKING HANDWHEEL KIT

Helps prevent accidental opening of any 1-1/4", 1-1/2", or 2" MEC angle or globe valve configuration. Once installed the kit requires the operator to push down on the hand wheel to engage the valve stem in order to open or fully close the valve making it a deliberate action to actuate. The ejection spring disengages the handwheel from the stem when released, preventing unintentional opening of the valve.



Part No.	Description
ME815-16LHK	Push-To-Turn Locking Handwheel Kit for all 1-1/4", 1-1/2" & 2" MEC Angle / Globe Valves

Note: MEC strongly recommends use of ME829 EZ-Turn Handwheel knob to promote ease of use for this product (NOT INCLUDED IN ME815-16LHK KIT).



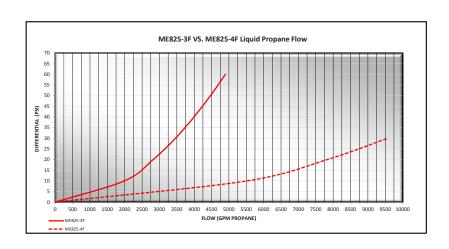
FLANGED FULL PORT GLOBE VALVES


The Full Port Flanged Globe Valves provide all the servicability features of a traditional globe valve with the full port flow capacity of a ball valve. Flanged end connections facilitate easy servicing along with a replaceable valve seat providing long service life for your investment. The valve also features an integrated pilot feature allowing pressure equalizing across the valve seat for bi-directional system flow.

WARNING – Downstream Pressure Differential Should NOT Exceed 50PSI For Proper Seal Function & Piping Isolation

- · Has same great reliable and durable teflon stem packing glands as our other globe valves
- · Features exclusive slip cam construction for full port flow rates
- All stainless steel internal component construction for maximum corrosion resistance
- · Removable bonded main seat disc assembly
- · Same overall length as ANSI ball valve
- <u>Pilot Feature</u>: (P) These globe valve models incorporate a pilot orifice feature to facilitate
 pressure equalization in sections of system piping that have bidirectional flow or high
 differential pressures. This greatly reduces the opening torque required and prevents
 premature wear of the valve seat.







Part No.	Description	Side Port (FNPT)	No. of Side Ports	Inlet	Outlet				
ME825-3F	Full Port Globe Valve with Integrated Pilot Feature	1/4"	2	3"-300 LB	3"-300 LB				
ME825-4F	Full Port Globe Valve with Integrated Pilot Feature	1/4"	2	4"-300 LB	4"-300 LB				
	Accessories								
Part No.	Descri	ption							
ME829	Black Handwheel	E-Z Turn Knob	Kit						
ME980SK-24	3" & 4"-300LB ESV & Glo	3" & 4"-300LB ESV & Globe Valve Flange Stud Kit							
ME904S-3F-027	3"-300 LB Spiral Ring Flange Gasket-Carbon Steel								
ME904S-4F-027	4"-300 LB Spiral Ring Fla	nge Gasket-Ca	rbon Stee	I					



EXCELA-FLANGE™ SERIES

HIGH FLOW SOCKET WELD BODIES

These tees and elbows are available in both 2" and 3" socket weld or butt weld pipe configuration and maximize flow through system piping where a 90° turn must be made. Flow rates are maximized by an optimized flow path as well as nearly seamless piping joints reducing turbulence and focusing flow through the system. Ideally suited for pump discharge lines, transport loading/ unloading tee assemblies, spray fill lines or any other piping application where piping is welded and high flow rates are desired.



2" F. Socket Weld X 2" F. Socket Weld Tee



MEP995S-24/16 3" F. Socket Weld X (2") -2" F. Socket Weld Tee



MEP995SBW-16



MEP999SBW-16 2" x 2" Butt Weld Flbow

2" F. Butt Weld X (2") -2" F. Butt Weld Tee

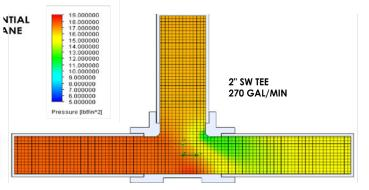
FEATURES

- All steel construction for maximum durability and weldability
- Available in 2" & 3" Socket Weld configurations
- 2" butt weld connection for shorter overall profiles and increase flexibility
- MEP999 Series features an integrated type A 4 bolt flange union
- Coated for maximum corrosion resistance
- Approved for use in LPG or NH3 service
- Rated 400 WOG
- Available in Stainless Steel construction

MEP995SBW-16 vs. Standard Tee

2 PSI DIFFERENTIAL - LIQUID PROPANE MEP995S-16 570 GAL/MIN

FLOW COMPARISON



MEC ™ High Flow Socket Weld Tees			
Pa	rt No.		Weight
WCC A216 Steel	CF8M Stainless Steel	Description	(lbs.)
MEP995S-16	MEP995SS-16	2"x 2"x 2" Socket Weld High Flow Tee Body	6.1
MEP995S-24/16	MEP995SS-24/16	3"x 2"x 2" Socket Weld High Flow Tee Body	7.8
MEP995SBW-16 MEP995SSBW-16		2"x 2"x 2" Butt Weld High Flow Tee Body	4.2
MEP999S-16	MEP999SS-16	4 Bolt Type A x 2"x 2" Socket Weld High Flow Tee Body	7.0
MEP999SBW-16 MEP999SSBW-16		4 Bolt Type A x 2"x 2" Butt Weld High Flow Tee Body	5.72
	MEC	™ High Flow Socket Weld Elbows	
Pa	rt No.		Weight
WCC A216 Steel CF8M Stainless Steel		Description	(lbs.)
MEP996S-16	MEP996S-16 MEP996SS-16 2" x 2" Socket Weld High Flow Elbow Body-Ste		3.8
MEP996SBW-16 MEP996SSBW-16		2" x 2" Butt Weld High Flow Elbow Body-Steel	2.5
MEP996S-24	_	3" x 3" Socket Weld High Flow Elbow Body-Steel	6.7



3" x 2" x 2" x 4-BOLT FLANGE HIGH FLOW CROSS-OVER SELF LOADING INTAKE ADAPTER

Specifically designed to allow for high flow liquid transfer in auxiliary self load cross-over line applications on mobile transport trailers. The MEP997S-24/16 is equipped with a 3" socket weld connection, to allow direct connection to ME994S-3F Series Excela-Flange Internal Valves and (2) 2" socket weld discharge ports as well as an auxiliary 4 bolt (type B) intake flange. The 4 bolt (type B) intake flange allows for maximum product flow, while providing a convenient flange union for system maintenance.

MEP997-24/16

3" Socket Weld X (2) 2" Socket Weld X 2"-4 Bolt (Type B) Flange Adapter



FEATURES

- All steel (WCC A216) or stainless steel (CF8M) construction for maximum durability.
- Approved for use in LPG or NH3 service
- Rated 400 WOG
- For use with all Type A (ME840 / ME841 Series) companion flanges

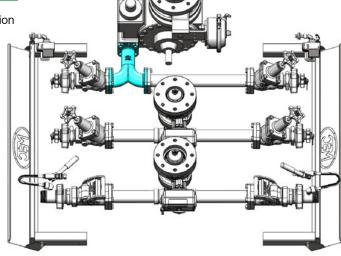
Part No.			Flange	Weight
WCC A216 Steel	CF8M Stainless Steel			(lbs.)
MEP997S-24/16	MEP997SS-24/16	3" Socket Weld x (2) 2" Socket Weld x 4 Bolt Flange Intake Adapter		10.0

2"- 4-BOLT FLANGE HIGH FLOW EXTENDED AUXILIARY PUMP DISCHARGE TEE ADAPTER

Designed to allow for high flow liquid transfer from the pump auxiliary discharge on mobile transport applications. The MEP999SPE-16 Series is available in WCC A216 Steel or CF8M Stainless steel construction and features a high flow tee design with 2" − 4 bolt type "A" (0-ring Groove) *Excela-Flange*™ inlet/outlet connections.

- All steel (WCC A216) or stainless steel (CF8M) construction for maximum durability.
- Approved for use in LPG or NH₃ service
- Rated 400 WOG
- For use with all Type B (ME842 / ME843 Series) companion flanges





Part No.	Description	Material	Flange Type	Weight (lbs.)
MEP999SPE-16	Excela-Flange™ 2" -4 Bolt (3)	WCC A216 Steel	Α	12.1
MEP999SSPE-16	Extended Tee Adapter	CF8M Stainless Steel	А	12.8



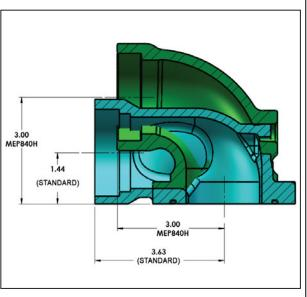
HIGH CAPACITY 3" BOBTAIL PUMP DISCHARGE ELBOWS

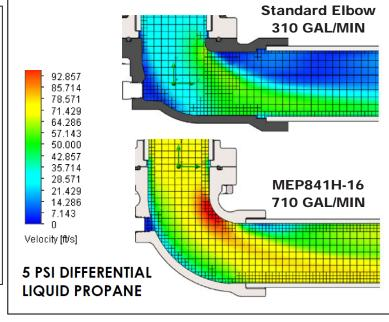
These high capacity bobtail pump discharge elbows are designed to maximize the efficiency and flow rate at the outlet of the pump while minimize pressure loss due to the 90 degree directional change at the pump outlet needed to direct product to the rear of the vehicle where it is being dispensed. The MEP840H has carefully modeled radiuses and contours that allow it to flow over 50% more than other standard discharge elbows with 50% less pressure differential, thereby minimizing pump wear and maximizing pumping efficiency. When paired with other Excela-Flange™ products the bobtail can perform up to its full potential. The MEP840H series is standard with a 1/4″ FNPT plugged test port and is available with NPT or socket weld outlet. Suitable for use in mobile or stationary applications.



- All steel or stainless steel construction for maximum durability and weldability
- Available in 2" FNPT or 2" Socket Weld configurations
- · Zinc Plated for maximum corrosion resistance
- Approved for use in LPG or NH₃ service
- Rated 400 WOG
- · Includes mounting bolts and O-ring
- 1/4" FNPT plugged test port

Part No.				
WCC A216 Steel	CF8M Stainless Steel	Description	Flange Type	Fits Pump Model(s)
MEP840H-16	MEP840HSS-16	2" FNPT 4 Bolt High Capacity 90° Flange Adapter Elbow w/ 1/2-13 Bolts & O-Ring		TLGLF3
MEP841H-16	MEP841HSS-16	2" Socket Weld 4 Bolt High Capacity 90° Flange Adapter Elbow w/ 1/2-13 Bolts & O-Ring	Type A	TLGLF3
MEP840HC-16	_	2" FNPT 4 Bolt High Capacity 90° Flange Adapter Elbow w/ 3/8-16 Bolts & O-Ring	Туре	Z3200
MEP841HC-16	_	2" Socket Weld 4 Bolt High Capacity 90° Flange Adapter Elbow w/ 3/8-16 Bolts & O-Ring	С	Z3200







4 BOLT UNIONS & COMPANION FLANGES

These 4 bolt unions can be used anywhere system piping needs to be joined together between shut off valves. Using piping unions such as these significantly improves the ease by which maintenance can be performed particularly where long runs or multiple directional changes are necessary. Our flange unions feature a captured o-ring design, hardened mounting bolts, and are available in NTP or Socket Weld configurations. Suitable for use in mobile or stationary applications.

- · All steel or stainless steel construction for maximum durability and weldability
- Available in 1-1/4" 2" FNPT or Socket Weld configurations
- Zinc plated flange faces for maximum corrosion resistance
- No plating on weld surfaces for improved weld quality with minimum weld prep
- Approved for use in LPG or NH₂ service
- Rated 400 WOG




ME843-16-107 (Requires purchase of mating kit) TYPE B FLANGE



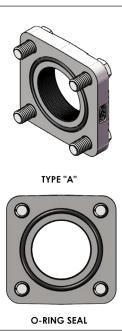


MEC Flat Face Flanges					
Pa	Part No.				
WCC A216 Steel	CF8M Stainless Steel	Description F		Weight (lbs.)	
ME842-10-107	E842-10-107 ME842SS-10-107 1-1/4" FNPT Tapped 4 Bolt Flat Face Flange Adapter		В	2.7	
ME843-10-107	ME843SS-10-107	1-1/4" Socket Weld 4 Bolt Flat Face Flange Adapter	В	2.6	
ME842-12-107 ME842SS-12-107 1-1/2" FNPT Tapped 4 Bolt Flat F		1-1/2" FNPT Tapped 4 Bolt Flat Face Flange Adapter	В	2.6	
ME843-12-107	E843-12-107 ME843SS-12-107 1-1/2" Socket Weld 4 Bolt Flat Face Flange Adapter		В	2.5	
ME842-16-107	2" FNPT Tapped 4 Bolt Flat Face Flange Adapter		В	2.2	
ME843-16-107	ME843-16-107 ME843SS-16-107 2" Socket Weld 4 Bolt Flat Face Flange Adapter			2.0	



	MEC Universal Flange Kit				
Part No.			Flange	Weight	
WCC A216 Steel	CF8M Stainless Steel	Description *		(lbs.)	
ME840-10F	ME840SS-10F	1-1/4" FNPT 4 Bolt Flange Adapter Plate	Α	3.0	
ME841-10F	ME841SS-10F	1-1/4" Socket Weld 4 Bolt Flange Adapter Plate	Α	2.9	
ME840-12F	ME840SS-12F	1-1/2" FNPT 4 Bolt Flange Adapter Plate	Α	2.8	
ME841-12F	ME841SS-12F	1-1/2" Socket Weld 4 Bolt Flange Adapter Plate	Α	2.7	
ME840-16F ME840SS-16F		2" FNPT 4 Bolt Flange Adapter Plate	Α	2.5	
ME841-16F ME841SS-16F		2" Socket Weld 4 Bolt Flange Adapter Plate	Α	2.3	
MEP840-10 — 1-1/4" F		1-1/4" FNPT 4 Bolt 90° Flange Adapter Elbow	Α	4.8	
MEP841-10	- 1-1/4" Socket Weld 4 Bolt 90° Flange Adapter Elbow		Α	4.7	
MEP840-12	EP840-12 – 1-1/2" FNPT 4 Bolt 90° Flange Adapter Elbow		Α	4.6	
MEP841-12 —		1-1/2" Socket Weld 4 Bolt 90° Flange Adapter Elbow	Α	4.6	
MEP840-16	– 2" FNPT 4 Bolt 90° Flange Adapter Elbow		Α	4.3	
MEP841-16	_	2" Socket Weld 4 Bolt 90° Flange Adapter Elbow	Α	4.2	







EXCELA-FLANGE™ SERIES

HOSE REEL/STANCHION SWIVELS

These swivels are a perfect fit for both mobile and stationary service applications ranging from hose reel inlets to stanchion hose connections and feature high load, sealed bearing packs for smooth 360 degree operation and superior service life. The ME854 & ME855 Series swivels also feature the MEC standard 4-bolt *Excela-Flange*™ inlets and offer both *Excela-Flange*™ and female NPT outlet options for ease of installation and serviceability.

The ME854 Series 90 degree elbow configurations also feature two ¼" FNPT plugged auxiliary ports for convenient installation of hydrostatic relief valves or other appurtenances.

All model configurations are available in zinc-plated ductile iron or CF8M stainless steel construction and are compatible with the full range of MEC *Excela-Flange*TM NPT and socket weld flange kits.



ME854S-4B-12 90 Degree 4-Bolt Flange x 1-1/2" NPT



ME854S-4B-4B 90 Degree 4-Bolt Flange (2)



ME855S-4B-16 Straight 4-Bolt Flange x 1-1/2" NPT



ME855S-4B-4B Straight 4-Bolt Flange (2)

Seal package self-compensates for wear

Mounting Options: 90 degree or straight


360° free rotation

High load sealed ball bearing



FEATURES

- Operating Temperature :-40°F to +250°F
- Maximum Allowable Working Pressure: 400 PSI
- 5x hydrostatic pressure evaluation to: 2,000 PSI
- No greasing or lubrication required
- Stainless Steel stationary seal
- Body Material: Durable ductile iron (zinc plated) or CF8M Stainless Steel
- Low friction carbon graphite dynamic seal with Stainless steel reinforcement ring
- Plugged 1/4" NPT ports for safety relief valve *(90° configurations only)
- UL Listed for LP-Gas, NH3, Natural Gas, and Refined Fuels in accordance with UL 567 Standard



TYPE "D"



Part No.		Direction Type	Inlet	Outlet Connection	
Ductile Iron	Stainless Steel		Connection	outiet connection	
ME854S-4B-4B *	ME854SS-4B-4B*	90 Degree		Type "D" 4-Bolt Flange	
ME854S-4B-12	ME854SS-4B-12	90 Degree	Reguires	1-1/2" FNPT	
ME854S-4B-16	ME854SS-4B-16	90 Degree	Type "A"	2" FNPT	
ME855S-4B-4B *	ME855SS-4B-4B*	Straight	4-Bolt	Type "D" 4-Bolt Flange	
ME855S-4B-12	ME855SS-4B-12	Straight	Flange	1-1/2" FNPT	
ME855S-4B-16	ME855SS-4B-16	Straight		2" FNPT	

^{*}These configurations use type "D" outlet flanges which have a self-centering feature

MEC Type "D" Universal Flange Kits				
Part No.			Flange	
WCC A216 Steel CF8M Stainless Steel		Description	Type	
ME852-12F ME852SS-12F		1-1/2" FNPT 4 Bolt Flange Adapter Plate	D	
ME853-12F ME853SS-12F		1-1/2" Socket Weld 4 Bolt Flange Adapter Plate	D	
ME852-16F ME852SS-16F 2" FNPT 4 Bolt Flange Adapter Plate		D		
ME853-16F	ME853SS-16F	2" Socket Weld 4 Bolt Flange Adapter Plate	D	

NOTE: All flange kits include (4) stainless cap screws and o-ring

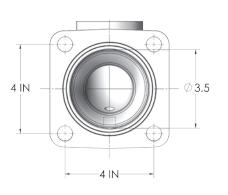


HIGH FLOW PUMP AUXILIARY SUCTION INTAKE FLANGE ELBOWS


Specifically designed to bolt directly to 3"-4 bolt flange auxiliary suction intake openings on standard Blackmer™ 4" TLGLF4 flange mount mobile transport trailer pumps to eliminate unwanted threaded joints. This high flow elbow allows the auxiliary intake to be oriented either forward or rear facing for applications where the pump is being hydraulically driven. The MEP841H-24/16 can be oriented for both curbside (right) or roadside (left) service or downward facing for both when used in conjunction with MEP995SBW-16 or MEP995-16.

FEATURES

- Zinc plated WCC A216 steel or CF8M stainless steel body
- Approved for use in LPG or NH₂ service
- Rated 400 WOG
- Includes standard 1/4" FNPT plugged test port
- Includes mounting o-ring
- Fits Blackmer[™] model TLGLF4 pumps







Part No.	Description	Weight (lbs.)	Material
MEP841H-24/16	Excela-Flange™ 3" - 4 Bolt (Type A) x 2" Socket Weld	7.36	WCC A216 Steel
MEP841HSS-24/16	Auxiliary Suction Intake Elbows and O-ring	7.78	CF8M Stainless Steel

HIGH FLOW 4" PUMP AUXILIARY SUCTION INTAKE FLANGE ADAPTERS

Specifically designed to bolt directly to 3"- 4 bolt flange auxiliary suction intake openings on standard 4" flange mount mobile transport trailer pumps to eliminate unwanted threaded joints. The MEP998 is equipped with a 4 bolt type A flange inlet for mounting to either ME842 or ME843 series *Excela-Flange*™ companion flanges where additional piping is desired or direct bolt onto ME819P Series *Excela-Flange*™ globe valves for a worry-free easy to maintain auxiliary intake assembly.

- Zinc plated ductile iron body
- Approved for use in LPG or NH_a service
- Rated 400 WOG
- For use with all Type B (ME842 & ME843 Series) companion flanges

Part No.	Description	Weight (lbs.)
MEP998	Excela-Flange™ 3" - 4 Bolt (Type A) x 2" - 4 Bolt (Type A) Auxiliary Suction Intake	6.25





™ HIGH FLOW BYPASS VALVES

for BOBTAIL TRUCK APPLICATIONS

Versa-Fill™ Bypass Valves are designed to protect pumps from damage due to excessive pressure while providing optimal flow, maximum adjustability, versatility and performance of the pumping system. Versa-Fill features three distinct settings and functions including normal bypass, auxiliary suction evacuation/self-load and small cylinder/forklift filling mode.



Normal Bypass Mode: functions just like our standard ME840 Series bypass valve during domestic tank deliveries by pushing maximum pump output to the hose end delivery nozzle while protecting the pump if the nozzle is closed during delivery.





Auxiliary Suction Evacuation/Self-Load Mode: allows for 100% of pump flow to be diverted through a built-in full port flow control valve, permitting the pump suction inlet to be utilized for tank evacuation or self-loading without secondary manual load loop piping.



Small Cylinder/Forklift Fill Mode: a built in, fully adjustable proportional flow control valve allows a portion of flow from the pump to be diverted back to the tank in order to reduce flow rates at the hose end delivery nozzle to safely and accurately fill small cylinders.

FEATURES

- Drop-in replacement to all standard bypass valves
- · Repeatable flow rates for filling small cylinders such as forklift tanks can be precisely tuned and set to match any truck's plumbing
- Evacuation/Self-load flow rates up to 125 GPM with less than 2 PSI differential pressure
- · Bypass performance is equivalent to standard bypass valves
- · Flexible installation options include left hand or right hand with lever control in any orientation necessary to allow easy access
- All Stainless Steel internal components and external control levers
- Ductile Iron or Stainless Steel option
- Alternative springs available: ME840-16-108-40 (20-40 PSI)

ME840-16-108-70 (40-70 PSI)

ME840-16-108-90 (70-90 PSI)

ME840-16-108-150 (125-150 PSI)



Versa-Fill ™ Bypass Valves - NPT Flange Configurations						
Part No.				Standard		
WCC A216 Steel	CF8M Stainless Steel	Description	Poppet Type	Spring Range*		
ME845-125	ME845SS-125	1-1/4" - 2" Versa-Fill Bypass Valve	Standard/ High Flow			
ME845C-125	ME845SSC-125	w/o flanges	Classic Flow			
ME845-10-125	ME845SS-10-125	1-1/4" FNPT Versa-Fill	Standard/ High Flow			
ME845C-10-125	ME845SSC-10-125	Bypass Valve	Classic Flow	90-125 PSI		
ME845-12-125	ME845SS-12-125	1-1/2" FNPT Versa-Fill	Standard/ High Flow			
ME845C-12-125	ME845SSC-12-125	Bypass Valve	Classic Flow			
ME845-16-125	ME845SS-16-125	2" FNPT Versa-Fill	Standard/ High Flow			
ME845C-16-125	ME845SSC-16-125	Bypass Valve	Classic Flow			

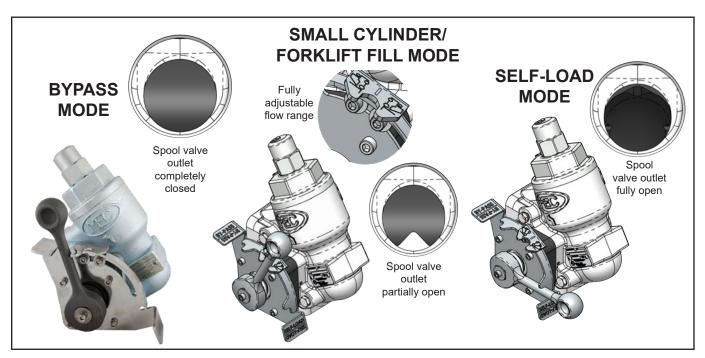
^{*} Alternate spring ranges available. Please see replacement parts section

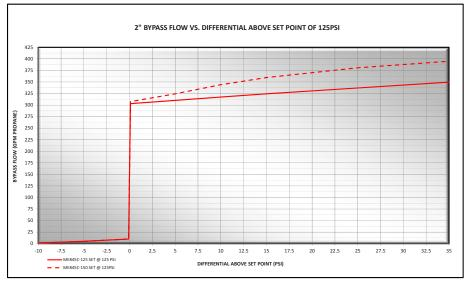


Versa-Fill™ Bypass Valves - Weld Flange Configurations				
Part No.		Description	Standard	
WCC A216 Steel	teel CF8M Stainless Steel Description		Spring Range*	
ME846S-10/125	ME846SS-10/125	1-1/4" Weld Flange High Flow Versa-Fill Bypass Valve	90-125 e PSI	
ME846-12/125	ME846SS-12/125	1-1/2" Weld Flange High Flow Versa-Fill Bypass Valve		
ME846-16/125	ME846SS-16/125	2" Weld Flange High Flow Versa-Fill Bypass Valve		
ME846C-10/125	ME846SSC-10/125	1-1/4" Weld Flange Classic Flow Versa-Fill Bypass Valve		
ME846C-12/125	ME846SSC-12/125	1-1/2" Weld Flange Classic Flow Versa-Fill Bypass Valve		
ME846C-16/125	ME846SSC-16/125	2" Weld Flange Classic Flow Versa-Fill Bypass Valve		



^{*} Alternate spring ranges available. Please see options under features







Classic Poppet

*Designed to create higher differential pressure and increased poppet travel in low flow applications such as bobtails



HIGH FLOW BYPASS VALVES

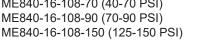
FOR BOBTAIL TRUCK / PLANT APPLICATIONS

These bypass valves are specifically designed to protect truck and plant pumps from damage due to excessive pressure while providing the industry's best bypass flow rates across a full range of set pressures. They feature wide open flow channels with an orifice weep hole chamber to prevent the valve from slamming open / closed. The weep hole chamber also helps prevent valve seat chatter by allowing constant pressure communication between both the upstream and downstream side of the seat.

FEATURES

- All ductile iron body and bonnet or stainless steel option
- All stainless steel wetted components
- Heavy duty protective stem cap
- Wide open flow channels for industry best flow rates
- Orifice weep hole to maintain constant pressure above and below valve seat
- Large range of set pressure springs
- Weldable steel NPT and socket weld flanges
- Zinc dichromate finish for maximum corrosion resistance
- Available with or without flanges factory assembled
- Flanges available 1-1/4" through 2" NPT and socket weld construction
- Universal 4 bolt, flanged body configuration
- Two 1/4" FNPT plugged auxiliary pressure ports
- Factory set at 125 PSI
- Alternative springs available: ME840-16-108-40 (20-40 PSI)

ME840-16-108-70 (40-70 PSI) ME840-16-108-90 (70-90 PSI)







Bypass Valves - NPT Flange Configurations					
Pa	Part No.		Standard	Flange	
WCC A216 Steel	CF8M Stainless Steel	Description	Spring Range ⁽¹⁾	Type ⁽²⁾	
ME840-10-125	ME840SS-10-125	1-1/4" FNPT High Flow Bypass Valve	90-125 PSI	Α	
ME840C-10-125	ME840SSC-10-125	1-1/4" FNPT Classic Flow Bypass Valve	90-125 PSI	Α	
ME840-12-125	ME840SS-12-125	1-1/2" FNPT High Flow Bypass Valve	90-125 PSI	Α	
ME840C-12-125	ME840SSC-12-125	1-1/2" FNPT Classic Flow Bypass Valve	90-125 PSI	Α	
ME840-16-125	ME840SS-16-125	2" FNPT High Flow Bypass Valve	90-125 PSI	Α	
ME840C-16-125			Α		
ME840-125	ME840SS-125	1-1/4"-2" Universal High Flow Bypass w/o Flanges	90-125 PSI	В	
ME840C-125	ME840SSC-125	1-1/4" -2" Universal Classic Flow Bypass w/o Flanges	90-120 PSI	В	



ME840-16-104 Standard Poppet

- (1) Alternate spring ranges available. Please see replacement parts section in back of catalog
- (2) See page 67 for flange options

Bypass Valves - Weld Flange Configurations					
Part No. CF8M Stainless		Description Star Spring		Flange Type ⁽²⁾	
WCC A216 Steel	Steel		3 . 3	71.	
ME841-10-125	ME841SS-10-125	1-1/4" Weld Flange High Flow Bypass Valve	90-125 PSI	Α	
ME841C-10-125	ME841SSC-10-125	1-1/4" Weld Flange Classic Flow Bypass Valve	90-125 PSI	Α	
ME841-12-125	ME841SS-12-125	1-1/2" Weld Flange High Flow Bypass Valve	90-125 PSI	Α	
ME841C-12-125	ME841SSC-12-125	1-1/2" Weld Flange Classic Flow Bypass Valve	90-125 PSI	Α	
ME841-16-125	ME841SS-16-125	2" Weld Flange High Flow Bypass Valve	90-125 PSI	Α	
ME841C-16-125	ME841SSC-16-125	2" Weld Flange Classic Flow Bypass Valve	90-125 PSI	А	



(2) See page 67 for flange options





*Designed to create higher differential pressure and increased poppet travel in low flow applications such

as bobtails

FOR DISPENSING APPLICATIONS

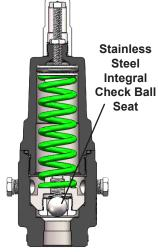
Intended for use in small cylinder filling applications as a bypass and primer valve for turbine style dispensing pumps. These bypass valves feature a special "check ball" mechanism that helps eliminate vapor from liquid while keeping the pump flooded and properly primed. The priming and vapor elimination features in combination with the high flow bypass design significantly reduces pump wear and promotes seal longevity.

FEATURES

- Ductile iron body and bonnet construction
- · Large range of set pressure springs
- Two 1/4" FNPT plugged auxiliary pressure ports (outlet side)
- · Stainless steel main valve poppet
- · Heavy duty protective stem cap
- Available in 3/4" & 1" FNPT threaded versions
- · Factory set at 125 PSI
- · Durable powder coat finish
- Alternative springs available: ME840-8-108-60 (25-60 PSI)
 ME840-8-108-225 (100-225 PSI)







ME840-8-150



Part No.	Description	Standard Spring Range*
ME840-6-150	3/4" FNPT High Flow Bypass Valve	50-150 PSI
ME840-8-150	1" FNPT High Flow Bypass Valve	50-150 PSI

^{*} Alternate spring ranges available. Please see replacement parts section in back of catalog

FOR PLANT APPLICATIONS

Specifically designed for plant systems where maximum bypass flow is necessary to protect the pump from rapid pressure changes or over pressurization. Perfectly suited for 4" base mount pumps or larger pump applications.

FEATURES

ME840-24-3F

- Ductile iron body and bonnet construction
- · All stainless steel internal wetted components
- Bonnet / seat positioned at 35° angle for maximum product flow
- Downstream bleed port to boost product flow during bypass
- Two 1/4" FNTP plugged auxiliary pressure ports
- Heavy duty protective stem cap
- · Factory set at 100 PSI
- · Durable powder coat finish



Part No. Description		Standard Spring Range*
ME840-24-100	3" FNPT High Flow Bypass Valve	50-100 PSI
ME840-24-200 3" FNPT High Flow Bypass Valve		100-200 PSI
ME840-24-3F-100	3" -300# Flanged High Flow Bypass Valve	50-100 PSI
ME840-24-3F-200	3" -300# Flanged High Flow Bypass Valve	100-200 PSI

^{*} Alternate spring ranges available. Please see replacement parts section in back of catalog



EXCELA-FLANGE™ HOSE END VALVES

The ME1075/ME1005 Series Excela-Flange™ Hose End Valves have been designed for optimized high flow performance and low emissions, utilizing a streamlined bonded seal and flow path. Featuring Stainless Steel construction for maximum service life while incorporating an integrated flange connection, swivel design and ergonomic nozzle grip.

ME1075 SERIES - LPG SERVICE (FKM)					
Part #	Description	Inlet (FNPT)	Outlet (F. Acme)		
ME1075	Valve Only - No inlet flange or swivel	-	1-3/4"		
ME1075-6	3/4" FNPT Inlet Flange- Factory installed	3/4"	1-3/4"		
ME1075-8	1" FNPT Inlet Flange- Factory installed		1-3/4"		
ME1075WS-6 3/4" FNPT Inlet Swivel- Factory installed		3/4"	1-3/4"		
ME1075WS-8	1" FNPT Inlet Swivel - Factory installed	1"	1-3/4"		

ACCESSORIES				
Part #	Material			
ME1075V-6FK	3/4" FNPT Inlet Flange Kit *			
ME1075V-8FK	1" FNPT Inlet Flange Kit *	Stainless		
ME857V-6	3/4" FNPT Inlet Swivel Kit *	Steel		
ME857V-8	1" FNPT Inlet Swivel Kit *			
MEP801 Hose End Valve Holster		Aluminum		

^{*} Kits include (4) Stainless cap screws and FKM flange seal o-ring

FEATURES

- Stainless Steel construction for maximum service life
- 4 bolt *Excela-Flange*™ inlet connection for quick service and replacement
- Integrated stainless swivel inlet design
- Vents less than .50cc for minimal loss of product at disconnect
- Split bonnet sealed packing chamber design to protects seals
- Dedicated internal operation spring for smooth performance
- Self-locking toggle handle prevents accidental valve discharge
- Toggle handle and stem assembly rotate 360°
- High flow design for increased operational efficiency
- Ergonomic nozzle grip with stainless steel 1 3/4" Female Acme insert

ME1005 SERIES - NH3 SERVICE (NEOPRENE)					
Part #	Description	Inlet (FNPT)	Outlet (F. Acme)		
ME1005	Valve Only - No inlet flange or swivel	-	1-3/4"		
ME1005-6	1005-6 3/4" FNPT Inlet Flange- Factory installed		1-3/4"		
ME1005-8	1" FNPT Inlet Flange- Factory installed	1"	1-3/4"		
ME1005WS-6 3/4" FNPT Inlet Swivel- Factory installed		3/4"	1-3/4"		
ME1005WS-8	1" FNPT Inlet Swivel - Factory installed	1"	1-3/4"		







ME1075N-8FK

ACCESSORIES				
Part # Description Ma				
ME1005N-6FK	3/4" FNPT Inlet Flange Kit *			
ME1005N-8FK	1" FNPT Inlet Flange Kit *	Stainless		
ME857N-6	3/4" FNPT Inlet Swivel Kit *	Steel		
ME857N-8	1" FNPT Inlet Swivel Kit *			
MEP801 Hose End Valve Holster Aluminu		Aluminum		





ME1005WS-8

for NH3



WEAR-RESISTANT BEARING MATERIAL

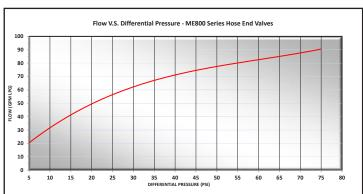
HOSE END VALVES

HIGH FLOW & LOW EMISSION

These hose end valves are leading the industry in minimal product loss during disconnect without sacrificing flow. They have instant full-on flow with the added protection of a quick closing, self-locking handle to prevent accidental opening of the valve during transport. They are designed to be used at the end of a filling hose on a bobtail, dispensing system or nurse tank.

HIGH FLOW

- All stainless steel component construction
- Molded and riveted on valve main seal
- Vents less than .50cc for minimal loss of product at disconnect
- · Self-locking toggle handle prevents accidental valve opening
- Toggle handle and stem assembly rotate 360°
- Durable ductile iron valve body with automotive grade powder coat finish
- Stainless steel 1-3/4" female Acme insert cast into the handle
- · No additional adapters or connectors needed for operation
- Optional extended version offers 6 inches of additional reach for filling underground containers or other hard to reach applications
- Optional composite style offers a durable lightweight handle that is resistant to frosting and cold transfer during the filling operation
- Optional factory installed *E-ZTurn* stainless steel swivel
- NOW AVAILABLE WITH FKM seals for endurance of high temperatures, contaiminated gas, propylene gas as well as many hydrocarbon gases.





Part No.	Inlet	Outlet	Outlet Appli	cation Handle	Handle	Factory Installed	Extended	Accessories	
T dicito.	(FNPT)	(F. Acme)	LPG	NH ₃ *	Style	Material	E-Z Turn Swivel	Version	Holster
ME800 *	1"	1-3/4"	Yes	Yes	Standard	Aluminum	No	No	MEP801
ME800-6 *	3/4"	1-3/4"	Yes	Yes	Standard	Aluminum	No	No	MEP801
ME800WS	1"	1-3/4"	Yes	Yes	Standard	Aluminum	Yes	No	MEP801
ME800C	1"	1-3/4"	Yes	Yes	Standard	Composite	No	No	MEP801
ME800CWS	1"	1-3/4"	Yes	Yes	Standard	Composite	Yes	No	MEP801
ME800G *	1"	1-3/4"	Yes	Yes	Fluted	Aluminum	No	No	MEP801
ME800G-6 *	3/4"	1-3/4"	Yes	Yes	Fluted	Aluminum	No	No	MEP801
ME800GWS	1"	1-3/4"	Yes	Yes	Fluted	Aluminum	Yes	No	MEP801
ME800GC	1"	1-3/4"	Yes	Yes	Fluted	Composite	No	No	MEP801
ME800GCWS	1"	1-3/4"	Yes	Yes	Fluted	Composite	Yes	No	MEP801
ME800EXT *	1"	1-3/4"	Yes	Yes	Standard	Aluminum	No	Yes	No
ME800EXTWS	1"	1-3/4"	Yes	Yes	Standard	Aluminum	Yes	Yes	No

^{*} To order FKM seal materials add "V" after the prefix part number - i.e. ME800V, ME800GV-6 WARNING - FKM seal materials are not compatible with NH₃ use





HOSE END VALVE LOCK

Designed to prevent valve operation while in place, eliminating the possibility of accidental discharge and/or theft of product. Simply slide the lock over the handle/bonnet of the hose end or quick acting dispensing valve. For maximum security a common padlock can be installed.

FEATURES

- · All stainless steel construction
- 3/8" diameter through holes for standard 2-1/2" shackle style padlock

_		Acce	ssories	
Part No.	Fits	2-1/2" Deep Shackle Padlock		
		Keyed Alike	Keyed Different	
ME540	ME800, ME810, ME820 Series	ME540P-KA	ME540P-KD	



ME540

HOSE END VALVE HOLSTERS

Designed to provide a durable and convenient receptacle to store bobtail hose end delivery valves during over-the-road transit. This holster can be mounted fully above deck or partially below deck in left or right hand hose reel applications with an ergonomic angle providing optimum conditions for delivery personnel.

- All aluminum and stainless steel construction
- Urethane anti-vibration valve sleeve to prevent incidental damage to delivery valve
- Machined adjustment ribs for easy, secure height adjustment
- Deck backing plate and all mounting hardware supplied







Part No.	Description	Fits	Accessories
MEP801	Bobtail Hose End Valve Holster - Aluminum	ME800 Series	MEP801H (Urethane Weather Hood)
MEP802	Bobtail Hose End Valve Holster - Aluminum w/ All Weather Hood	ME800 Series	MEP801-04 (Urethane Holster Strap)
MEP804	Bobtail Quick-Jaw Hose End Valve Holster - Aluminum w/ All Weather Hood	ME800 Series, AL363 or AL366 (Squibb Taylor)	MEP801H (Urethane Weather Hood) MEP801-04 (Urethane Holster Strap)

HOSE END SWIVEL CONNECTIONS

The *E-ZTurn* hose end swivel connector allows the hose end valve to rotate 360° creating an easier connection to the tank filler valve while under pressure. It also promotes hose life by preventing twisting and kinking during reeling and unreeling from hose reel.

FEATURES

- All stainless steel construction for maximum durability and corrosion resistance
- Large bearing surface for increased strength and durability
- 360° rotation under maximum working pressure of 400 psig
- Our LISTED seal pack design allows for extremely long life with no maintenance required
- · Straight through bore for unobstructed flow characteristics
- See low emission hose end valves for factory installed *E-ZTurn*



Part No.	Inlet (FNPT)	Outlet (MNPT)
ME850SS-6	3/4"	3/4"
ME850SS-6/8	3/4"	1"
ME850SS-8	1"	1"
ME850SS-8/6	1"	3/4"
ME850SS-10/8	1-1/4"	1"

GROUNDING STUD


Designed to help prevent static electricity from being generated due to friction from the pump. In some cases static electricity can build-up enough to create an ignition source and cause an explosion.

Part No.	Thread
МЕ4Н	3/8"-16
ME4H	3/8"-16



SMART INTERLOCK TECHNOLOGY

Designed to prevent a vehicle from being operated while the hose end delivery valve, loading line or wheel chocks are in use. The smart interlock technology connects directly to the Allison Automatic Transmission through the "Auxiliary Function Range Inhibit" or braking system for manual transmission vehicles. This revolutionary system incorporates the industry's best and most durable sensor, TURCK - which is backed with a lifetime product warranty.



#8,210,306

(MEC.) SMART INTERLOCK TECHNOLOGY FEATURES.

- "Potted" Turck proximity switch for maximum weather resistance and security against vibration
- Supplied with water tight conduit and necessary wiring hardware to reach 5' below deck with water tight receptacle plug

SENSOR BRACKET ASSEMBLY FEATURES

- Smart interlock technology
- Molded urethane sensor body housing for durability and maximum sensor protection
- Stainless steel all weather mounting band and hardware



SMART INTERLOCK TECHNOLOGY





MEP801PIH ME800 Not Included

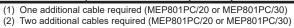
U.S. PATENT #8,132,639



Part No.	Description	Temperature Range	Accessories
ME200PIB	Sensor Bracket Assembly for ME200 Wheel Chocks	-20° to +160° F.	ME200EXT (Standoff Extension
ME200PIBK	Sensor Bracket Assembly with ME200 Wheel Chocks	-20° to +160° F.	Kit)
ME217PIB	Sensor Bracket Assembly for ME217 Series	-20° to +160° F.	
ME503PIB	Sensor Bracket Assembly for ME503-16 & ME252-16	-20° to +160° F.	
ME807PIB	Sensor Bracket Assembly for ME807 Series	-20° to +160° F.	
ME808PIB	Sensor Bracket Assembly for ME808 Series	-20° to +160° F.	
ME868PIB	Sensor Bracket Assembly for ME868 Valve Series	-20° to +160° F.	MEP801PC/20 (20' Proximity Cable)
MEP801PIH	Sensor Assembly with MEP801 Hose End Valve Holster	-20° to +160° F.	MEP801PC/30 (30' Proximity Cable)
МЕР802РІН	Holster W/Proximity Interlock Sensor Assembly with All Weather Hood	-20° to +160° F.	Includes Water Tight Receptacle Plug
MEP804PIH	Bobtail Quick-Jaw Hose End Valve		Theooptable Flag
MEP801PIK	Interlock Retro Fit Kit for MEP801 Hose End Valve Holster	-20° to +160° F.	
MEP801PIKL	Low Temperature Interlock Retro Fit Kit for MEP801 Hose End Valve Holster	-50° to +160° F.	
ME890PIB	Universal Sensor Bracket Assembly for Enclosures	-20° to +160° F.	



Smart Interlock Technology Wiring Harness Kits								
Part No.	Description	No. of Relays	LED Power Indicator	Inline Fuse	Cable Length	Accessories		
MEP801PCK/20		1	Yes	Yes	20'	MEP801PC/20 (20' Proximity		
MEP801PCK/30		1	Yes	Yes	30'	Cable)		
MEP802PCK/20	Wining Hornoo Kit	2 (1)	Yes	Yes	20'	MEP801PC/30		
MEP802PCK/30	Wiring Harness Kit	2 (1)	Yes	Yes	30'	(30' Proximity Cable)		
MEP803PCK/30		3 (2)	Yes	Yes	30'	Includes Water Tight Receptacle Plug		





QUICK ACTING DISPENSING VALVES

Dispensing valves are designed to be used at the end of a filling hose for bobtail, dispensing system or nurse tank filling operations. These valves have instant full-on flow with the added protection of a quick closing, self-locking handle to prevent accidental opening of the valve during transport.

FEATURES

- All stainless steel internal components
- Self-locking toggle handle prevents accidental operation
- Durable ductile iron valve body with automotive grade powder coat finish
- Toggle handle and stem assembly rotate 360°
- Stainless steel factory installed vent valve







Part No.			No.	Accessories			
		Inlet & Outlet	of	MNPT x	1-3/4 F. Acm	ne Adapter	
Angle	Globe	(FNPT)	Side Ports	Short Brass	Short Steel *	Extended Steel *	
ME810-4	ME820-4	1/2"	1	ME110 ME110C	-	ME635-4 ME635G-4	
ME810-6	ME820-6	3/4"	1	ME111 ME111C	ME111S ME111SC	ME635-6 ME635G-6	
ME810-8	ME820-8	1"	1	ME112 ME112C	ME112S ME112SC	ME635-8 ME635G-8	

^{*} Rated for LP-Gas & NH3



										Accessori	es
Part No.	Body	Inlet & Outlet	No. of	MNPT x 1-3/4 F. Acme Adapter							
T art No.	Style	(FNPT)	Side Ports	Short Brass	Short Steel ⁽¹⁾	Extended Steel (1)					
ME821-4	Globe	1/2"	2	ME110 ME110C	_	ME635-4 ME635G-4					
ME821-6	Globe	3/4"	2	ME111 ME111C	ME111S ME111SC	ME635-6 ME635G-6					
ME821B-4 (2)	Globe	1/2"	2	ME110 ME110C	_	ME635-4 ME635G-4					
ME821B-6 (2)	Globe	3/4"	2	ME111 ME111C	ME111S ME111SC	ME635-6 ME635G-6					

- (1) Rated for LP-Gas & NH₃
- (2) Includes MEJ400 Brass Vent Valve



- All stainless steel internal components
- Reduced size and weight for easier handling
- Self-locking toggle handle prevents accidental operation
- Durable ductile iron valve body with automotive grade powder coat finish
- Toggle handle and stem assembly rotate 360°
- Factory installed 1/4" FNPT plugged ports



FEATURES

to fit inside tank hood

installed on hose end valve

connection height

HOSE END FILL ADAPTERS

These adapters are intended to be attached to the LP-Gas delivery truck hose outlets. They feature minimal flow restriction which allows for fast delivery while providing an integral check valve to prevent further product loss if the tank fill valve fails to close. In the event the tank fill valve should fail, leave the fill adapter connected to the fill valve and disconnect the filler hose end valve. Then place the filler valve cap onto the fill adapter. The tank fill valve should be repaired immediately.

To increase flow up to 30 percent over standard hose end filler adapters use the ME578 hose end fill adapter. It is a full-flow, manually operated hose end fill adapter where the user controls whether the valve is open or closed, providing maximum protection against product discharge.

 Integral breakaway feature in the event of truck roll away leaving check intact on tank ME570, ME572, ME574, ME578 shortest overall height in the industry allowing adapters

ME571 has a floating internal seat design which allows check to swivel freely when

· Prevents pinching or cutting of the delivery hose on the protective tank collar

Eliminates unsafe stacking of multiple fill check adapters to obtain the desirable fill

• Optional heavy duty aluminum handle with a stainless steel 1-3/4" female Acme

ME571H has same features as standard ME571 but with 30% MORE FLOW

• Extended versions provide an additional 7" for use on underground tanks

Overall length allows adapter to fit inside protective tank collar

Eliminates dangerous extensions that do not incorporate

Hose End

1-3/4"

1-3/4"

· ME578 has a full-port design which allows for full flow

the appropriate fill check device

insert cast into the handle.

Filler Valve

Removable shutoff key and key ring supplied

ME570







ME571H









ME578-02

ME578-02

Extended

Factory

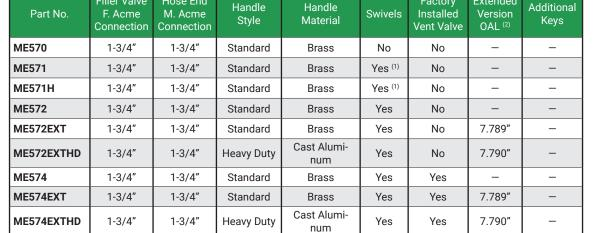
No

No

ME574EXT







Brass

Brass

(1) ME571 and ME571H allows the hose end valve to swivel while connected to the filler hose end adapter

Standard

Heavy Duty

(2) OAL includes free-spinning ACME caps

1-3/4"

1-3/4"



ME572EXTHD



ME578

ME578C

Yes

Yes

EXCESS FLOW WARNING

An excess flow valve is a protective device to help control the discharge of product in the event of complete breakage of pipe lines or hose rupture. However, an excess flow valve can only offer limited protection from gas discharge, because it will only close under those conditions which cause the flow through the valve to exceed its rated closing flow, and even when closed it necessarily allows some "bleed" past the valve.

Excess flow check valves have helped minimize gas loss in many incidents involving breakage of hoses and transfer piping. Thus, they do provide a useful safety function in LP-Gas systems. However, there have also been transfer system accidents where excess flow valves have been ineffective in controlling gas loss due to a variety of conditions and to the inherent limitations of these valves. This bulletin explains the protection excess flow valves can offer, points out conditions which can interfere with that protection, and offers suggestions for effective excess flow valve installation.

If any of the following conditions are present, an excess flow valve is not designed to close and may not provide protection:

- The piping system restrictions (due to pipe length, branches, reduction in pipe size, or number of other valves) decrease the flow rate to less than the valve's closing flow. (Valve should be selected by closing flow rating—not just by pipe size).
- 2. The break or damage to the downstream line is not large enough to allow enough flow to close the valve.
- A shutoff valve in the line is only partially open and will not allow enough flow to close the excess flow valve.
- LP-Gas pressure upstream of the excess flow valve, particularly due to low temperature, is not high enough to produce a closing flow rate.
- 5. Foreign matter is lodged in the valve and prevents closing.
- A build-up of process material, which may be found in LP-Gas, may occur over a period of time causing the valve to stick open and prevent proper operation.
- 7. The piping break or damage occurs upstream of an inline excess flow valve, so the escaping product is not passing through the valve.
- 8. The flow through the valve is in the wrong direction. (Excess flow valves only respond to flow in one direction.)
- 9. The excess flow valve has been damaged, or is otherwise not in operating condition.

Excess flow valves have numerous conditions where the valve may not operate correctly and should not be the sole means in the event a pipe is damaged and product needs to be controlled. It is recommended that another shutoff protection device be installed in addition to or instead of an excess flow valve to control the escape of product when a pipe is damaged.

Where excess flow valves are installed, they should be checked to see that:

- 1. They are installed in the correct direction—the arrow on the valve indicates the shutoff direction. (Excess flow valves only respond to flow in one direction.)
- The flow rating on the valve is proper for the installation.
 The rating must be above the normal system flow, but no higher than necessary, to prevent "nuisance" closing in normal conditions. If the manufacturer's catalog information is not sufficient, the valve suppliers can provide sizing assistance.
- To help avoid separating the upstream piping and valve, an in-line excess flow valve is installed to help pipe damage occur downstream.

When the excess flow valves can be examined separate from the line (before the installation or if removed for system maintenance), they should be checked to see that the parts are in good condition and that the poppet can be pushed fully closed.

Testing of Excess Flow Valves

In order to test an excess flow valve in a piping system, the flow through the valve must exceed the valve's closing rating. This test should only be attempted by trained personnel familiar with the process. If no one at the facility has experience in proper testing, outside expert help should be obtained. The exact procedure used may vary with the installation, gas discharge exposure, and availability of equipment.

In general, most testing makes use of the fact that excess flow valves are "surge sensitive" and will close quicker under a sudden flow surge than under steady flow. A sufficient surge can often be created by using a quick closing valve to control sudden, momentary flow into a tank or piping section containing very low pressure. An audible click from the excess flow valve (and corresponding stoppage of flow) indicates its closure.

A test involving venting gas to the atmosphere is hazardous and may be impractical or illegal.

Any test of any excess flow valve will not prove that the valve will close in an emergency situation, due to reasons cited before. This test will only check the valve's condition, and the flow rate sizing for those test conditions.

For additional information on excess flow valves contact your local distributor, Marshall Excelsior and refer to NFPA 58.



EXCELA-FLANGE™ EXCESS FLOW VALVES

MEC offers the <u>largest closing flow selection</u> in the industry. These excess flow valves are intended for use in liquid or vapor LP-Gas or NH₃ systems. These valves can be used for filling, withdrawal and vapor equalization in containers or line applications, specifically long lines or branch piping. This product is designed to protect against excessive discharge as a result of a break in the hose or piping system. The excess flow feature is designed to remain closed after activation until the system pressure equalizes on both sides of the shutoff poppet.

The ME883S-16 Series valves feature our new modular *Excela-Flange™* 4 bolt inlet flange design that can be easily adapted to both NPT thread or socket weld type B companion flanges ranging from 1-1/4" to 2" in diameter making it universal to piping sizes within this range. This innovative system allows installers the ability to eliminate unnecessary extra connections as well as possible leak points by integrating a convenient 4 bolt flange union at the valve inlet.

WARNING: An excess flow valve will not activate if there is a break or leak downstream of the valve that does not equal or exceed the closing flow of the valve or if the excess flow valve installed exceeds the flow capacity of the system. See the Excess Flow Warning page for more information regarding the use of excess flow devices.

FEATURES

- All models feature stainless steel stem, spring and valve guide
- Valve body: Ductile Iron / Shutoff poppet assy: zinc plated steel & stainless steel
- Available 2" NPT x 4 Bolt Type A Flange
- All models can be used with LP Gas or NH₃
- Available in a wide variety of closing flow rates see chart below
- 2" models available with CF8M Stainless Steel body & bonnet





2" NPT x 4 Bolt Flange

ME883SS-16/105 SS 2" NPT x 4 Bolt Flange

Part No.*				Mating	Weight (lbs.)	
Ductile Iron	CF8M Stainless Steel	Description	Closing Flow	Flange Type	Ductile	Stainless Steel
ME883S-10/42	-	1-1/4" MNPT x 4 Bolt Type A Flange Excess Flow	42		4.1	3.5
ME883S-16/80	ME883SS-16/80		80	В	4.1	3.5
ME883S-16/105	ME883SS-16/105	2" MNPT x 4 Bolt Type A Flange Excess Flow	105		4.23	4.0
ME883S-16/114	ME883SS-16/114	2 MINPT X 4 BOIL Type A Flange Excess Flow	114		4.23	4.0
ME883S-16/140	ME883SS-16/140		140		4.23	4.0

	Accessures					
Part No.						
Steel	CF8M Stainless Steel	Description				
MEP873	_	4 Bolt Type A Flange Valve Installation Tool w/ 1" Square Drive				
MEP183-102	_	Replacement Torque Posts				
ME842-16-107	ME842SS-16-107	2" FNPT Tapped 4 Bolt Type B Flat Face Flange Adapter				
ME843-16-107	ME843SS-16-107	2" Socket Weld 4 Bolt Type B Flat Face Flange Adapter				

WARNING - Reducing outlet pipe size below nominal inlet diameter could result in excess flow feature failing to close as designed Liquid Butane Capacity = Flow Rate x .94

Liquid Anhydrous Ammonia Capacity = Flow Rate x .90



Throw away that pipe wrench for GOOD!



EXCESS FLOW VALVES

MEC offers the <u>largest closing flow selection</u> in the industry. These excess flow valves are intended for use in liquid or vapor LP-Gas or NH₃ systems. These valves can be used for filling, withdrawal and vapor equalization in containers or line applications, specifically long lines or branch piping. This product is designed to protect against excessive discharge as a result of a break in the hose or piping system. The excess flow feature is designed to remain closed after activation until the system pressure equalizes on both sides of the shutoff poppet.

NOTE: Intended for direct installation into pressure vessels and/or piping.

WARNING: An excess flow valve will not activate if there is a break or leak downstream of the valve that does not equal or exceed the closing flow of the valve or if the excess flow valve installed exceeds the flow capacity of the system. See the Excess Flow Warning page for more information regarding the use of excess flow devices.

FEATURES

- All stainless steel internal components
- Integral breakaway feature leaves valve assembly intact with internal hex broach for easy removal











Part No.				Outlet	Closing Flow
Brass	Steel*	Stainless Steel*	Inlet MNPT	FNPT	GPM Propane
ME880-4/1.8	_	_	1/4"	1/4"	1.8
ME880-6/4.6	ME880S-6/4.6	ME880SS-6/4.6	3/4"	3/4"	4.6
ME880-6/14	ME880S-6/14	ME880SS-6/14	3/4"	3/4"	14
ME880-6/17	ME880S-6/17	ME880SS-6/17	3/4"	3/4"	17
ME880-6/22	ME880S-6/22	ME880SS-6/22	3/4"	3/4"	22
ME880-6/28	ME880S-6/28	ME880SS-6/28	3/4"	3/4"	28
ME880-10/32	ME880S-10/32	ME880SS-10/32	1-1/4"	1-1/4"	32
ME880-10/42	ME880S-10/42	ME880SS-10/42	1-1/4"	1-1/4"	42
ME880-12/95	_	_	1-1/2"	1-1/2"	95
ME880-16/80	ME880S-16/80	ME880SS-16/80	2"	2"	80
ME880-16/105	ME880S-16/105	ME880SS-16/105	2"	2"	105
ME880-16/114	ME880S-16/114	ME880SS-16/114	2"	2"	114
ME880-16/140	ME880S-16/140	ME880SS-16/140	2"	2"	140
_	ME882S-16/80	_	2"	2" MNPT	80
_	ME882S-16/105	_	2"	2" MNPT	105
_	ME882S-16/114	_	2"	2" MNPT	114
_	ME882S-16/140	_	2"	2" MNPT	140
-	ME880S-24/265	_	3"	3"	265
_	ME880S-24/350	_	3"	3"	350
_	ME882S-24/265	-	3"	3" MNPT/2" FNPT	265
_	ME882S-24/350	-	3"	3" MNPT/2" FNPT	350

WARNING - Reducing outlet pipe size below nominal inlet diameter could result in excess flow feature failing to close as designed

Liquid Butane Capacity = Flow Rate x .94

Liquid Anhydrous Ammonia Capacity = Flow Rate x .90



EXCESS FLOW VALVES

2" FNPT X 2" FNPT

Inline excess flow valves are designed for liquid or vapor service applications where pipe size transitions and long piping runs are present and render tank mounted excess flow protection inadequate to safely service the system. The high flow rate design can be installed in any orientation and ensures maximum transfer efficiency while minimizing pump and line cavitation.

NOTE: Due to brass body construction this product cannot be used for NH3 applications.

FEATURES

- All stainless steel internal components
- · Precision machined
- · Threaded poppet design to maximize reliability in service
- Generous flow path provides low pressure drop, minimizing pump cavitation



ME884-16 Series

Part No.	Inlet Connection	Outlet Connection	Wrench Flats	Overall Length OAL	"X" Liquid Propane Approx. Closing Flow (GPM)
ME004 16/"V"	2" FNPT	2" FNPT	3.00"	4.40"	170
ME884-16/"X"	Z FINPT	Z FNPI	3.00	4.40	230

WARNING: Reducing outlet pipe size below nominal inlet diameter could result in excess flow feature failing to close as designed.

Liquid Butane Capacity = Flow Rate x 0.94

2", 3" & 4" FULL INTERNAL FOR FLANGE MOUNTING IN CONTAINER SERVICE

Full internal excess flow valves are designed for service applications where the tank flange is constructed with internal NPT threads and not configured to accept an internal valve assembly. These valves can be utilized for liquid filling, withdrawal applications as well as vapor equalization. The high flow rate design ensures maximum transfer efficiency while minimizing pump cavitation.

If vapor riser piping is utilized in conjunction with these full internal excess flow valves to direct flow into the vessel vapor space, the riser pipe diameter must be a minimum of two times the valve thread connection size to ensure no restriction in flow through the side openings on the excess flow valve.

The full internal flange mounted configuration allows for easy serviceability by dropping the flange connection while completely enclosing the excess flow device within the flange for enhanced protection during a fire event. The full internal configuration also ensures that no piping loads or stresses are imposed onto the excess flow device as it is captured between the mating flanges joint.



ME3500-16 Series 2" MNPT

- Precision machined
- · Generous flow channels provide low pressure drop, minimizing pump cavitation
- Cotter pin design prevents loss of spring retainer due to vibration in service
- All stainless steel construction

Part No.	Inlet Flange (NPT)	Effective Thread (Approx.)	Liquid Propane Approx. Closing Flow (GPM)	Installation Hex Tool	Tank Opening	Outside Diameter
ME3500-16/75			75			
ME3500-16/125	2"	3/4"	125	MEP200FIR	3-1/2"	6-1/2"
ME3500-16/150			150			
ME3500-24/150			150			
ME3500-24/200	3"	1"	200	MEP300FIR	4-1/2"	8-1/4"
ME3500-24/250			250			
ME3500-32/500	4"	1-1/16"	500	MEP3500	5-1/2"	10"



2" & 3" MNPT x MNPT - FOR CONTAINER SERVICE APPLICATIONS

Full internal/in-line excess flow valves are designed for container service applications where the tank is constructed with threaded full or half couplings. These valves can be utilized for liquid filling, withdrawal applications as well as vapor equalization. The high flow rate design ensures maximum transfer efficiency while minimizing pump cavitation.

If vapor riser piping is utilized in conjunction with these full internal excess flow valves to direct flow into the vessel vapor space, the riser pipe diameter must be a minimum of two times the valve thread connection size to ensure no restriction in flow through the side openings on the excess flow valve.





- · All CF8M stainless steel construction
- Precision machined
- · Generous flow channels provide low pressure drop, minimizing pump cavitation
- · Cotter pin design prevent loss of spring retainer due to vibration in service

Part No.	Inlet Connection (MNPT)	Outlet Connection (NPT)	Wrench Flats	Liquid Propane Approx. Closing Flow (GPM)
ME3600-16/75		2" MNPT		75
ME3600-16/125	2" MNPT	&	2.50" Hex	125
ME3600-16/150		1-1/4" FNPT		150
ME3600-24/150		3" MNPT		150
ME3600-24/200	3"MNPT	&	3.75" Hex	200
ME3600-24/250		2" FNPT		250



EXCELA-FLANGE™ HIGH FLOW BACK CHECK VALVES

The ME873S Series valves feature our new modular *Excela-Flange*™ 4 bolt inlet flange design that can be easily adapted to both NPT thread or socket weld type B companion flanges ranging from 1-1/4″ to 2″ in diameter making it universal to piping sizes within this range. This innovative system allows installers the ability to eliminate unnecessary extra connections as well as possible leak points by integrating a convenient 4 bolt flange union at the valve inlet. Marshall Excelsior High Flow back check valves provide back flow protection to container openings or liquid lines where flow is intended for one direction. The valve is normally held closed until pressure activates the valve when flow is directed into piping or containers causing the back check to open. When flow stops or reverses, the check returns to the closed position. All MEC High Flow Back Check valves are supplied with o-ring soft seats, which can be removed for metal to metal seating. Also available with permanently bonded on main valve seals (SBN).







ME873SBN -24 (SBN - BONDED SEAT)

FEATURES

- Universal seat Remove O-ring seal to create metal to metal seating surface or (SBN) bonded seat
- Up to 20% MORE FLOW than nearest competitor
- Maximum product flow achieved by full port and stem travel design
- · All models feature stainless steel stem, spring and valve guide
- Valve body: Ductile Iron / Shutoff poppet assy: steel & stainless steel
- Available in 1-1/4" NPT, 2" NPT and 3" NPT x 4 Bolt Type A Flange
- All models can be used with LP Gas or NH₃
- Universal 4 bolt flange inlet type A
- All models now available with CF8M Stainless Steel body & bonnet

Par	t No. *		Propane Flow @		Weight (lbs.)	
Ductile Iron	CF8M Stainless Steel	Description	10 PSIG Pressure Differential	Mating Flange Type	Standard	Stainless Steel
ME873S-10	ME873SS-10	1-1/4" MNPT x 4 Bolt Type A Flange BCV	61	В	4.1	3.5
ME873SBN-10	ME873SSBN-10	1-1/4" MNPT x 4 Bolt Type A Flange BCV (SBN) Bonded Seat	01	В	4.1	3.5
ME873S-16	ME873SS-16	2" MNPT x 4 Bolt Type A Flange BCV	187	D	4.2	4.0
ME873SBN-16	ME873SSBN-16	2" MNPT x 4 Bolt Type A Flange BCV (SBN) Bonded Seat	187	В	4.2	4.0
ME873S-24	ME873SS-24	3" MNPT x 4 Bolt Type A Flange BCV	449	В	7.0	7.0
ME873SBN-24	ME873SSBN-24	3" MNPT x 4 Bolt Type A Flange BCV (SBN) Bonded Seat	449	В	7.1	7.0

^{*} Replacements o-rings available upon request. See Replacement Parts section.

NOTE: Liquid Butane Capacity = Flow Rate x .94 Liquid Anhydrous Ammonia Capacity = Flow Rate x .90



HIGH FLOW BACK CHECK VALVES

These back check flow valves lead the industry with up to 20% More Flow than the nearest competitor. Back check valves provide flow protection to container openings or liquid lines where flow is intended for one direction. The valve is normally closed until pressure activates the valve when flow is directed into piping or containers causing the back check to open. When flow stops or reverses, the check returns to the closed position.

These valves come with dual seating capabilities or an optional bonded soft seat on 2 and 3" models. With the dual seating capabilities, the factory installed O-ring provides a leak-free, soft seat seal which enables repair and maintenance to be done on depressurized plumbing. Remove the O-ring to allow metal-to-metal seating with a minimal leak seal to restrict flow in case of a break in the line.

NOTE: Leaving the O-ring soft seat installed on the valve will require a minimum of 15 psig pressure differential between the transfer line and container to unseat the valve and allow it to fully open.

FEATURES

- Up to 20% More Flow than nearest competitor
- Maximum flow achieved by full port and increased stem travel design
- Integral breakaway feature leaves valve assembly intact with internal hex broach for easy removal
- · All stainless steel internal components
- Dual purpose seat reduces inventory from 2 to 1



ME870 Series Shown with O-Ring Soft Seat



ME870S Series Shown with O-Ring Removed for Metal-to-Metal Seat







ME870SBN-24 Shown with Bonded Soft Seat

	High Flow Back Check Valves					
	Part No.			Outlet	Propane Flow at 10 PSIG	
Brass	Steel*	Stainless Steel*	Inlet FNPT	MNPT	Pressure Differential	
ME870-6	ME870S-6	ME870SS-6	3/4"	3/4"	24	
ME870-10	ME870S-10	ME870SS-10	1-1/4"	1-1/4"	61	
ME870-12	_	_	1-1/2"	1/2"	112	
ME870-16	ME870S-16	ME870SS-16	2"	2"	187	
_	ME872S-16	_	2" MNPT	2"	187	
-	ME870S-24	-	3"	3"	449	
_	ME872S-24	_	2" FNPT/ 3" MNPT	3"	449	
_	ME872S-24SP**	_	2" FNPT	3"	449	

- * Rated for LP-Gas & NH
- ** Includes removable o-ring

	High Flow Back Check Valves w/ Bonded Soft Seat					
	Part No.		Inlet	Outlet	Propane Flow at 10 PSIG	
Brass	Steel*	Stainless Steel*	FNPT	MNPT	Pressure Differential	
_	ME870SBN-10	_	1-1/4"	1-1/4"	61	
_	ME870SBN-16	_	2"	2"	187	
	ME872SBN-16	_	2" MNPT	2"	187	
_	ME870SBN-24**	-	3"	3"	449	
_	ME872SBN-24	-	2" FNPT/ 3" MNPT	3"	449	
_	ME872SBN-24SP	_	2" FNPT	3"	449	

^{*} Rated for LP-Gas & NH₃

Liquid Butane Capacity = Flow Rate x .94 Liquid Anhydrous Ammonia Capacity = Flow Rate x .90



^{**} Use for high flow transport applications

BACK PRESSURE CHECK VALVES

2" & 3" FULL INTERNAL FOR FLANGED INSTALLATION

Full internal back check valves are designed for liquid filling service applications where the tank flange is constructed with internal NPT threads and not configured to accept a traditional threaded back check valve assembly. The high flow rate design ensures maximum transfer efficiency while minimizing pump cavitation.

If vapor riser piping (Spray fill) is utilized in conjunction with these full internal back check valves to direct flow into the vessel vapor space, the riser pipe diameter must be a minimum of two times the valve thread connection size to ensure no restriction in flow through the side openings on the back check valve.

The full internal flange mounted configuration allows for easy serviceability by dropping the flange connection while completely enclosing the back check device within the flange for enhanced protection during a fire event. The full internal configuration also ensures that no piping loads or stresses are imposed onto the back check device as it is captured between the mating flanges joint.





- · Precision machined
- Generous flow channels provide low pressure drop, minimizing pump cavitation
- All CF8M stainless steel construction ensures long service life
- · Speeds up filling operations in bulk plant operations

Part No.	Flange Connection	Differentia	pane Flow Il Pressure PM)	Overall Length	Threaded End to	End to Hex		
	(MNPT)	5 PSIG	10 PSIG		Port	Tool		
ME3400-16	2"	224	326	5-1/8"	1-3/4"	MEP200FIR	1.8	
ME3400-24	3"	460	650	5-1/2"	1-13/32"	MEP300FIR	3.6	



™ HIGH FLOW BACK CHECK VALVES

SOCKET WELD STYLE

These *Excela-Flange*™ High Flow Socket Weld Back Check valves lead the industry with up to 20% More Flow than the nearest competitor. Back check valves provide flow protection to container openings or liquid lines where flow is intended for one direction. The valve is normally closed until pressure activates the valve when flow is directed into piping or containers causing the back check to open. When flow stops or reverses, the check returns to the closed position.

Featuring socket weld connection points, these valves are ideally suited for inline applications where welded piping construction is desired, such as in a bobtail spray fill / bypass return combination line. A perfect companion to the MEC *Excela-Flange*™ product line. Only available with metal-to-metal seat due to high heat associated with socket weld construction/installation.

FEATURES

- Up to 20% More Flow than nearest competitor
- Maximum flow achieved by full port and increased stem travel design
- Integral breakaway feature leaves valve assembly intact
- All stainless steel internal components
- · High temperature Inconel spring withstands heat from welding







Part No.		Inlet	Outlet	Propane Flow @ 10 PSIG	Weight (lbs.)	
WCC A216 Steel	CF8M Stainless Steel	Socket Weld	Socket Weld	Pressure Differential	Weight (ibs.)	
ME870SW-16	ME870SSW-16	2" Female	2" Male	189	1.77	

NOTE: Rated for LP-Gas & NH

Liquid Butane Capacity = Flow Rate x .94

Liquid Anhydrous Ammonia Capacity = Flow Rate x .90

WELDABLE NPT SWIVEL CONNECTOR JOINTS

The ME691 and ME693 series weldable NPT swivel joints are intended for use anywhere that welded piping is desired but NPT threaded flex lines must be installed to protect against vibration and/or fixed piping metal fatigue. The weld end features a unique butt weld/socket weld end that is universal for either connection type. The NPT end features a crimped female swivel with a tapered internal seat ideal for sealing on all standard male NPT flex line connectors. These connectors are ideal for both mobile and stationary applications such as pump inlet/outlet, meter inlet, or hose reel inlet piping transitions.

- Compact high grade plated steel construction
- Universal butt weld/socket weld end connection
- Universal tapered FNPT seat design
- Ready to weld without surface preparation
- Rated 400 WOG for LPG & NH₂ applications

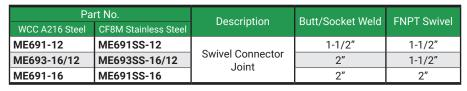


ME691-16



ME693-16/12







HIGH FLOW DOUBLE BACK CHECK FILL VALVES

MEC High Flow Double Back Check Valves provide back flow protection to container openings or liquid lines where flow is intended in one direction. The valve is normally held closed until pressure activates the valve when flow is directed into piping or containers causing the double back check to open. When flow stops or reverses, both checks return to the closed position. All MEC High Flow Double Back Check Valves are supplied with the correct ACME cap and chain assembly, as well as factory installed hydrostatic relief protection.

FEATURES

- Primary Seat Creates metal to metal seating surface
- Secondary Seat bonded nitrile soft seat for a leak free seal
- Up to 20% More Flow than nearest competitor
- Maximum product flow achieved by full port and stem travel design
- All models feature stainless steel stem, spring and valve guide in body check assembly
- Built in hydrostatic relief valve
- For use with LP Gas ONLY





Part No.		Propane Flow			
	Description	Differential Pressure			
		10 PSI	25 PSI	50 PSI	
ME869-16	Double Back Check Valve 2" MNPT x 3-1/4" M. Acme	195	296	416	

HIGH FLOW SINGLE & DOUBLE BACK CHECK FILL VALVES

MEC high flow single & double back check fill valves provide back flow protection to container openings or liquid lines where flow is intended in one direction. The valve is normally held closed until pressure activates the valve when flow is directed into piping or containers causing the back check to open. When flow stops or reverses, the check returns to the closed position. All MEC High Flow Back Check Valves are supplied with the correct ACME cap and chain assembly.

FEATURES

- Double check primary seat creates metal to metal seating surface
- Double check secondary seat is a soft seat for a leak free seal
- Up to 30% MORE FLOW than nearest competitor
- · Maximum product flow achieved by full port and maximum stem travel design
- All models feature a brass stem, stainless steel spring and bronze valve guide in body check assembly
- For use with LP Gas Only

Part No.	Description	Differential Flow GPM/ LPG @ 10 PSI
ME3194C	Single Back Check Fill Valve 3-1/4" M. Acme x 3" MNPT	365
ME3197C	Double Back Check Fill Valve 3-1/4" M. Acme x 3" MNPT	285

NOTE: For use with LPG only








ME3194C

EXCELERATOR™ 1-1/4" INTERNAL COMBINATION VALVE

The **ME1000 Series Internal Combination Valve** is uniquely designed to incorporate the full functionality of the primary internal control valve and excess flow protection, followed by a fully integrated positive shut-off downstream valve section, plus incorporation of the stainless steel filter element section of a traditional Y-Strainer, all packed neatly into one compact unit. This all leads to a combination construction with reduced connection joints, leak points and overall weight, perfectly suited for liquid or vapor withdrawal in dispenser and nurse tank applications along with emergency liquid withdrawal on stationary and mobile tanks, among many other applications for this universal valve series. The ME1000 series features a range of excess flow closing springs and the universal tee body design ships complete with the bottom port factory plugged, allowing for plumbing configurations in tight clearance areas.

The ME1000 Series is also designed to utilize the standard ME990 Series internal valve packing glands for ease of serviceability.



- Durable 316 CF8M stainless steel cast body
- · All stainless internal component construction
- 1-1/4" MNPT internal valve inlet connection with 2 outlets
- 1/4" NPT plugged auxiliary port
- · Standard 40 mesh strainer screen factory installed
- · Large variety of excess flow closing values
- · Factory installed plug (bottom outlet)
- · Industry's fastest bleed time
- · Removable data plate
- · Less weight (9.6 lbs vs. approximitely 20 lbs)
- · Fewer leak points
- Standard construction utilizes Nitrile seals
- · Also available with FKM seals
- (L) LISTED for LPG & NH, service
- Rulon[™] bearing on stub shaft
- · Integrated shutoff valve pilot feature

Part No. *	Inlet	Outlet #1	Outlet #2	Optional Liquid Closing Flow Values**	Latch/ Actuator Type	Accessories
ME1000-10-A/"X"					-	
ME1000A-10-A/"X"		1" FNPT	1" FNPT		Pneumatic	
ME1000AR-10-A/"X"		I FINE	I FINE I	"X"	Rotary	ME1000F-101-20
ME1000M-10-A/"X"				40 GPM	Manual Latch	20 mesh strainer screen
ME1000-10-B/"X"		1" FNPT	1-1/4" FNPT	50 GPM 70 GPM	_	ME1000F-101-80
ME1000A-10-B/"X"					Pneumatic	80 mesh strainer
ME1000AR-10-B/"X"					Rotary	screen
ME1000M-10-B/"X"	1-1/4"				Manual Latch	ME1000F-101-100
ME1000-10-C/"X"	MNPT		1" FNPT		_	100 mesh strainer screen
ME1000A-10-C/"X"		1-1/4" FNPT			Pneumatic	Scieen
ME1000AR-10-C/"X"		1-1/4 1101 1	1 1101 1	"X"	Rotary	
ME1000M-10-C/"X"				55 GPM	Manual Latch	NOTE: 40 mesh replacement
ME1000-10-D/"X"				70 GPM 95 GPM	_	also available - see replacement parts
ME1000A-10-D/"X"		1-1/4" FNPT	1-1/4" FNPT	95 GPIVI	Pneumatic	section
ME1000AR-10-D/"X"		I-I/4 FINEI	I-I/4 FINEI		Rotary	
ME1000M-10-D/"X"					Manual Latch	

^{*} Indicate desired excess flow closing value when ordering - see chart for values - i.e. ME1000-10-A/50 (50 GPM) To order FKM add "V" after the prefix part number i.e. ME1000V-10-A/70



^{**} For NH₂ multiply GPM by .90

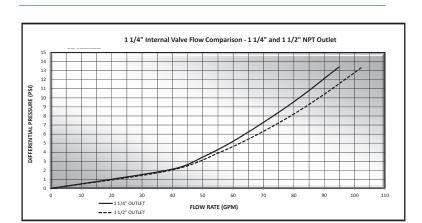
EXCELERATOR™ INTERNAL VALVES

1-1/4" THREADED

Intended for use on bobtail trucks and storage tanks with 1-1/4" threaded connections in directional or bidirectional flow applications. Provides both manual shut-down as well as excess flow closing in the event of the piping being separated from the valve. Can be equipped with manual latch, pneumatic or rotary actuator, open/ closing devices. All valve models are equipped with a break-away feature in the cast body which permits the piping to shear off in the event of side impact, leaving the valve poppet intact and protecting the tank from catastrophic product loss. FOR LIOUID OR VAPOR SERVICE APPLICATIONS.

FEATURES

- Durable 316 CF8M stainless steel cast body
- · All stainless internal component construction
- Hexagonal installation flats to fit standard 2-3/8" hex socket wrench
- · Precision machined hard coated stem
- · Fully retained Nitrile seat disc
- · Large variety of excess flow closing values
- · Roller cam actuation
- · Industry's fastest bleed time
- · Removable data plate
- · Industry's easiest valve to service
- · Standard construction utilizes Nitrile seals
- · Also available with FKM or FFKM seals
- USTED for LPG & NH, service (ME990-10 SERIES ONLY)
- Rulon[™] bearing on stub shaft





"X"	1-1/4" Valve Liquid Closing Flow Values
35	35 GPM LPG Closing Flow
55	55 GPM LPG Closing Flow
85	85 GPM LPG Closing Flow

NOTE: For NH₃ multiply GPM by .90

Part No. *	Description
ME990-10-"X"	1-1/4" MNPT x 1-1/4" FNPT Internal Valve
ME990-10/12-"X"	1-1/4" MNPT x 1-1/2" FNPT Internal Valve
ME990A-10-"X"	1-1/4" MNPT x 1-1/4" FNPT Internal Valve - with Pnuematic Actuator
ME990A-10/12-"X"	1-1/4" MNPT x 1-1/2" FNPT Internal Valve - with Pnuematic Actuator
ME990AR-10-"X"	1-1/4" MNPT x 1-1/4" FNPT Internal Valve - with Rotary Actuator
ME990AR-10/12-"X"	1-1/4" MNPT x 1-1/2" FNPT Internal Valve - with Rotary Actuator
ME990M-10-"X"	1-1/4" MNPT x 1-1/4" FNPT Internal Valve - with Manual Latch
ME990M-10/12-"X"	1-1/4" MNPT x 1-1/2" FNPT Internal Valve - with Manual Latch

^{*} Indicate desired excess flow closing value when ordering - see chart for values - i.e. ME990-10-85 (85 GPM)
To order FFKM add "K" after the prefix part number i.e. ME990K-10-85
To order FKM add "V" after the prefix part number i.e. ME990V-10-85



EXCELA-FLANGE™ INTERNAL VALVES

1-1/4" MNPT x 4 BOLT FLANGE

The ME991-10 Series valves feature our new modular *Excela-Flange*™ 4 bolt outlet flange design that can be easily adapted to both NTP thread or socket weld type B companion flanges (ME842 & ME843 Series) ranging from 1-1/4″ to 2″ in diameter making it universal to piping sizes within this range. This innovative system allows installers the ability to eliminate unnecessary connections as well as possible leak points by integrating a convenient 4 bolt flange union at the valve outlet. Intended for use on bobtail trucks and storage tanks with 1-1/4″ threaded connections in directional or bi-directional flow applications. Provides both manual shut-down as well as excess flow closing in the event of the piping being separated from the valve. Can be equipped with manual latch, pneumatic or rotary actuator, open/ closing devices. All valve models are equipped with a break-away feature in the cast body which permits the piping to shear off in the event of side impact, leaving the valve poppet intact and protecting the tank from catastrophic product loss. FOR LIQUID OR VAPOR SERVICE APPLICATIONS.

NOTE: See pages 109-111 for flanged deminsions and installation torque values.

FEATURES

- Durable 316 CF8M stainless steel cast body
- All stainless internal component construction
- · Precision machined hard coated stem
- · Fully retained nitrile seat disc
- · Large variety of excess flow closing values
- Roller cam actuation
- Industry's fastest bleed time
- Removable data plate
- Industry's easiest valve to service
- Standard construction utilizes nitrile seals
- Also available with FKM or FFKM seals
- LISTED for LPG & NH, service
- Rulon[™] bearing on stub shaft
- 4 Bolt universal outlet flange for built in union joint



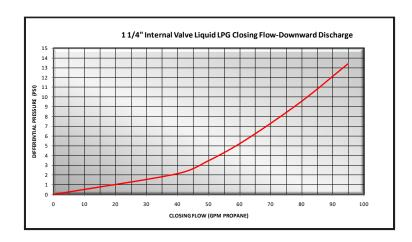
ME991-10 Series 1-1/4" MNPT x 4 Bolt Type A Flanged Internal Valve

"X"	1-1/4" Valve Liquid Closing Flow Values
35	35 GPM LPG Closing Flow
55	55 GPM LPG Closing Flow
85	85 GPM LPG Closing Flow

NOTE: For NH_a multiply GPM by .90

Part No.*	Description	Mating Flange Type	Weight (lbs.)
ME991-10-"X"	1-1/4" MNPT x 4 Bolt Type A Flange Internal Valve	В	5.7
ME991A-10-"X"	1-1/4" MNPT x 4 Bolt Type A Flange Internal Valve - w/Pneumatic Actuator	В	9.5
ME991AR-10-"X"	1-1/4" MNPT x 4 Bolt Type A Flange Internal Valve - w/Rotary Actuator	В	10.2
ME991M-10-"X"	1-1/4" MNPT x 4 Bolt Type A Flange Internal Valve - w/Manual Latch	В	5.7

^{*} Indicate desired excess flow closing value when ordering - see chart for values - i.e. ME991-10-85 (85 GPM) To order FFKM add "K" for after the prefix part number i.e. ME991K-10-35 To order FKM add "V" after the prefix part number i.e. ME991V-10-35



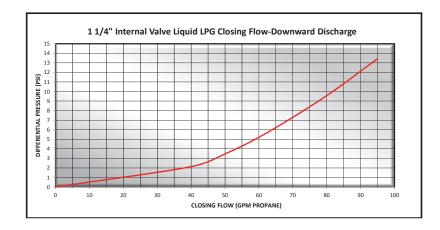


EXCELERATOR™ INTERNAL VALVES

1-1/4" THREADED TEE BODY

Intended for use on bobtail trucks and storage tanks with 1-1/4" threaded connections in directional or bi-directional flow applications. Provides both manual shut-down as well as excess flow closing in the event of the piping being seperated from the valve. Can be equipped with manual latch, pneumatic or rotary actuator, open/ closing devices. All valve models are equipped with a break-away feature in the cast body which permits the piping to shear off in the event of side impact, leaving the valve poppet intact and protecting the tank from catastrophic product loss. The tee body features an additional FNPT side discharge port.

FOR LIQUID OR VAPOR SERVICE APPLICATIONS.





ME992-10 Series 1-1/4" NTP Tee Body Internal Valve

FEATURES

- Durable 316 CF8M stainless steel cast body
- · All stainless internal component construction
- Precision machined hard coated stem
- · Fully retained nitrile seat disc
- · Large variety of excess flow closing values
- Roller cam actuation
- Industry's fastest bleed time
- Removable data plate
- Industry's easiest valve to service
- Standard construction utilizes nitrile seals
- Available with Neoprene, FKM, or FFKM seals
- Un LISTED for LPG & NH₃ service
- Rulon™ bearings on stem and stub shafts

"X"	1-1/4" Valve Liquid Closing Flow Values
35	35 GPM LPG Closing Flow
55	55 GPM LPG Closing Flow
85	85 GPM LPG Closing Flow

NOTE: For NH₃ multiply GPM by .90

MEC <i>Excelerator</i> ™ 1-1/4" Threaded Tee Body Internal Valves						
Part No. *	rrt No. * Description					
ME992-10-"X"	1-1/4" MNPT x 1-1/4" FNPT Internal Valve					
ME992A-10-"X"	1-1/4" MNPT x 1-1/4" FNPT Internal Valve - with Pneumatic Actuator					
ME992AR-10-"X"	1-1/4" MNPT x 1-1/4" FNPT Internal Valve - with Rotary Actuator					
ME992M-10-"X"	1-1/4" MNPT x 1-1/4" FNPT Internal Valve - with Manual Latch					

^{*} Indicate desired excess flow closing value when ordering - see chart for values- i.e. ME992-10-85 (85 GPM) To order FFKM add "K" after the prefix part number i.e. ME992K-10-85 To order Neoprene add "N" for Neoprene after the prefix part number i.e. ME992N-10-85 To order FKM add "V" after the prefix part number i.e. ME992V-10-85



1-1/2" THREADED TEE BODY

Intended for use on bobtail trucks, storage tanks and nurse wagons with 1-1/2" threaded connections in directional or bi-directional flow applications. Provides both manual shut-down as well as excess flow closing in the event of the piping being seperated from the valve. Can be equipped with manual latch, pneumatic or rotary actuator, open/ closing devices. All valve models are equipped with a break-away feature in the cast body which permits the piping to shear off in the event of side impact, leaving the valve poppet intact and protecting the tank from catastrophic product loss. The tee body features an additional FNPT side discharge port.

FOR LIQUID OR VAPOR SERVICE APPLICATIONS.

FEATURES

- Durable ductile iron body
- All stainless internal component construction
- Precision machined hard coated stem
- · Fully retained nitrile seat disc
- Large variety of excess flow closing values
- Roller cam actuation
- · Industry's fastest bleed time
- Removable data plate
- Industry's easiest valve to service
- Standard construction utilizes nitrile seals
- Also available with FKM or FFKM seals
- Rulon[™] bearing on stub shaft
- Supplied with hex socket 1-1/2" port plug for single discharge applications



ME992-12 Series
1-1/2" NTP Tee Body Internal Valve

1 1/2" Internal Valve Liquid LPG Closing Flow-Downward Disc	charge
13 12 12 12 12 12 12 12 12 12 12 12 12 12	130 140 150 160 170 180

"X"	1-1/2" Valve Liquid Closing Flow Values				
50	50 GPM LPG Closing Flow				
65	65 GPM LPG Closing Flow				
85	85 GPM LPG Closing Flow				
110	110 GPM LPG Closing Flow				
120	125 GPM LPG Closing Flow				

NOTE: For NH_a multiply GPM by .90

Part No. *	Description				
ME992-12-"X"	1-1/2" MNPT x 1-1/2" FNPT Internal Valve				
ME992A-12-"X"	1-1/2" MNPT x 1-1/2" FNPT Internal Valve - with Pneumatic Actuator				
ME992AR-12-"X"	1-1/2" MNPT x 1-1/2" FNPT Internal Valve - with Rotary Actuator				
ME992M-12-"X"	1-1/2" MNPT x 1-1/2" FNPT Internal Valve - with Manual Latch				

^{*} Indicate desired excess flow closing value when ordering - see chart for values i.e. ME992-12-85 (85 GPM) To order FFKM add "K" after the prefix part number i.e. ME992K-12-85 To order FKM add "V" after the prefix part number i.e. ME992V-12-85



EXCELERATOR™ INTERNAL VALVES

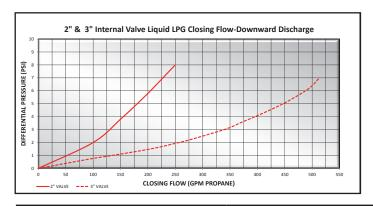
2" & 3" THREADED

Intended for use on transport trucks and large storage tanks with 2" or 3" threaded connections in directional or bi-directional flow applications. Provides both manual shut-down and excess flow closing in the event of the piping being separated from the valve. Can be equipped with manual latch, pneumatic or rotary actuator open/ closing devices. All valve models are equipped with a break-away feature in the cast body which permits the piping to shear off in the event of side impact, leaving the valve poppet intact and protecting the tank from catastrophic product loss.

FOR LIQUID OR VAPOR SERVICE APPLICATIONS

FEATURES

- · Durable ductile body with cadmium surface plating
- All stainless internal component construction
- · One piece threaded packing gland
- · Precision machined hard coated stem
- · Fully retained Nitrile seat disc
- · Largest variety of excess flow closing values
- Roller cam actuation
- · Industry's fastest bleed time
- Removable data plate
- Industry's easiest valve to service
- · Standard construction utilizes Nitrile seals
- · Available with PTFE, FKM, or FFKM seals
- (I) LISTED for LPG & NH, service
- Rulon[™] bearings on stem and stub shafts





"X"	2" Valve Liquid Closing Flow Values
110	110 GPM LPG Closing Flow
160	160 GPM LPG Closing Flow
260	260 GPM LPG Closing Flow
"X"	3" Valve Liquid Closing Flow Values
175	175 GPM LPG Closing Flow
250	250 GPM LPG Closing Flow
300	300 GPM LPG Closing Flow
375	375 GPM LPG Closing Flow
400	400 GPM LPG Closing Flow
475	475 GPM LPG Closing Flow
500	500 GPM LPG Closing Flow

NOTE: For NH₂ multiply GPM by .90

Part No. *			Accessories
Ductile Iron	CF8M Stainless Steel	Description	Bell Housing
ME990-16-"X"	ME990SS-16-"X"	2" MNPT x 2" FNPT Internal Valve	
ME990A-16-"X"	-	2" MNPT x 2" FNPT Internal Valve - with Pneumatic Actuator	MEP889-16
ME990AR-16-"X"	_	2" MNPT x 2" FNPT Internal Valve - with Rotary Actuator	WIEF009-10
ME990M-16-"X"	-	2" MNPT x 2" FNPT Internal Valve - with Manual Latch	
ME990-24-"X"	ME990SS-24-"X"	3" MNPT x 3" FNPT Internal Valve	
ME990A-24-"X"	-	3" MNPT x 3" FNPT Internal Valve - with Pneumatic Actuator	MEP889-24
ME990AR-24-"X"	_	3" MNPT x 3" FNPT Internal Valve - with Rotary Actuator	1 11121 307 24
ME990M-24-"X"	_	3" MNPT x 3" FNPT Internal Valve - with Manual Latch	

*Note: Indicate desired excess flow closing value when ordering - see chart for values i.e. ME990-24-250 (250 GPM)

To order PTFE add "T" after the prefix part number i.e. ME990T-24-250

To order FFKM add "K" after the prefix part number i.e. ME990K-24-250

To order FKM add "V" after the prefix part number i.e. ME990V-24-250



2" - 300 LB SINGLE AND DOUBLE FLANGED

Intended for use on bobtail delivery trucks, transport trucks and large storage tanks with 2" flanged connections in directional or bi-directional flow applications. Provides both manual shut-down and excess flow closing in the event of the piping being separated from the valve. Can be equipped with manual latch, pneumatic or rotary actuator open/closing devices. All valve models are equipped with a break-away feature in the cast body which permits the pump or piping to shear off in the event of side impact, leaving the valve poppet intact and protecting the tank from catastrophic product loss.

FOR LIQUID OR VAPOR SERVICE APPLICATIONS.

NOTE: See pages 109-111 for flanged deminsions and installation torque values.

FEATURES

- Durable steel body with cadmium surface plating
- All stainless internal component construction
- One piece threaded packing gland
- Precision machined hard coated stem & stem guide
- · Fully retained Nitrile seat disc
- · Largest variety of excess flow closing values
- · Corrosion resistant sleeved flange bolt holes
- · Xylan coated corrosion resistant mounting studs
- Roller cam actuation
- · Industry's fastest bleed time
- Removable data plate
- Industry's easiest valve to service
- Standard construction utilizes Nitrile seals
- Available with PTFE, FKM, or FFKM seals
- Available with 316 Stainless Steel bodies
- UL LISTED for LPG & NH, service
- Rulon[™] bearings on stem and stub shafts







°									
9									
8			/						
7				1 2				1	
6									
5									
4						_		+	
3								+++	75
2 -	/								
1		 			++			++	
ر ا									

X	2" Valve Liquid Closing Flow Values				
110	110 GPM LPG Closing Flow				
160	160 GPM LPG Closing Flow				
260	260 GPM LPG Closing Flow				

NOTE: For NH3 multiply GPM by .90

Part No. *		
WCC A216 Steel	CF8M Stainless Steel	Description
ME990S-2F-16-"X"	ME990SS-2F-16-"X"	2"-300 lb. Modified Single Flange x 2" FNPT Internal Valve
ME990SA-2F-16-"X"	-	2"-300 lb. Modified Single Flange x 2" FNPT Internal Valve - with Pneumatic Actuator
ME990SAR-2F-16-"X"	_	2"-300 lb. Modified Single Flange x 2" FNPT Internal Valve - with Rotary Actuator
ME990S-2DFM-"X"	ME990SS-2DFM-"X"	2"-300 lb. Modified Double Flange Internal Valve
ME990SA-2DFM-"X"	_	2"-300 lb. Modified Double Flange Internal Valve - with Pneumatic Actuator
ME990SAR-2DFM-"X"	-	2"-300 lb. Modified Double Flange Internal Valve - with Rotary Actuator

^{*} Indicate desired excess flow closing value when ordering - see chart for values i.e. ME990S-2F-16-260 (260 GPM)

To order PTFE add "T" after the prefix part number i.e. ME990ST-2F-16-260

To order FFKM add "K" after the prefix part number i.e. ME990SK-2F-16-260

To order FKM add "V" after the prefix part number i.e. ME990SV-2F-16-260



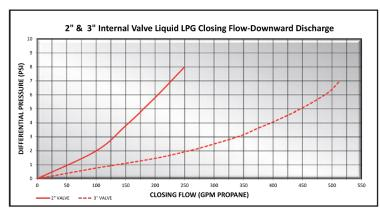
EXCELERATOR™ INTERNAL VALVES

2" & 3" MNPT x 300 LB FLANGED

Intended for use on transport trucks and large storage tanks with 2" or 3" threaded connections in directional or bi-directional flow applications. The ME991-16 & ME991-24 Series feature standard 300# outlet flanges for fast reliable piping connections downstream of the tank. Ideally suited for existing tanks with NPT threaded couplings but downstream welded piping is desirable. Provides both manual shut-down and excess flow closing in the event of the piping being separated from the valve. Can be equipped with manual latch, pneumatic or rotary actuator open/ closing devices. All valve models are equipped with a breakaway feature in the cast body which permits the piping to shear off in the event of side impact, leaving the valve poppet intact and protecting the tank from catastrophic product loss.

FOR LIQUID OR VAPOR SERVICE APPLICATIONS.

NOTE: See pages 109-111 for flanged deminsions and installation torque values.





FEATURES

- · Durable ductile body with cadmium surface plating
- All stainless internal component construction
- One piece threaded packing gland
- Precision machined hard coated stem
- Fully retained nitrile seat disc
- Largest variety of excess flow closing values
- Roller cam actuation
- · Industry's fastest bleed time
- · Removable data plate
- Industry's easiest valve to service
- Standard construction utilizes nitrile seals
- · Available with PTFE, FKM, or FFKM seals
- UL LISTED for LPG & NH, service
- Rulon_{TM} bearings on stem and stub shafts Rulon_{TM}
- Xylan coated corrosion resistant mounting studs & gaskets included

"X"	2" Valve Liquid Closing Flow Values
110	110 GPM LPG Closing Flow
160	160 GPM LPG Closing Flow
260	260 GPM LPG Closing Flow

"X"	3" Valve Liquid Closing Flow Values
175	175 GPM LPG Closing Flow
250	250 GPM LPG Closing Flow
300	300 GPM LPG Closing Flow
375	375 GPM LPG Closing Flow
475	475 GPM LPG Closing Flow
500	500 GPM LPG Closing Flow

NOTE: For NH₃ multiply GPM by .90

Part No. *		
Ductile Iron	CF8M Stainless Steel	Description
ME991-16-"X"	ME991SS-16-"X"	2" MNPT x 2"-300# Flange Internal Valve
ME991A-16-"X"	-	2" MNPT x 2"-300# Flange Internal Valve - with Pneumatic Actuator
ME991AR-16-"X"	_	2" MNPT x 2"-300# Flange Internal Valve - with Rotary Actuator
ME991M-16-"X"	_	2" MNPT x 2"-300# Flange Internal Valve - with Manual Latch
ME991-24-"X"	ME991SS-24-"X"	3" MNPT x 3"-300# Flange Internal Valve
ME991A-24-"X"	_	3" MNPT x 3"-300# Flange Internal Valve - with Pneumatic Actuator
ME991AR-24-"X"	_	3" MNPT x 3"-300# Flange Internal Valve - with Rotary Actuator
ME991M-24-"X"	_	3" MNPT x 3"-300# Flange Internal Valve - with Manual Latch

MADE IN USA

^{*} Indicate desired excess flow closing value when ordering - see chart for values - i.e. ME991-24-250 (250 GPM)

To order PTFE add "T" after the prefix part number i.e. ME991T-16-260

To order FFKM add "K" after the prefix part number i.e. ME991K-16-260

To order FKM add "V" after the prefix part number i.e. ME991V-16-260

2" & 3" THREADED TEE BODY

Intended for use on transport trucks and large storage tanks with 2" or 3" threaded connections in directional or bi-directional flow applications. Provides both manual shut-down and excess flow closing in the event of the piping being seperated from the valve. Can be equipped with manual latch, pneumatic or rotary actuator open/ closing devices. All valve models are equipped with a break-away feature in the cast body which permits the piping to shear off in the event of side impact, leaving the valve poppet intact and protecting the tank from catastrophic product loss. The tee body features an additional FNPT side discharge port.

FOR LIQUID OR VAPOR SERVICE APPLICATIONS.

FEATURES

- · Durable ductile body with cadmium surface plating
- All stainless internal component construction
- · One piece threaded packing gland
- · Precision machined hard coated stem
- · Fully retained nitrile seat disc
- · Largest variety of excess flow closing values
- Roller cam actuation
- Industry's fastest bleed time
- Removable data plate
- Industry's easiest valve to service
- · Standard construction utilizes nitrile seals
- Available with PTFE, FKM, or FFKM seals
- UL LISTED for LPG & NH, service
- Rulon[™] bearings on stem and stub shafts





8 = 1		
98.	"X"	2" Valve Liquid Closing Flow Values
DE IN USA	110	110 GPM LPG Closing Flow
	160	160 GPM LPG Closing Flow
	260	260 GPM LPG Closing Flow

"X"	3" Valve Liquid Closing Flow Values
175	175 GPM LPG Closing Flow
250	250 GPM LPG Closing Flow
300	300 GPM LPG Closing Flow
375	375 GPM LPG Closing Flow
475	475 GPM LPG Closing Flow
500	500 GPM LPG Closing Flow

NOTE: For $\mathrm{NH_3}$ multiply GPM by .90 Side discharge increases differential to close by approx. 2 PSIG

		/				
		+				H
		//			1	
	//			 		
	//			 		
			 			Г

Part No. *			Accessories	
Ductile Iron	CF8M Stainless Steel	Description	Bell Housing	
ME992-16-"X"	ME992SS-16-"X"	2" MNPT x 2" FNPT Tee Body Internal Valve		
ME992A-16-"X"	-	2" MNPT x 2" FNPT Tee Body Internal Valve - with Pneumatic Actuator	1	
ME992AR-16-"X"	_	2" MNPT x 2" FNPT Tee Body Internal Valve - with Rotary Actuator	MEP889-16	
ME992M-16-"X"	-	2" MNPT x 2" FNPT Tee Body Internal Valve - with Manual Latch		
ME992-24-"X"	ME992SS-24-"X"	3" MNPT x 3" FNPT Tee Body Internal Valve		
ME992A-24-"X"	-	3" MNPT x 3" FNPT Tee Body Internal Valve - with Pneumatic Actuator	MEDOOD 24	
ME992AR-24-"X"	_	3" MNPT x 3" FNPT Tee Body Internal Valve - with Rotary Actuator	MEP889-24	
ME992M-24-"X"	_	3" MNPT x 3" FNPT Tee Body Internal Valve - with Manual Latch		

^{*} Indicate desired excess flow closing value when ordering - see chart for values - i.e. ME992-24-250 (250 GPM)
To order PTFE add "T" after the prefix part number i.e. ME992T-24-250
To order FFKM add "K" after the prefix part number i.e. ME992K-24-250
To order FKM add "V" after the prefix part number i.e. ME992V-24-250



EXCELERATOR™ INTERNAL VALVES

2" & 3"- 300 LB 3-WAY FLANGED TEE BODY SERIES

Intended for use on bobtail delivery trucks, transport trucks and large storage tanks with 2" & 3" flanged connections in directional or bi-directional flow applications. Provides both manual shut-down and excess flow closing in the event of the piping being separated from the valve. Can be equipped with manual latch, pneumatic or rotary actuator open/ closing devices. All valve models are equipped with a break-away feature in the cast body which permits the pump or piping to shear off in the event of side impact, leaving the valve poppet intact and protecting the tank from catastrophic product loss. The flanged tee body features an additional 300 lb. flanged side discharge port for liquid service applications.

FOR LIQUID OR VAPOR SERVICE APPLICATIONS.

NOTE: See pages 109-111 for flanged deminsions and installation torque values.

FEATURES

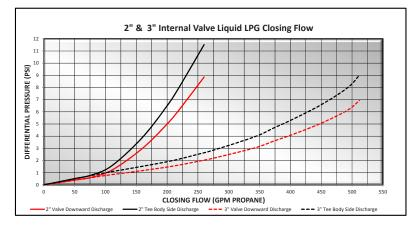
- Durable steel body with cadmium surface plating
- All stainless internal component construction
- · One piece threaded packing gland
- Precision machined hard coated stem & stem guide
- · Largest variety of excess flow closing values
- Corrosion resistant sleeved flange bolt holes
- · Xylan coated corrosion resistant mounting studs
- Standard construction utilizes Nitrile seals ®
- Available with PTFE, FKM, or FFKM seals
- Rulon[™] bearings on stem and stub shafts
- Fully retained Nitrile seat disc

- Roller cam actuation
- · Industry's fastest bleed time
- Removable data plate
- Industry's easiest valve to service
- (IL) LISTED for LPG & NH, service









"X"	2" Valve Liquid Closing Flow Values
110	110 GPM LPG Closing Flow
160	160 GPM LPG Closing Flow
260	260 GPM LPG Closing Flow

"X"	3" Valve Liquid Closing Flow Values
175	175 GPM LPG Closing Flow
250	250 GPM LPG Closing Flow
300	300 GPM LPG Closing Flow
375	375 GPM LPG Closing Flow
475	475 GPM LPG Closing Flow
500	500 GPM LPG Closing Flow

NOTE: For NH₃ multiply GPM by .90

Part No. *	
WCC A216 Steel	Description
ME993S-16-"X"	2"-300 lb. Modified Single Flange x (2) 2"-300 lb.Tee Body Internal Valve
ME993SA-16-"X"	2"-300 lb. Modified Single Flange x (2) 2"-300 lb. Tee Body Internal Valve - with Pneumatic Actuator
ME993SAR-16-"X"	2"-300 lb. Modified Single Flange x (2) 2"-300 lb. Tee Body Internal Valve - with Rotary Actuator
ME993S-24-"X"	3"-300 lb. Modified Single Flange x (2) 3"-300 lb. Tee Body Internal Valve
ME993SA-24-"X"	3"-300 lb. Modified Single Flange x (2) 3"-300 lb. Tee Body Internal Valve - with Pneumatic Actuator
ME993SAR-24-"X"	3"-300 lb. Modified Single Flange x (2) 3"-300 lb. Tee Body Internal Valve - with Rotary Actuator

^{*} Indicate desired excess flow closing value when ordering - see chart for values i.e. ME993S-24-250 (250 GPM)

To order PTFE add "T" after the prefix part number i.e. ME993ST-24-250

To order FFKM add "K" after the prefix part number $\,$ i.e. ME993SK-24-250 $\,$

To order FKM add "V" for after the prefix part number i.e. ME993SV-24-250

2" & 3" FLANGED TEE BODIES

Intended for use on bobtail delivery trucks, transport trucks and large storage tanks with 2" & 3" flanged connections in directional or bidirectional flow applications. Provides both manual shut-down and excess flow closing in the event of the piping being separated from the valve. Can be equipped with manual latch, pneumatic or rotary actuat or open/ closing devices. All valve models are equipped with a break-away feature in the cast body which permits the pump or piping to shear off in the event of side impact, leaving the valve poppet intact and protecting the tank from catastrophic product loss. The tee body features an additional FNPT side discharge port for liquid service applications. FOR LIQUID OR VAPOR SERVICE APPLICATIONS.

NOTE: See pages 109-111 for flanged deminsions and installation torque values.

FEATURES

- Durable steel body with cadmium surface plating
- · All stainless internal component construction
- One piece threaded packing gland
- Precision machined hard coated stem & stem guide
- Fully retained Nitrile seat disc
- · Largest variety of excess flow closing values
- · Corrosion resistant sleeved flange bolt holes
- · Xylan coated corrosion resistant mounting studs
- Roller cam actuation
- Industry's fastest bleed time
- Removable data plate
- Industry's easiest valve to service
- Standard construction utilizes Nitrile seals
- · Available with PTFE, FKM, or FFKM seals
- Available with 316 Stainless Steel bodies
- UL LISTED for LPG & NH service
- Rulon[™] bearings on stem and stub shafts







ME992S-3F-24 Series

2												=
1												
0					$\overline{}$							
9					\leftarrow	,						,
8				$\overline{}$	/							
7					$^{\prime +}$					_		,
6				$\overline{}$							 	-
5			//	_					 -			
4		/							 			-
3		//					 <u></u>					
2		4					 -	-				\rightarrow
1												
ا												

"X"	2" Valve Liquid Closing Flow Values
110	110 GPM LPG Closing Flow
160	160 GPM LPG Closing Flow
260	260 GPM LPG Closing Flow

"X"	3" Valve Liquid Closing Flow Values
175	175 GPM LPG Closing Flow
250	250 GPM LPG Closing Flow
300	300 GPM LPG Closing Flow
375	375 GPM LPG Closing Flow
475	475 GPM LPG Closing Flow
500	500 GPM LPG Closing Flow

NOTE: For NH, multiply GPM by .90

Part No. *		
Ductile Iron	CF8M Stainless Steel	Description
ME992S-2F-16-"X"	ME992SS-2F-16-"X"	2"-300 lb. Modified Single Flange x 2" FNPT Tee Body Internal Valve
ME992SA-2F-16-"X"	_	2"-300 lb. Modified Single Flange x 2" FNPT Tee Body Internal Valve - w/ Pneumatic Actuator
ME992SAR-2F-16-"X"	-	2"-300 lb. Modified Single Flange x 2" FNPT Tee Body Internal Valve - w/Rotary Actuator
ME992S-3F-24-"X"	ME992SS-3F-24-"X"	3"-300 lb. Modified Single Flange x 3" FNPT Tee Body Internal Valve
ME992SA-3F-24-"X"	-	3"-300 lb. Modified Single Flange x 3" FNPT Tee Body Internal Valve - wi/Pneumatic Actuator
ME992SAR-3F-24-"X"	ı	3"-300 lb. Modified Single Flange x 3" FNPT Tee Body Internal Valve - w/ Rotary Actuator

^{*} Indicate desired excess flow closing value when ordering - see chart for values i.e. ME992S-3F-24-250 (250 GPM)



To order PTFE add "T" after the prefix part number i.e. ME992ST-3F-24-250 To order FFKM add "K" after the prefix part number i.e. ME992SK-3F-24-250 To order FKM add "V" after the prefix part number i.e. ME992SV-3F-24-250

EXCELA-FLANGE™ INTERNAL VALVES

2"- 300 LB X 2" - 8 BOLT COMPANION FLANGE

The ME994S-2F series valves feature our new modular Excela-Flange™ 2"-8 bolt outlet flange design that can be easily adapted to either 2" NPT or socket weld companion flanges (MEP994S-2F-2SW) making it universal to either piping construction. FOR LIQUID OR VAPOR SERVICE APPLICATIONS.

NOTE: See pages 109-111 for flanged deminsions and installation torque values.

FEATURES

- Durable steel body with cadmium surface plating
- Universal 2"-8 bolt outlet flange connection for threaded or welded piping
- Universal 2" -8 bolt outlet flange provides a built-in union joint for easy servicability
- All stainless internal component construction
- One piece threaded packing gland
- Precision machined hard coated stem & stem guide
- Fully retained nitrile seat disc
- Largest variety of excess flow closing values
- Corrosion resistant sleeved flange bolt holes
- Xylan coated corrosion resistant mounting studs
- Roller cam actuation
- Industry's fastest bleed time
- Removable data plate
- Industry's easiest valve to service
- Standard construction utilizes nitrile seals
- Available with PTFE, FKM, or FFKM seals
- Available with 316 Stainless Steel bodies
- UL LISTED for LPG & NH, service
- Rulon™ bearings on stem and stub shafts
- Fits standard 2" 300# flanged tank openings

dard 2 - 000# hanged tarik opening	y-
2" Valve Liquid Closing Flow Values	
110 GPM LPG Closing Flow	
160 GPM LPG Closing Flow	
260 GPM LPG Closing Flow	

NOTE: For NH, Multiply GPM by .90

110

160 260



				/				
								1
							-	
\vdash				+++				
		+						
_			-	+				
		1			 			

Part	No. *		Weight
WCC A216 Steel	CF8M Stainless Steel	Description	(lbs.)
ME994S-2F-16-"X"	ME994SS-2F-16-"X"	2"-300 lb. Modified Single Flange x 2"-8 Bolt Flange Internal Valve	21.6
ME994SA-2F-16-"X"	-	2"-300 lb. Modified Single Flange x 2"-8 Bolt Flange Internal Valve w/ Pneumatic Actuator	35.5
ME994SAR-2F-16-"X"	_	2"-300 lb. Modified Single Flange x 2"-8 Bolt Flange Internal Valve w/ Rotary Actuator	28.9

^{*} Indicate desired excess flow closing value when ordering - see chart for values i.e. ME994S-2F-16-260 (260 GPM) To order PTFE add "T" after the prefix part number i.e. ME994ST-2F-16-260

To order FFKM add "K" after the prefix part number i.e. ME994SK-2F-16-260

To order FKM add "V" for after the prefix part number i.e. ME994SV-2F-16-260

		Companion Flange Kits	
Part No.	CF8M Stainless Steel	Description	Weight (lbs.)
MEP994-2F-16	MEP994SS-2F-16	2" -8 Bolt x 2" FNPT Excela-Flange Companion Flange Kit w/ Bolts and O-Ring	3.5
MEP994-2F-2SW	MEP994SS-2F-2SW	2" -8 Bolt x 2" Socket Weld Excela-Flange Companion Flange Kit w/ Bolts & O-Ring	3.6



EXCELERATOR™ INTERNAL VALVES

3"-300 LB SINGLE FLANGED

Intended for use on transport trucks, bobtail trucks and large storage tanks with 3" flanged connections in directional or bidirectional flow applications. Provides both manual shut-down as well as excess flow closing in the event of the piping being seperated from the valve. Can be equipped with a pneumatic actuator open/closing device.

FOR LIQUID OR VAPOR SERVICE APPLICATIONS.

NOTE: See pages 109-111 for flanged deminsions and installation torque values.

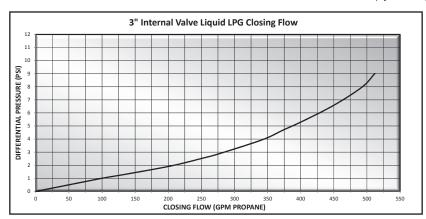
FEATURES

- All stainless construction
- · Precision machined stem & stem guide
- · Fully retained seat disc
- Largest variety of excess flow closing values
- Corrosion resistant sleeved flange bolt holes
- Xylan coated corrosion resistant mounting studs
- Removable data plate
- Threaded packing gland with seal ejector spring
- Standard construction utilizes nitrile seals
- Available with PTFE, FKM, or FFKM seals
- UL LISTED for LPG & NH₃ service
- Rulon™ bearings on stem and stub shafts



"X"	3" Valve Liquid Closing Flow Values
175	175 GPM LPG Closing Flow
250	250 GPM LPG Closing Flow
300	300 GPM LPG Closing Flow
375	375 GPM LPG Closing Flow
400	400 GPM LPG Closing Flow
475	475 GPM LPG Closing Flow
500	500 GPM LPG Closing Flow

NOTE: For NH3 Multiply GPM by .90



Part No. *	Description
ME990-3F-"X"	3" Single Flange Internal Valve
ME990A-3F-"X"	3" Single Flange Internal Valve - with Pneumatic Actuator

^{*} Indicate desired excess flow closing value when ordering - see chart for values i.e. ME990-3F-500 (500 GPM)

To order Neoprene add "N" for Neoprene after the prefix part number i.e. ME990N-3F-500

To order FKM add "V" after the prefix part number i.e. ME990V-3F-500



To order FFKM add "K" after the prefix part number i.e. ME990K-3F-500

EXCELA-FLANGE™ INTERNAL VALVES

3"- 300 LB X 3" - 8 BOLT UNIVERSAL COMPANION FLANGE SERIES

The ME994S-3F series valves feature our new modular Excela- $Flange^{TM}$ 3"-8 bolt outlet flange design that can be easily adapted to either 3" NPT or socket weld companion flanges (MEP994S-3F-3SW) making it universal to either piping construction.

FOR LIQUID OR VAPOR SERVICE APPLICATIONS.

NOTE: See pages 109-111 for flanged deminsions and installation torque values.

FEATURES

- Durable steel body with cadmium surface plating
- Universal 3"-8 bolt outlet flange connection for threaded or welded piping
- Universal 3"-8 bolt outlet flange provides a built-in union joint for easy servicability
- All stainless internal component construction
- · One piece threaded packing gland
- · Precision machined hard coated stem & stem guide
- · Fully retained nitrile seat disc
- · Largest variety of excess flow closing values
- · Corrosion resistant sleeved flange bolt holes
- · Xylan coated corrosion resistant mounting studs
- Standard construction utilizes nitrile seals
- Available with 316 Stainless Steel bodies
- UL LISTED for LPG & NH, service
- Rulon[™] bearings on stem and stub shafts
- Fits standard 3" 300# flanged tank openings
- Roller cam actuation
- Industry's fastest bleed time
- Removable data plate
- Industry's easiest valve to service
- Available with PTFE, FKM, or FFKM seals

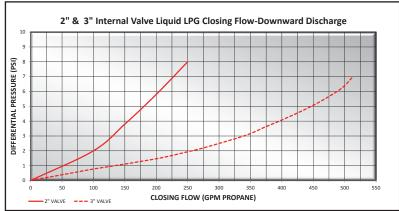


ME994S-3F-24 Series (Companion Flange not included)



Х	3" Valve Liquid Closing Flow Values
175	175 GPM LPG Closing Flow
250	250 GPM LPG Closing Flow
300	300 GPM LPG Closing Flow
375	375 GPM LPG Closing Flow
400	400 GPM LPG Closing Flow
475	475 GPM LPG Closing Flow
500	500 GPM LPG Closing Flow

NOTE: For NH₂ multiply GPM by .90



Part N	No. *		Weight
WCC A216 Steel	CF8M Stainless Steel	Description	(lbs.)
ME994S-3F-24-"X"	ME994SS-3F-24-"X"	3"-300 lb. Modified Single Flange x 3"-8 Bolt Companion Flange Internal Valve	38.3
ME994SA-3F-24-"X"	-	3"-300 lb. Modified Single Flange x 3"-8 Bolt Companion Flange Internal Valve - w/ Pneumatic Actuator	52.8
ME994SAR-3F-24-"X"	-	3"-300 lb. Modified Single Flange x 3"-8 Bolt Companion Flange Internal Valve - w/ Rotary Actuator	45.9

^{*} Indicate desired excess flow closing value when ordering - see chart for values i.e. ME994S-3F-24-260 (260 GPM)

To order PTFE add "T" after the prefix part number i.e. ME994ST-3F-24-260

To order FFKM add "K" after the prefix part number i.e. ME994SK-3F-24-260 To order FKM add "V" after the prefix part number i.e. ME994SV-3F-24-260

	Companion Flange Kits	
Part No. *	Description	Weight (lbs.)
MEP994-3F-24	3" -8 Bolt x 3" FNPT Excela-Flange ™ Companion Flange Kit w/ Bolts and O-Ring	4.8
MEP994-3F-3SW	3" -8 Bolt x 3" Socket Weld Excela-Flange ™ Companion Flange Kit w/ Bolts and O-Ring	4.9

3"- FLANGED INTERNAL VALVES

Intended for use on bobtail delivery trucks, transport trucks and large storage tanks with 3" flanged connections in directional or bi-directional flow applications. Provides both manual shut-down and excess flow closing in the event of the piping being separated from the valve. Can be equipped with manual latch, pneumatic or rotary actuat or open/closing devices. All valve models are equipped with a break-away feature in the cast body which permits the pump or piping to shear off in the event of side impact, leaving the valve poppet intact and protecting the tank from catastrophic product loss.

FOR LIQUID OR VAPOR SERVICE APPLICATIONS.

NOTE: See pages 109-111 for flanged deminsions and installation torque values.

- Durable steel body with cadmium surface plating
- All stainless internal component construction
- · One piece threaded packing gland
- Precision machined hard coated stem & stem guide
- Fully retained Nitrile seat disc
- · Largest variety of excess flow closing values
- Corrosion resistant sleeved flange bolt holes
- · Xylan coated corrosion resistant mounting studs
- · Roller cam actuation
- Industry's fastest bleed time
- · Removable data plate
- Industry's easiest valve to service
- Standard construction utilizes Nitrile seals
- · Available with PTFE, FKM, or FFKM seals
- Available with 316 Stainless Steel bodies
- (IL) LISTED for LPG & NH, service
- Rulon[™] bearings on stem and stub shafts





ME990S-3DFM Modified Double Flange Series



9										
(S) 8										
DIFFERENTIAL PRESSURE (PSI)									1	
RESSU										
IAL ₽										
REN 3										
E 2										
1										
0	50	100	150 20	0 250	300	350	400	450	500	

"X"	3" Valve Liquid Closing Flow Values
175	175 GPM LPG Closing Flow
250	250 GPM LPG Closing Flow
300	300 GPM LPG Closing Flow
375	375 GPM LPG Closing Flow
400	400 GPM LPG Closing Flow
475	475 GPM LPG Closing Flow
500	500 GPM LPG Closing Flow

NOTE: For NH3 multiply GPM by .90 PM by .90

Part	No. *		
WCC A216 Steel	CF8M Stainless Steel	Description	Actuator Type
ME990S-3DF-"X"	ME990SS-SDF-"X"		_
ME990SA-3DF-"X"	-	3" Double Flange Bobtail Internal Valve	Pneumatic
ME990SAR-3DF-"X"	-		Rotary
ME990S-3DFM-"X"	ME990SS-3DFM-"X"		_
ME990SA-3DFM-"X"	-	3″-300 lb. Modified Double Flange Internal Valve	Pneumatic
ME990SAR-3DFM-"X"	-	internal valve	Rotary
ME990S-3F-24-"X"	ME990SS-3F-24-"X"		_
ME990SA-3F-24-"X"	-	3"-300 lb. Modified Single Flange x 3" FNPT Internal Valve	Pneumatic
ME990SAR-3F-24-"X"	_	o Tra Timemar valve	Rotary

^{*} Indicate desired excess flow closing value when ordering - see chart for values i.e. ME990S-3DF-250 (250 GPM) To order PTFE add "T" after the prefix part number i.e. ME990ST-3DF-300 To order FFKM add "K" after the prefix part number i.e. ME990SK-3DF-300 To order FKM add "V" after the prefix part number i.e. ME990SV-3DE-300 T0.5



EXCELERATOR™ INTERNAL VALVES


NEXT GENERATION 3" - 300 LB DOUBLE FLANGED OFF-SET INTERNAL VALVES

Intended for use on bobtail delivery trucks with 3" flanged connections in directional or bi-directional flow applications. The 3" offset outlet flange prevents pump installation interference with truck frame rails, cross members, PTO covers, drive shafts, and other common obstacles when remounting bobtail vessels onto new chassis. In order to reduce the amount of offset from the 2" maximum to 1-1/4", simply rotate the inlet flange connection by 1 bolt hole either direction. To eliminate the offset entirely, simply rotate 1 more bolt hole. The offset is equipped with three separate packing gland locations to prevent interference while mounting the valve actuator no matter how you choose to mount the valve. Provides both manual shut-down and excess flow closing in the event the of the valve being separated from the tank. Can be equipped with pneumatic or rotary actuator open/closing devices. All valve models are equipped with a break-away feature in the cast body which permits the pump or piping to shear off in the event of side impact, leaving the valve poppet intact and protecting the tank from catastrophic product loss.

NOTE: See pages 109-111 for flanged deminsions and installation torque values.

FEATURES

- Rotate valve body in either direction 1 bolt hole to reduce offset to 1-1/4"
- Standard with 3 gland ports for stem relocation (2 plugged)
- Each gland port can accept pneumatic or rotary type actuators
- Durable steel body with cadmium surface plating
- All stainless internal component construction
- One piece threaded packing gland
- Precision machined hard coated stem & stem guide
- · Fully retained nitrile seat disc
- · Largest variety of excess flow closing values
- Corrosion resistant sleeved flange bolt holes
- Xylan coated corrosion resistant mounting studs
- Roller cam actuation
- Industry's fastest bleed time
- Removable data plate
- Industry's easiest valve to service
- Standard construction utilizes nitrile seals
- Available with PTFE, FKM, or FFKM seals
- Available with 316 Stainless Steel bodies
- ULISTED for LPG & NH₃ service
- Rulon™ bearings on stem and stub shafts





ME990S-3DFO Series

PATENT PENDING



NOTE: For NH, Multiply GPM by .90

12																		
11																		
10																		
9																		
8																		
7																		
5																		
4																		
3									_	_								
2							_											
1				+														
٠																		
0	50	100	150	20	0	25	0	30	10	35	50	41	00	4	50	50	00	55

Part No. *		
WCC A216 Steel	CF8M Stainless Steel	Description
ME990S-3DFO-"X"	ME990SS-3DFO-"X"	3" Double Flange Offset Bobtail Internal Valve
ME990SA-3DFO-"X"	-	3" Double Flange Offset Bobtail Internal Valve - with Pneumatic Actuator
ME990SAR-3DFO-"X"	_	3" Double Flange Offset Bobtail Internal Valve - with Rotary Actuator

^{*} Indicate desired excess flow closing value when ordering - see chart for values i.e. ME990S-3DFO-250 (250 GPM)

To order FKM add "V" after the prefix part number $\mbox{ i.e. } \mbox{ME990SV-3DFO-300}$



To order PTFE add "T" after the prefix part number i.e. ME990ST-3DFO-250

To order FFKM add "K" after the prefix part number i.e. ME990SK-3DFO-300


4" - 300 LB FLANGED

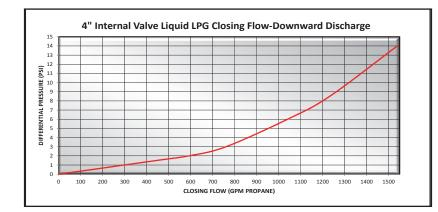
Intended for use on transport trucks and large storage tanks with 4" flanged connections in directional or bi-directional flow applications. Provides both manual shut-down as well as excess flow closing in the event of the piping being separated from the valve. Can be equipped with manual latch, pneumatic or rotary actuator open/ closing devices.

NOTE: See pages 109-111 for flanged deminsions and installation torque values.

FEATURES -

- · All stainless construction
- Precision machined stem & stem guide
- Fully retained disc ss flow closing values
- Available with standard or #5 mesh filter screen
- · Corrosion resistant sleeved flange bolt holes
- · Xylan coated corrosion resistant mounting studs
- Removable data plate
- · Threaded packing gland with seal ejector spring
- · Standard construction utilizes Nitrile seals
- Available with PTFE, FKM, or FFKM seals
- (L) LISTED for LPG & NH, service
- Rulon[™] bearings on stem and stub shafts





"X"	4" Valve Liquid Closing Flow Values
375	375 GPM LPG Closing Flow
500	500 GPM LPG Closing Flow
650	650 GPM LPG Closing Flow
850	850 GPM LPG Closing Flow
1250	1,250 GPM LPG Closing Flow
1500	1,500 GPM LPG Closing Flow

NOTE: For NH3 Multiply GPM by .90

Part No. *	Description
ME990-4F-"X"	4" Single Flange Internal Valve
ME990A-4F-"X"	4" Single Flange Internal Valve - with Pneumatic Actuator
ME990AR-4F-"X"	4" Single Flange Internal Valve - with Rotary Actuator
ME990M-4F-"X"	4" Single Flange Internal Valve - with Manual Latch

^{*} Indicate desired excess flow closing value when ordering - see chart for values - i.e. ME990-4F-650 (650 GPM) For #5 Mesh screen add /5 - e.i. ME990-4F-650/5



To order PTFE add "T" after the prefix part number i.e. ME990T-4F-650

To order FFKM add "K" after the prefix part number - i.e. ME990K-4F-650

To order FKM add "V" after the prefix part number - i.e. ME990V-4F-650

EXCELERATOR™ INTERNAL VALVES

4"-300 LB. & 6" -300 LB DOUBLE FLANGED INTERNAL VALVES

Intended for use on transport trucks and large storage tanks with 4" or 6" flanged connections in directional or bi-directional flow applications. Provides both manual shut-down and excess flow closing in the event of the piping being seperated from the valve. Equipped standard with a rotary actuator open/closing devices. All valve models are equipped with a break-away feature in the cast body which permits the pump or piping to shear off in the event of side impact, leaving the valve poppet intact and protecting the tank from catastrophic product loss.

NOTE: See pages 109-111 for flanged deminsions and installation torque values.

FEATURES

- Durable steel body with cadmium surface plating
- All stainless internal component construction
- One piece threaded packing gland
- Precision machined hard coated stem & stem guide
- Fully retained nitrile seat disc
- · Largest variety of excess flow closing values
- Corrosion resistant sleeved flange bolt holes
- Xylan coated corrosion resistant mounting studs
- Roller cam actuation
- · Industry's fastest bleed time
- Removable data plate
- Industry's easiest valve to service
- Standard construction utilizes nitrile seals
- Available with PTFE, FKM, or FFKM seals
- Available with 316 Stainless Steel bodies
- (I) LISTED for LPG & NH₃ service
- Rulon[™] bearings on stem and stub shafts
- Fits standard 300# flange openings

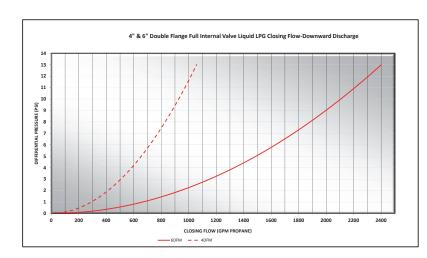






Part No. *			
WCC A216 Steel CF8M Stainless Steel		Description	
ME990SAR-4DFM-"X"	ME990SSAR-4DFM-"X"	4"-300 lb. Modified Double Flange Internal Valve - with Rotary Actuator	
ME990SAR-6DFM-"X"	ME990SSAR-6DFM-"X"	6"-300 lb. Modified Double Flange Internal Valve - with Rotary Actuator	

* Note: Indicate desired excess flow closing value when ordering - see chart for values - i.e. ME990SAR-4DFM-375 (375 GPM) To order PTFE add "T" after the prefix part number i.e. ME990STAR-4DFM-375 To order FFKM add "K" after the prefix part number i.e. ME990SKAR-4DFM-375 To order FKM add "V" after the prefix part number i.e. ME990SVAR-4DFM-375



"X"	4" Valve Liquid Closing Flow Values	
375	375 GPM LPG Closing Flow	
500	500 GPM LPG Closing Flow	
650	650 GPM LPG Closing Flow	
800	800 GPM LPG Closing Flow	
900	900 GPM LPG Closing Flow	
1000	1000 GPM LPG Closing Flow	

"X"	6" Valve Liquid Closing Flow Values	
650	650 GPM LPG Closing Flow	
1000	1000 GPM LPG Closing Flow	
1500	1500 GPM LPG Closing Flow	
2400	2400 GPM LPG Closing Flow	

NOTE: For $\mathrm{NH_3}$ Multiply GPM by .90



EXCELA-FLANGE™ INTERNAL VALVES

BOLT TORQUE REFERENCE

ANSI / ASME Class 300 Flanges

Nominal Pipe Size		2"	3"	4"	6"
Tighte Seque	_	5 1 8 7 2 6	5 1 8 7 2 6	3 1 8 4 2 6	9 5 1 12 3 8 7 4 11 2 6 10
	Size (Inch)	Ø 5/8	Ø 3/4	Ø 3/4	Ø 3/4
Bolt / Stud	Thread	5/8-11 UNC	3/4-10 UNC	3/4-10 UNC	3/4-10 UNC
	Min. Grade	B7	B7	B7	B7
Torque 1, 2, 3	Lubricated	110	200	200	200
(Ft-Lb)	Dry	150	250	250	250
Wrench Size	Standard	15/16	1-1/8	1-1/8	1-1/8
(Inch)	Heavy	1-1/16	1-1/4	1-1/4	1-1/4

MEC Excela-Flanges

Flange	Type	4-Bolt Square	4-Bolt Square	8-Bolt Round	8-Bolt Round
Flange Type		Type A / B	Type C	Companion	Companion
Size (Inch)		1-1/4, 1-1/2 & 2	1-1/4, 1-1/2 & 2	2"	3"
Tighte Seque	•	3 1	3 1	5 1 8 7 2 6	5 1 8 7 2 6
	Size (Inch)	Ø 1/2	Ø 3/8	Ø 1/2	Ø 1/2
Bolt / Stud	Thread	1/2-13 UNC	3/8-16 UNC	1/2-13 UNC	1/2-13 UNC
	Min. Grade	8	8	8	8
Torque 1, 2, 3	Lubricated	75	30	75	75
(Ft-Lb)	Dry	100	40	100	100
Wrench Size	(Inch)	3/4	9/16	3/4	3/4

¹Threaded flange material and thread engagement with stud must be capable of achieving final torque

Recommended Flange Installation Procedure

- 1. Check flanges, gasket, bolts / studs and nuts for proper material and defects
- 2. Apply a high quality lubricant or anti-seize on bolt / stud threads and nut contact surfaces
- 3. Torque bolts in sequence according to the following increments:
 - a.) Snug / hand-tight checking for even gap between flanges
 - b.) 30% of final torque
 - c.) 60% of final torque
 - d.) 100% of final torque
- 4. Check for leaks at maximum working pressure before putting connection into service
- 5. Re-tighten after 24 hours (due to gasket / bolt relaxation)
- 6. Consider providing additional corrosion protection, such as paint or protective coating, as necessary

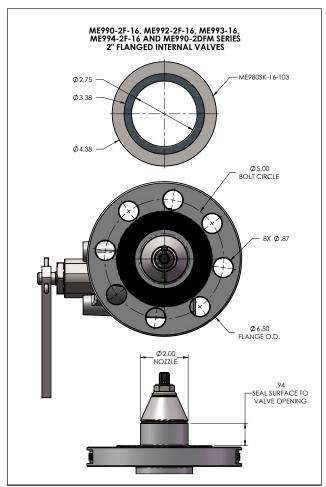


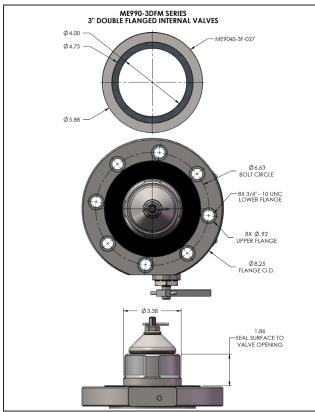
²The torque wrench used should have a minimum accuracy of 5% of full scale or 10% of indicated value

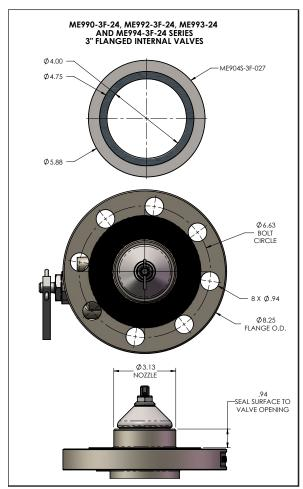
³ Xylan coated studs and bolts should be installed to the "Lubricated" torque spec. due to it's low friction

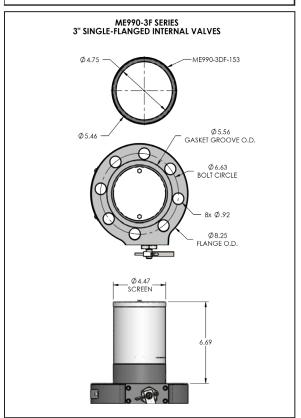
EXCELERATOR™ INTERNAL VALVES

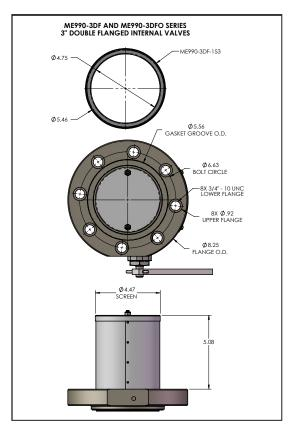
TANK FLANGE CONNECTIONS

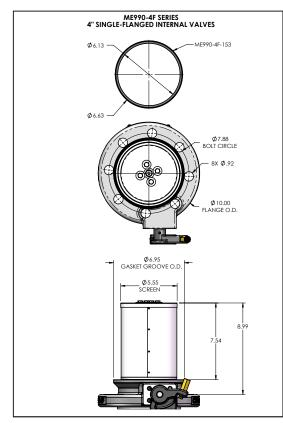


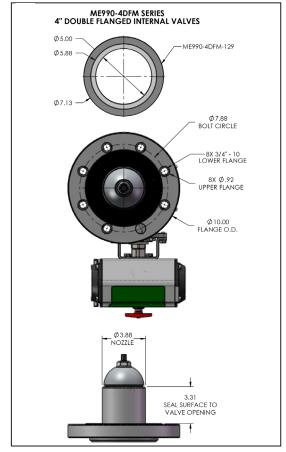


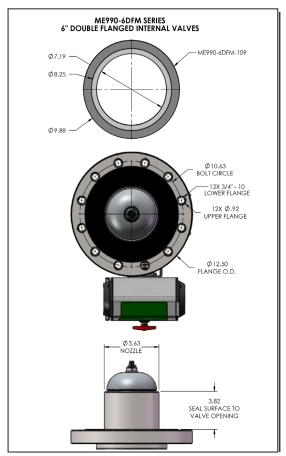














INTERNAL VALVE ACTUATORS

POWERTORQ SERIES

These direct drive actuators are designed to maximize the life of the internal valve by eliminating side pressure on the valve's packing stem. These actuators are intended to be used at remote locations or operated directly off the air brake system in bobtail or transport applications.

The low temperature factory installed seals allow these actuators to be used with air, nitrogen, carbon dioxide or LP-Gas vapor. In case of a fire the factory provided thermal plug melts at 212° Fahrenheit releasing pressure allowing the internal valve to close. The factory set rotation of these actuators require no modification, can be oriented in any direction and all hardware needed for installation is provided.

FEATURES

- Stainless steel all weather mounting hardware
- Field repairable under full tank pressure
- · Anodized aluminum actuator body with easy to see open/close indicator
- · No pinch points for operator safety
- Includes mounting bracket for ME707 Quick Release Valve Note: ME707 is not required for operation

ME225 Actuator Operating Pressure Limits: Minimum = 25 PSIG Maximum = 125 PSIG Recommended = 40-60 PSIG

ME707 & Internal

valves not included

Part No.	Actuator Type	Fits MEC*	Fits Fisher*	Internal Valve	
ME225	Direct Drive	ME990-10, ME991-10, ME992-10, ME992-12	Fisher® C407	1-1/4" Threaded	
ME226	Direct Drive	ME990-16, ME990-24, ME992-24, ME990S-3F-24, ME990S-2DFM, ME991-16, ME991-24, ME992-16, ME992-24, ME993S-16, ME993S-24, ME994S	Fisher® C402, C421, C427, C471, C477	2" & 3" Threaded	
ME227	Direct Drive	ME990S-3DF & ME990S-3DFM	Fisher® C403-24 & C483-24 Series	3" Double Flange	
ME228	Direct Drive	ME990-4F	Fisher® C404-32	4" Single Flange	
Also fits Cavagna 6902900 Series internal valves					

Fisher® and Fisher® Internal Valves are the trademarks of Emerson Process Management; Cavagna is the trademark of Cavagna Group

ME227

PowerTorq Actuators

ACCESSORIES

ME707 - The quick release valve is used in conjunction with Marshall Excelsior's air actuators to decrease the response time when closing actuators. They are particularly effective when long distances (75 feet or more) exist between the actuator and the actuator control valve.

ME708 - The 0-150 psig air pressure regulator prolongs the life of the air actuator and air system by allowing the air pressure to be set and regulated at the minimum required operating pressure for each individual system.

ME709 - The gas/air filter is used to filter foreign materials and/or particles from LP-Gas systems such as motor fuel/carburetion systems. Also designed to be used to filter air supply lines for internal and emergency shutoff valve actuator systems.

MEGR-130-50 - Pressure reducing regulator - Maximum 250 inlet, 50 PSI outlet set point



ME707

MADE IN USA



Universal Mounting Bracket Included

Part No.	Inlet	Outlet
ME707	3/8" FNPT	3/8" FNPT (2 Ports)
ME708	1/4" FNPT	1/4" FNPT
ME709	1/4" FNPT	1/4" MNPT
MEGR-130-50	1/4" FNPT	1/4" FNPT





MEGR-130-50



ME709

POWERSTROKE AND FASTROKE SERIES

Designed with a heavy duty stainless steel frame to withstand the toughest conditions. These actuators are intended to be used at remote locations or operated directly off the air brake system in bobtail or transport applications.

The actuator's smooth acting cam opens the internal valve lever when air, nitrogen, or carbon dioxide is applied to the line. When pressure to the line is released, the internal valve automatically closes. In case of a fire the factory provided thermal plug melts at 212° Fahrenheit releasing pressure allowing the internal valve to close. These actuators require no modification and all hardware needed for installation is provided.

Part No.	Actuator Type	Fits MEC*	Fits*	Internal Valve		
ME205	Airstroke™ by Firestone	ME990-10, ME991-10, ME992-10, ME992-12	Fisher® C407	1-1/4" Threaded		
ME205R	Airstroke [™] by Firestone	-	Reg0® A3209R & A3209D	1-1/4" Threaded		
ME206	#9 Chamber	ME990-16, ME990-24, ME990S-3F-24, ME990S-2DFM, ME991-16, ME991-24, ME992-16, ME992-24, ME993S-16, ME993S-24, ME994S	Fisher® C402, C421, C471,C427, C477	2" & 3" Threaded		
ME207	#9 Chamber	ME990S-3DF & ME990S-3DFM	Fisher® C403-24 & C483-24 Series	3" Double Flange		
ME207SF	#9 Chamber	ME990-3F	Fisher® C484-24 Series	3" Single Flange		
ME208SF	#24 Chamber	ME990-4F	Fisher® C404-32	4" Single Flange		
ME710	Airstroke [™] by Firestone	_	RegO® Flowmatic® Three-Way Valve			
* Also fits	* Also fits Cavagna 6902900 Series internal valves					



FaStroke Actuators



ACTUATOR OPERATING PRESSURE LIMITS:

Minimum = 20 PSIG Maximum = 125 PSIG Recommended = 20-25 PSIG

FEATURES

- Stainless steel all weather bracket
- Field repairable without complete disconnect from internal valve
- Repairable with common automotive brake chamber
- High gloss automotive grade black epoxy coating

PowerStroke Actuators







Airstroke™ is a trademark of Firestone Industrial Products Company, Fisher® and Fisher® Internal Valves are the trademarks of Emerson Process Management; RegO® and Flomatic® Internal Valves are the trademarks of Engineered Controls International, Inc. and Cavagna is the trademark of Cavagna Group



INTERNAL VALVE ACTUATORS


ACCESSORIES







Latches			
Part No.	Description		
ME990-10-902	Excelerator Manual Latch Assembly for 1-1/4" & 1-1/2" Threaded Internal Valves		
MEP990-24	Excelerator [™] Manual Latch Assy For ME990-16, ME990-24, ME991-16 and ME991-24, ME992-16, ME992-24, ME994S Internal Valves		
MEP990-4F	Excelerator [™] Manual Latch Assy For ME990-4F Series		



Releases			
Part No.	Description		
MEP650	Excelerator [™] Open/Close Cable Control Release with 50' Cable		
MEP651	Excelerator [™] Open/Close Cable Control Release - Only		

ESV / INTERNAL VALVE ACCESSORIES



Part No.	Description	
ME980-905	Universal ESV/Internal Valve Remote Release / No Cable	
ME980-905-25	Universal ESV/Internal Valve Remote Release W/ 25' Cable	
ME980-905-50	Universal ESV/Internal Valve Remote Release W/ 50' Cable	
ME980-906-25	Remote Release Cable Assy. 5/16-24UNF - 25' OAL	
ME980-906-50	Remote Release Cable Assy. 5/16-24UNF - 50' OAL	



EMERGENCY SHUTOFF VALVE ACTUATORS

POWERTORQ

Designed to be used with emergency shutoff valves in remote locations. Pressure to the line enables a smooth acting cam to completely open the emergency shutoff valve for full flow operation. When pressure to the line is released, the emergency shutoff valve automatically closes. In case of a fire a thermal plug melts at 212° Fahrenheit releasing pressure allowing the ESV to close. These actuators require no modification and all hardware needed for installation is provided.

The **PowerTorq** direct drive actuator maximizes the life of the emergency shutoff valve be eliminating side pressure on the valve's packing stem.

FEATURES

- Stainless steel all weather mounting hardware
- · Field repairable under full tank pressure
- Low temperature factory installed seals allow use with air, nitrogen, carbon dioxide or LP-Gas vapor
- Anodized aluminum actuator body with easy to see open/ close indicator
- No pinch points for operator safety
- Factory installed thermal plug
- Includes mounting bracket for ME707 Quick Release Valve.
 Note: ME707 is not required for operation



Actuator Operating Pressure Limits:

Minimum = 25 PSIG

Maximum = 125 PSIG

Recommended = 40-60 PSIG



Recommended = 20-25 PSIG

SAFETY STROKE

FEATURES

- Heavy duty stainless steel all weather bracket
- Use with air, nitrogen or carbon dioxide
- Uses existing Fisher® thermal plug

Part No.	Actuator Type	Fits MEC	Fits	ESV
ME551	Airstroke™ by Firestone	ME980-10, ME980-16, ME980-16-2F, ME980-24, ME980-24-3F, ME980-24-4F	Fisher® N550 Series	1-1/4", 2" & 3"
ME552	Direct Drive	ME980-10, ME980-16, ME980-16-2F, ME980-24, ME980-24-3F, ME980-24-4F	Fisher® N550 Series	1-1/4", 2" & 3"

Airstroke™ is a trademark of Firestone Industrial Products Company, Fisher® and Fisher® Internal Valves are the trademarks of Emerson Process Management




PNEUMATIC CONTROL / E-STOP KIT

Used in conjunction with MEC pneumatic controlled emergency shutoff valves (ESV) or internal valves to remotely open and close using compressed gas. Each kit includes all necessary components for connecting and charging a pneumatic control system complete with brackets, mounting hardware, and necessary placarding in a variety of orientations for fast reliable remote system shutdown.

- · Heavy duty pneumatic control and charging valves
- · Predrilled mounting plates and hardware
- Large easy to read placards / instruction labels
- Built in leak detection gauge
- Includes 100 FT of 1/4" poly tubing and necessary compression connectors
- Additional extension tubing and connectors available
- Suitable for use with dry air, nitrogen or LPG vapor
- Easy to install





MEC Pneumatic Control / E-Stop Kit			
Part No.	Description		
MEP980PN-100	MEC Complete Pneumatic Controls / E-Stop Kit w/ Placards & 100' Poly Tubing		

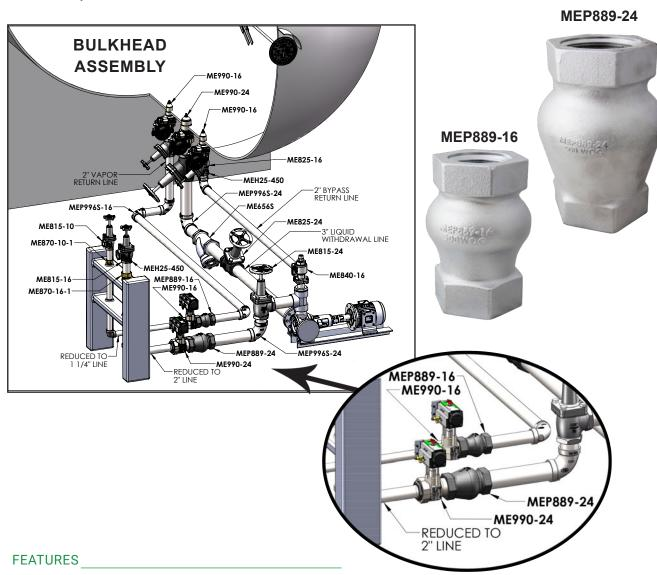
Accessories			
Part No.	Description	Material	
MEP980PN-105	Compression Tube Extension Adapter - 1/8" MNPT x 1/4" CC	Brass	
MEP980PN-106	Compression Tube Extension Tee - 1/4" CC	Brass	
MEP980PN-113	Tubing Extension 1/4" x 100 ft roll	Poly	
MEP980PN-901	Pnuematic Remote Charging Valve Assembly with Bracket	_	
MEP980PN-902	Pnuematic Remote E-Shutdown Valve Assembly with Bracket	_	



INTERNAL VALVE BELL HOUSINGS

HIGH CAPACITY - INLINE THREADED

Specifically designed to allow inline installation of threaded internal safety valves in place of traditional emergency shutoff valves. Each bell housing is designed with internal contours to allow ample unrestricted flow around standard internal safety valve closing poppets for reliable excess flow protection in the event of a downstream line failure or separation. Ideally suited for use in protecting bulkhead loading/unloading lines or other point of transfer applications when used with MEC *Excelerator* Internal Safety Valves.



- Cadmium plated ductile iron body for maximum durability
- · Provides dependable excess flow protection when used with internal safety valve installed downstream
- Internal safety valves provide thermal fire protection and can be operated with manual latch or pneumatic open/close actuators
- Ideal for step down line sizing excess flow protection for compliance to NFPA 58
- Exceptionally reliable, safe, and cost effective protection of liquid or vapor transfer lines

High Capacity Inline Threaded ESV/ISV Bell Housing				
Fits Part No. Description Internal Valve Models				
MEP889-24	3"FNPT Inline ESV/ISV Bell Housing	ME990-24 Series		
MEP889-16	2"FNPT Inline ESV/ISV Bell Housing	ME990-16 Series		



ESV/ISV BELL HOUSING KITS

HIGH CAPACITY - FLANGED

Used in conjunction with MEC *Excelerator*" flanged internal valves for excess flow protection on inline or drop down weld neck tank construction. Each bell housing is carefully contoured to allow ample unrestricted flow around the internal valve closing poppet for accurate and reliable excess flow protection in the event of a downstream line failure or separation. Ideally suited for protection of weld neck tank openings or as replacements to traditional emergency shut off (ESV) installations.

FEATURES

- Cadmium plated ductile iron body for maximum durability
- Precise interior contour for maximum flow around internal valve poppet
- Includes all studs/nuts & gaskets
- Suitable for use as inline ESV when used in conjunction with Excelerator™
 Internal Valves (internal valve sold separately)
- For use with LPG & NH3 400 PSI WOG

MEP990-2DFM



MEP990-3DFM



Part No.	Description	Fits Internal Valve Models
MEP990-2DFM	2"-300# Double Flange ESV/ISV Bell Housing Kit	ME990S-2DFM Series
MEP990-3DFM	3"-300# Double Flange ESV/ISV Bell Housing Kit	ME990S-3DFM Series
MEP990-4DFM	4"-300# Double Flange ESV/ISV Bell Housing Kit	ME990S-4DFM Series
MEP990-6DFM	6"-300# Double Flange ESV/ISV Bell Housing Kit	ME990S-6DFM Series



FLANGE REDUCING SPOOL ADAPTER

Used in conjunction with MEC *Excelerator™* flanged internal valves for excess flow protection on inline or drop down weld neck tank construction to safely increase or decrease tank connections or line sizing in accordance to NFPA #58 code requirements. Each bell housing is carefully contoured to allow ample unrestricted flow around the internal valve closing poppet for accurate and reliable excess flow protection in the event of a downstream line failure or separation. Ideally suited for protection of weld neck tank openings, as replacements to traditional emergency shut off (ESV) installations or to adapt flanged vapor relief tank openings from 4" to 3" or vice versa such as needed to replace ACF type relief valves.

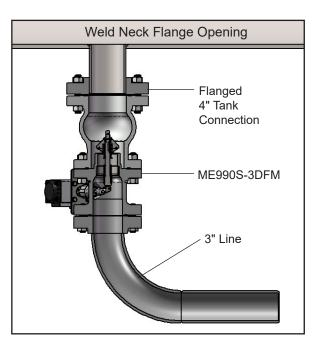
FEATURES

- Cadmium plated ductile iron body for maximum durability
- Precise interior contour for maximum flow around internal valve poppet
- Includes all studs/nuts & gaskets
- Suitable for use as inline ESV when used in conjunction with Excelerator[™]
 Internal Valves (internal valve sold separately)
- For use with LPG & NH3 400 PSI WOG

MEP990-4DFM/3DFM







4" x 3" Flange Adapting Spool				
Part No.	Description	Fits Internal Valve Models		
MEP990-4DFM/3DFM	4"-300LB x 3"-300LB Flanged ACF/ESV/ISV Adapting Spool Kit	ME990S-3DFM Series		



EMERGENCY SHUTOFF VALVES

Emergency Shutoff Valves (ESV's) are designed to provide as means for rapid and positive shutdown of gas lines should a down stream rupture or piping break occur. Due to the presence of a built-in fusible element at the valve operating hub the ESV will automatically close when exposed to heat between 212° F. - 250° F. These valves are ideally suited for installation at bulkheads or inline plumbing for automatic emergency shutdown as a result of fire or to provide immediate and positive manual or remote shutdown.

FEATURES

- Powder coated ductile iron body for maximum durability
- Integral swing away valve with soft seat to promote maximum product flow and minimize product loss in the event of a fire.
- · All stainless steel internal component construction provides maximum corrosion resistance
- Flanged end connection for ease of field service
- UL LISTED for use with LP Gas and Anhydrous Ammonia 400 PSI WOG
- · Integral fusible element for automatic closure when exposed to fire
- Durable PTFE packing gland and resilient seals provide long lasting service life
- Available with pneumatic or cable style latch mechanism











ME980-24

Part No.	Description	Latch Type	Material	Flange Material	OAL	Accessories
ME980-6	3/4" FNPT Emergency Shutoff Valve (ESV)	Pneumatic		Ductile Iron		_
ME980C-6	3/4" FNPT Emergency Shutoff Valve (ESV)	Cable		Ductile Iron	4-3/4"	-
ME980-8	1" FNPT Emergency Shutoff Valve (ESV)	Pneumatic		Ductile Iron	4-3/4	_
ME980C-8	1" FNPT Emergency Shutoff Valve (ESV)	Cable		Ductile Iron		_
ME980-10	1-1/4" FNPT Emergency Shutoff Valve (ESV)	Pneumatic		Ductile Iron		_
ME980C-10	1-1/4" FNPT Emergency Shutoff Valve (ESV)	Cable		Ductile Iron	5-3/8"	_
ME980-12	1-1/2" FNPT Emergency Shutoff Valve (ESV)	Pneumatic		Ductile Iron	3-3/6	_
ME980C-12	1-1/2" FNPT Emergency Shutoff Valve (ESV)	Cable		Ductile Iron		-
ME980-16	2" FNPT Emergency Shutoff Valve (ESV)	Pneumatic	Ductile	Cast Steel	6-7/8"	_
ME980C-16	2" FNPT Emergency Shutoff Valve (ESV)	Cable	Iron	Cast Steel	0-7/8	_
ME980-24	3" FNPT Emergency Shutoff Valve (ESV)	Pneumatic		Ductile Iron	0.5/0"	_
ME980C-24	3" FNPT Emergency Shutoff Valve (ESV)	Cable		Ductile Iron	9-5/8"	_
ME980-16-2F	2" - 300 lb. Flange Emergency Shutoff Valve (ESV)	Pneumatic		Ductile Iron	11-7/8"	ME980SK-16
ME980C-16-2F	2" - 300 lb. Flange Emergency Shutoff Valve (ESV)	Cable		Ductile Iron	11-7/8	Stud Kit
ME980-24-3F	3" - 300 lb. Flange Emergency Shutoff Valve (ESV)	Pneumatic		Ductile Iron	14-1/8"	
ME980C-24-3F	3" - 300 lb. Flange Emergency Shutoff Valve (ESV)	Cable		Ductile Iron	14-1/8	ME980SK-24
ME980-24-4F	4" - 300 lb. Flange Emergency Shutoff Valve (ESV)	Pneumatic		Ductile Iron	14-1/4"	Stud/Nut Kit
ME980C-24-4F	4" - 300 lb. Flange Emergency Shutoff Valve (ESV)	Cable		Ductile Iron	14-1/4	

To order ESV with Pneumatic Actuator add "A" after the prefix part number i.e. ME980A-10 (available for 1-1/4" - 4" styles} To order ESV with Rotary Actuator add "AR" after the prefix part number i.e. ME980AR-10 (available for 1-1/4" - 4" styles}



HIGH CAPACITY - FLANGED

Emergency Shutoff Valves (ESV's) are designed to provide rapid and positive shutdown of gas lines should a downstream rupture or piping break occur. Due to the presence of a built-in fusible element at the valve operating hub the ESV will automatically close when exposed to heat between 212° F. - 250° F. These valves are ideally suited for installation at bulkheads or inline plumbing for automatic emergency shutdown as a result of fire or to provide immediate and positive manual or remote shutdown.

- Cadmium plated steel / ductile iron body for maximum durability
- Long stroke internal valve poppet for maximum product flow
- · All stainless steel internal component construction provides maximum corrosion resistance
- Flanged end connection for ease of field service
- For use with LP Gas and Anhydrous Ammonia 400 PSI WOG
- Integral fusible element for automatic closure when exposed to fire
- Durable PTFE packing gland and resilient seals provide long lasting service life
- Pre-mounted inlet bell housing for quick and easy installation
- All mounting hardware included





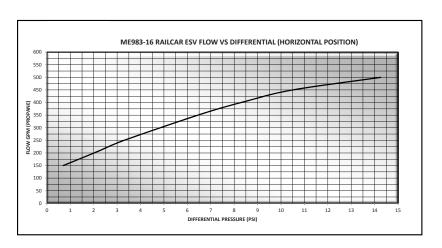
Emergency Shut Off Valves (ESV's)				
Part No. Description Actuator				
ME980SAR-4DFM	ME980SAR-4DFM 4" - 300LB Flange Emergency Shutoff Valve (ESV)			
ME980SAR-6DFM	6" - 300LB Flange Emergency Shutoff Valve (ESV)	Rotary		



EXCELERATOR™ HIGH FLOW RAILCAR ESV

Excelerator Railcar Emergency Shutoff Valves (ESV's) are designed to provide rapid and positive shutdown of gas lines should a downstream rupture or piping break occur during product transfer. Featuring a built-in fusible element at the valve operating hub to ensure the ESV will automatically close when exposed to heat between 212° F. -250° F. In addition to the fusible element, the Excelerator Railcar ESV's are equipped with a poppet design similar the MEC internal safety valves that provides an integral excess flow feature. MEC offers a variety of closing flow values ranging from very high liquid flow rates to more moderate vapor flow rates depending on the application. MEC Excelerator Railcar ESV's are equipped standard with quick disconnect internal pneumatic operators for rapid and reliable open/close of the poppet allowing for convenient on site or remote shutdown of the valve.

- 316 Stainless Steel Body
- All stainless steel internal component construction provides maximum corrosion resistance
- · Hardened stainless steel flanged end connection for durability and ease of field service
- (I) Listed for use with LP Gas and Anhydrous Ammonia 400 PSI WOG
- Integral fusible element for automatic closure when exposed to fire
- Durable PTFE packing gland with resilient seals providing long lasting service life
- 100% field repairable no special tools required
- E-Z grip ribs for installation even with heavy protective hand wear



Part No.	Description	Closing Flow GPM/LPG
ME983-16/150	High Flow Railcar ESV 2" FNPT X 2" FNPT	150*
ME983-16/250	High Flow Railcar ESV 2" FNPT X 2" FNPT	250
ME983-16/500	High Flow Railcar ESV 2" FNPT X 2" FNPT	500
ME983-16	High Flow Railcar ESV 2" FNPT X 2" FNPT	~



[~] Available with FFKM, FKM and Neoprene seal materials







[~] For NH3 multiply GPM by .90

FIRE EMERGENCY SHUT OFF VALVES

GLOBE AND ANGLE CONFIGURATIONS

Fire Emergency Shutoff Valves (FSV's) are designed for use in conjunction with some fire suppression systems in gas-operated kitchens to provide rapid interruption of gas supply should a fire occur. The emergency shut-off valve mechanism requires a cable connection from the cam latch to the system control unit through a series of EMT conduit and corner pulleys. The valve will automatically close when the suppression system's fusible link separates in a fire condition, ultimately causing enough force on the connected cable to trip the gas shut-off trigger. The valve can also be closed manually by pulling the release cable. Once the valve has been tripped to close, it must be manually reset to restore gas service. The ME810FSV and ME820FSV series valves feature superior construction for ease of use and durability.

Fire Emergency Shut Off Valves (FSV's)				
Part No. Angle	Inlet & Outlet (FNPT)	1/4" NPT side ports		
ME810FSV-4	1/2"	2		
ME810FSV-6	3/4"	2		
ME810FSV-8	1"	2		
Globe				
ME820FSV-4	1/2"	1		
ME820FSV-6	3/4"	1		
ME820FSV-8	1"	1		



ME820FSV Series
Globe style configuration

- Entire valve mechanism and protective cover can be rotated 360 degrees offering maximum installation versatility
- Powder coated ductile iron body offers strength and durability
- All stainless steel internal component construction provides maximum corrosion resistance
- Release mechanism requires 10 lbs. of pull force to release allowing valve to close
- Constructed with unique handle design for easy cam reset
- Maximum operating pressure is 138 kPa (20 psig)
- Can be used in temperatures ranging from 0°C to 49°C (32°F to 120°F)
- Valves may be installed in a horizontal or vertical orientation
- S-hook included for connecting the cable from the control unit to the valve release mechanism





FLOW INDICATING SWING CHECK VALVES

Promotes maximum pump efficiency by providing system operators with a visual inspection point for monitoring liquid flow conditions as well as providing a soft seat back check valve to prevent reverse product flow. Installation of a flow indicating swing check valve upstream of the pump allows the operator to observe product flow and make pump adjustments for maximum flow without cavitation. Suitable for stationary and mobile applications.



- Removable flanged ends for ease of field service
- Integral swing away check valve with soft seat to promote maximum product flow and prevent reverse product flow
- All stainless steel internal component construction provides maximum corrosion resistance
- Magnetically coupled flow indicator for maximum protection against leaks and minimal resistance to product flow
- Clear/Easy to read flow indicator with "Glow" arrow allows the operator to easily see if the valve is open or closed
- (I) LISTED for use with LP Gas and Anhydrous Ammonia 400 PSI WOG

Part No.	Description	Material	Flange Material	OAL
ME981-6	3/4" FNPT Flow Indicating Check Valve	Ductile Iron	Ductile Iron	4-3/4"
ME981-8	1" FNPT Flow Indicating Check Valve	Ductile Iron	Ductile Iron	4-3/4"
ME981-10	1-1/4" FNPT Flow Indicating Check Valve	Ductile Iron	Ductile Iron	5-3/8"
ME981-16	2" FNPT Flow Indicating Check Valve	Ductile Iron	Cast Steel	6-7/8"
ME981-24	3" FNPT Flow Indicating Check Valve	Ductile Iron	Ductile Iron	9-5/8"
ME982-10	1-1/4" FNPT Non-Indicating Check Valve	Ductile Iron	Ductile Iron	5-3/8"
ME982-16	2" FNPT Non-Indicating Check Valve	Ductile Iron	Cast Steel	6-7/8"
ME982-24	3" FNPT Non-Indicating Check Valve	Ductile Iron	Ductile Iron	9-5/8"
ME981-16-2F	2" - 300 lb. Flange Flow Indicating Check Valve	Ductile Iron	Ductile Iron	11-7/8"
ME981-24-3F	3" - 300 lb. Flange Flow Indicating Check Valve	Ductile Iron	Ductile Iron	14-1/8"
ME981-24-4F	4" - 300 lb. Flange Flow Indicating Check Valve	Ductile Iron	Ductile Iron	14-1/4"
ME982-16-2F	2" - 300 lb. Flange Flow Non-Indicating Check Valve	Ductile Iron	Ductile Iron	11-7/8"
ME982-24-3F	3" - 300 lb. Flange Flow Non-Indicating Check Valve	Ductile Iron	Ductile Iron	14-1/8"
ME982-24-4F	4" - 300 lb. Flange Flow Non-Indicating Check Valve	Ductile Iron	Ductile Iron	14-1/4"



EXCELA-FLANGE™ SIGHT FLOW SWING CHECK VALVE

The ME874S-16 Sight Flow Swing Check Valves feature our new modular *Excela-Flange™* 4-Bolt Inlet/Outlet design that can be easily adapted to both NPT thread or socket weld type A companion flanges (ME840 & ME841 Series) from 1-1/4″ - 2″ in diameter making it universal to piping sizes within this range. MEC Sight flow valves are designed with the most durable, impact resistant glass in the industry. This sight flow valve allows bulk plant operators an inspection point to visually monitor liquid flow conditions which allows the operator to achieve maximum pump efficiency. They also features a soft seat swing away check valve which limits flow to one direction. This check valve is usually closed until pressure activates the valve when flow is directed into piping or containers causing the valve to open. When flow stops or reverses, the check returns to the closed position minimizing product loss in the event of a line failure.

Installing a sight flow valve upstream of a plant pump, allows the operator to observe product flow and make pump adjustments for maximum flow without the liquid forming vapor bubbles causing uneven flow patterns and significantly reducing efficiency. Additionally, installing a sight flow valve at the loading arm of a plant allows the operator to maintain consistent observation of pump conditions. This valve is suitable for stationary and mobile applications. Installing this valve on a compressor operation will provide a visual indication of when the tank car or transport is emptied of liquid and ready for vapor recovery.



- 4 bolt universal inlet / outlet flanges
- Specially formulated, large diameter, impact resistant sight glass with O-ring packing seals for maximum safety and visibility
- Durable ductile iron body with cadmium plated finish for maximum durability
- All stainless steel internal components for maximum corrosion resistance
- Integral swing check valve with soft seat to promote maximum product flow and minimize product loss in the event of a line failure
- Standard nitrile seat, available in FKM or FFKM
- (UL) Listed for use with LP Gas and NH3 400 PSI / WOG
- For use with all Type A (ME840 & ME841 Series) companion flanges

Part No.*	Description	Inlet	Outlet	Mating Flange Type	Weight (lbs.)
ME874S-16	2" - 4 Bolt Double Flange Sight Flow Valve	4 Bolt Flange Type B	4 Bolt Flange Type B	А	16.0

^{*} To order no check add "NC" after the prefix part number - i.e. ME874SNC-16
To order FFKM add "K" after the prefix part number - i.e. ME874SK-16
To order FKM add "V" after the prefix part number - i.e. ME874SV-16



SIGHT FLOW SWING CHECK VALVE

Designed with the most durable, impact resistant glass in the industry. This sight flow valve allows bulk plant operators an inspection point to visually monitor liquid flow conditions which allows the operator to achieve maximum pump efficiency. Also features a soft seat swing away check valve which limits flow to one direction. This check valve is usually closed until pressure activates the valve when flow is directed into piping or containers causing the valve to open. When flow stops or reverses, the check returns to the closed position minimizing product loss in the event of a line failure.

Installing a sight flow valve upstream of a plant pump, allows the operator to observe product flow and make pump adjustments for maximum flow without the liquid forming vapor bubbles causing uneven flow patterns and significantly reducing efficiency. Additionally, installing a sight flow valve at the loading arm of a plant allows the operator to maintain consistent observation of pump conditions. This valve is suitable for stationary and mobile applications.

Installing this valve on a compressor operation will provide a visual indication of when the tank car or transport is emptied of liquid and ready for vapor recovery.

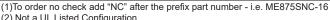
FEATURES

- Specially formulated, large diameter, impact resistant sight glass with O-ring packing seals for maximum safety and visibility
- Durable ductile iron body with cadmium plated finish for maximum durability
- All stainless steel internal components for maximum corrosion resistance
- Integral swing check valve with soft seat to promote maximum product flow and minimize product loss in the event of a line failure
- Standard nitrile seat, available in FKM or Neoprene
- (UL) Listed for use with LP Gas and NH3 400 PSI / WOG
- Hexagon cast ends for ease of installation





Part No. ⁽¹⁾	Inlet & Outlet FNPT	Seal Material	OAL
ME875S-16		Nitrile	5-3/4"
ME875SN-16	2" FNPT	Neoprene	5-3/4"
ME875SV-16		FKM	5-3/4"
ME875S-24		Nitrile	7-3/8"
ME875SN-24	3" FNPT	Neoprene	7-3/8"
ME875SV-24		FKM	7-3/8"
ME875S-3F (2)		Nitrile	10-1/2"
ME875SN-3F (2)	3"-300LB Flange	Neoprene	10-1/2"
ME875SV-3F (2)		FKM	10-1/2"



(2) Not a UL Listed Configuration



Y-STRAINERS

Designed for flow in one direction to guard against debris in pipelines that could cause damage to pumps, valves or other equipment. Can be installed horizontally or vertically. They are available in three stainless steel mesh sizes. The mesh size equals the number of holes per square inch i.e. the smaller the number the larger the holes.

A shutoff valve installed on the filter basket outlet allows for convenient blow-off cleaning of Y-Strainer while under pressure. The ME656S Series Ductile Iron Strainers are available in 3" or 4" -300LB ANSI flange sizes with threaded blow-off ports. All strainers come standard with 40 mesh stainless steel reinforced screens for maximum durability and protection of downstream equipment. Plugs for the threaded blow-offs are available at additional cost.*









ME656S



ME656S-3F



FEATURES

- Durable ductile iron body with automotive grade powder coat finish
- Rated 600 PSI / WOG
- · Optional factory installed plug*
- Designed for LP-Gas or NH₃

ME656S-3F-901 ME656S-3F Replacement Screen



See replacement parts section

	Part No.*		Dlaw Off Dlug	Inlet & Outlet	
20 Mesh Screen	40 Mesh Screen	80 Mesh Screen		FNPT	
ME650S/20	ME650S	ME65 0S/80	1/2"	1/2"	
ME651S/20	ME651S	ME651S/80	1/2"	3/4"	
_	ME652S	ME652S/80	3/4"	1"	
ME653S/20	ME653S	ME653S/80	3/4"	1-1/4"	
_	ME654S	_	1"	1-1/2"	
ME655S/20	ME655S	ME655S/80	1"	2"	
_	ME655S-2F	-	1"	2"-300 LB Flange	
_	ME656S	ME656S/80	1-1/4"	3"	
_	ME656S-3F	-	1-1/4"	3"-300 LB Flange	
-	ME656S-4F	-	1-1/4"	4"-300 LB Flange	

^{*} To add a factory installed plug use a "P" after the prefix number i.e. ME650SP/20



LPG/NH₃ HIGH CAPACITY DISPENSING FILTER

The new ME680 LPG/NH3 Dispenser Filter is designed to remove 99.9% of solid contaminants. These contaminants can be introduced into the system during the refining process from holding tanks as well as the delivery trucks used to transport the liquid fuel. This filter is used to protect critical engine components such as fuel injectors on propane powered vehicles which include: shuttle buses, delivery trucks and vans, taxi cabs, lift trucks, as well as turf maintenance vehicles.

The filter housing is constructed from high strength forged aluminum. The entire housing is powder coated for long term outdoor use. There are two internal primary seals inside the filter element used to prevent contaminants from entering into the downstream. There is a 1" hex nut located on the bottom of the bowl for easy removal and maintenance.

The element is constructed of pleated micro glass media, reinforced with an epoxy coated wire for added strength and corrosion resistance. This pleated element design offers a higher contaminant-loading capacity and offers a lower pressure drop than other standard elements. The element also has a pleated steel inner retainer for additional strength and durability.



SPECIFICATIONS:

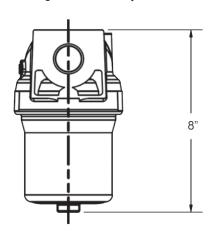
Port Size: 1" NPT

Max Pressure: 350 PSIG Max. Temp: 175° F (79° C)

Head Material: Aluminum

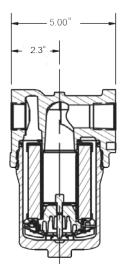
Internal Components: Stainless Steel Bowl: Aluminum

Seals: Nitrile Weight: 5.5 lbs Length: 8.07" Width: 5.00"



FEATURES

- High-grade forged aluminum body construction
- Durable powder coated exterior
- 5/16-18 UNC tapped mounting holes for easy installation
- 1" hex nut on bottom of bowl for easy maintenance
- Pleated element offers higher contaminant loading capacity and lower pressure drop
- 35 GPM/LPG @ 6.2 PSI pressure differential
- Removes solid contaminants from LPG/NH₃ (20 micron rated element)
- 1" FNPT inlet/outlet connections
- 350 PSI maximum pressure
- 1/4" FNPT plugged ports both upstream and downstream of the filter element



Part No.	Description	Inlet	Outlet	Filter Element	Flow Rate *		
ME680-8 High Capacity Dispensing Filter		1" FNPT	1" FNPT	20 micron	35 GPM/LPG		
Inline Filters							
Part No.	Description						
ME204	1/4"MNPTx1/4"FNPT Brass Gauge Dampener / Filter						
ME709	1/4"FNPT x 1/4"MNPT Inline Fuel Filter						



MADE IN USA







ME204

ME709

PIPEAWAY ADAPTERS

Designed to be installed between semi-internal pressure relief valves and vent stacks or at any point in plant plumbing where breakaway protection is needed. This plated steel adapter has a weak section to help protect the relief valve if vent stack is damaged or to help protect plant plumbing from catastrophic failure.

Part No.	Inlet & Outlet	Material
MEP104-24	3" FNPT	Steel






BREAKAWAY BULK HEAD ADAPTERS

Designed to be installed on the stantion head or at any point in plant plumbing where breakaway protection is needed. Internal hex broach allows for easy removal from plumbing if broken off.

Part No.	Inlet & Outlet	Material
ME870-6-1	3/4" NPT	Brass
ME870-10-1	1-1-4" NPT	Brass
ME870-16-01	2" NPT	Brass





ME870-16-01

CLAMP STYLE HOSE COUPLINGS

These hose couplings are user friendly and can be easily installed in the field. A steel or ductile hose barb is inserted into the hose and two outer clamps, positioned on the outside of the hose, have a boss to keep the bolts from rotating while the clamps compress the hose for a leak free seal.

NOTE: Clamps must be installed with clamp lip fully engaged into flange groove on hose barb body.

FEATURES

- Hose barbs constructed of zinc plated steel or ductile iron with automotive grade powder coat finish
- · Ductile iron body
- Optional integrated female Acme swivel eliminates weight of additional couplings
- Includes hose barb and two clamps, nuts and bolts



ME3162-20

Part No.	Hose Barb	Outlet MNPT	Finish
ME3162-08	1/2"	1/2"	
ME3162-12	3/4"	3/4"	
ME3162-12S	3/4"	1-3/4" F. Acme Steel	
ME3162-1216	3/4"	1"	Zinc Plated
ME3162-16	1"	1"	Steel
ME3162-16S	1"	1-3/4" F. Acme Steel	
ME3162-1612	1"	1-1/4"	
ME3162-2016	1-1/4"	1"	
ME3162-20	1-1/4"	1-1/4"	
ME3162-2018S	1-1/4"	1-3/4" F. Acme Steel	
ME3162-2020S	1-1/4"	2/1/4" F. Acme Steel	
ME3162-24	1-1/2"	1-1/2"	Powder
ME3162-24S	1-1/2"	2-1/4" F. Acme Steel	Coated Ductile Iron
ME3162-32	2"	2"	Duotile li oli
ME3162-32B*	2"	3-1/4" F. Acme Brass	
ME3162-32S	2"	3-1/4" F. Acme Steel	

NOTE: Rated for LP-Gas



BREAKAWAY COUPLINGS

Designed to provide a safe way to transfer LP-Gas and NH₃ without sacrificing flow. The FloKill Breakaway Coupling flows both directions and protects against expensive loss of product or equipment damage if a pull-away occurs during a transfer operation. One end of the breakaway coupling should be attached to a fixed or sturdy point. In the event of an excessive amount of pull force, the breakaway coupling will separate and immediately shutoff product flow in both directions.

To reconnect the valve, pressure needs to be relieved from both ends of the line, therefore it is recommended that a safe way to bleed down the line is provided upstream and downstream. After the lines have been depressurized use Marshall Excelsior's re-installation tool (MEP128-6) for 3/4" or slide the male end into the female side and pull the collar back until they lock. After reconnection the line must be tested using Marshall Excelsior Leak Detector to check for leaks before any product is transferred. The breakaway coupling may be used on vapor or liquid lines on transports, delivery trucks, motor fuel containers, fill cabinets and other miscellaneous filling operations.

NOTE: It is recommended that breakaway couplings be safety tested monthly to confirm that proper separation occurs in the event of a pull-away. Dry air is suggested for a source of pressure during testing.

FEATURES

- Nitrile soft seat provides positive shutoff both upstream and downstream of source
- 100—300 lbs of force required for disconnect
- Approximately 100 lbs of force to reconnect
- Large internal bore for increased flow
- Durable plated steel construction
- Rated for LP-Gas & NH₃





Par	t No.	Connection	OAL	Accessory
Bracket Style	Lanyard Style	FNPT	Length	Reassembly Tool
ME860S-6	ME861S-6	3/4"	6"	MEP128-6
ME860S-8	ME861S-8	1"	6-3/4"	_
ME860S-10	ME861S-10	1-1/4"	7-3/4"	_
_	ME861S-16*	2"	10-1/4"	_

* Rated for LP Gas Only





FILLER & VAPOR COUPLINGS

These couplings are used as connections between the hose and transfer valve. The filler coupling is designed to provide different connections for the end of a hose (inlet) or an angle, globe or quick acting valve (outlet) when transferring liquid. The vapor coupling is designed to be used with valves having an upper check mechanism. The nose piece on the vapor coupling opens the check valve allowing vapor equalization.

The extended style has a stainless steel female Acme nut insert cast into the heavy duty aluminum handle. All filler and vapor couplings come with a factory installed retaining ring unless noted. The retaining ring limits the travel of the handle or nut during disconnect reducing spin-offs and promoting proper venting of the captured product.



	Part No.								
	В	rass	Brass Wing		Steel*			F.	MNPT
Service Type	Knurled	Wing Nut	Nut/Steel	Knurled	Wing	Extende	ed Handle	Acme	IVIIVI
.,,,,,	Nut	willig Nut	Nipple	Nut	Nut	Standard	Fluted		
	ME100	_	_	_	_	_	_	1-1/4"	3/8"
	ME101	_	-	_	_	_	_	1-1/4"	1/2"
	ME110	ME110C	1	-	_	ME635-4	ME635G-4	1-3/4"	1/2"
	ME111	ME111C	_	ME111S	ME111SC	ME635-6	ME635G-6	1-3/4"	3/4"
	_	_	-	_	ME113SC	_	_	1-3/4"	3/4" FNPT
Liquid	ME112	ME112C	_	ME112S	ME112SC	ME635-8	ME635G-8	1-3/4"	1"
Liquid	_	_	_	_	_	ME635-10	ME635G-10	1-3/4"	1-1/4"
	_	ME120** ME120WR	ME120S** ME120SWR	_	ME121S** ME121SWR	_	-	2-1/4"	1-1/4"
	_	ME130B** ME130BWR	ME130** ME130A*** ME130WR	_	ME130S** ME130SWR	_	_	3-1/4"	2"
	_	_	ME664-24 (Bronze/ Steel)	-	ME634-24	_	_	4-1/4"	3"
	ME140	-	_	_	_	_	-	1-1/4"	3/8"
	ME141	_	_	ME141S	_	_	ME645G-4	1-1/4"	1/2"
	_	_	-	_	-	_	ME645G-6	1-1/4"	3/4"
Vapor	_	_	_	_	_	ME646-4	ME646G-4	1-3/4"	1/2"
Vapoi	ME150	ME150C	_	ME150S	ME150SC	ME646-6	ME646G-6	1-3/4"	3/4"
	ME151	ME151C	_	ME151S	ME151SC	ME646-8	ME646G-8	1-3/4"	1"
	_	_	_	_	_	ME646-10	ME646G-10	1-3/4"	1-1/4"
	_	_	ME160	_	ME160S	_	_	2-1/4"	1-1/4"



^{**} Does not include a factory installed retaining ring

NOTE: Pressure rated for 400 WOG
ME634-24 & ME664-24 Non-UL Rated







^{***} Includes factory installed filter screen

3-1/4" EXTENDED ACME ADAPTER

W/ EXTENDED RELIEF AND BLOWDOWN PORTS

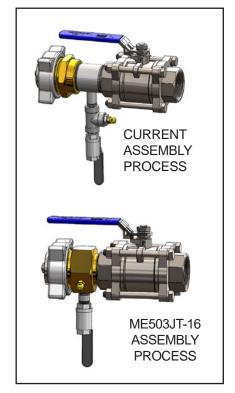
The **ME503JT Series Acme adapters** (available in brass or steel construction) feature an extended body designed to allow blowdown line and hydrostatic relief installation directly from the fitting in transport inlet/outlet plumbing installations.

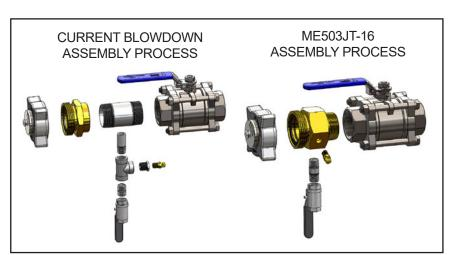
The Extended Acme Adapter is 2" MNPT x 3-1/4" Male Acme, featuring both 1/4" FNPT and 1/2" FNPT side auxiliary ports, allowing direct connection of the blowdown line and installation of a hydrostatic pressure relief valve (MEH225 Series) or bleed valve (MEJ400 Series).





- Durable brass or steel construction
- Adapters include Nitrile Acme gasket
- Rated 400 WOG
- · Reduces amount of components for the blowdown line set-up
- Reduces potential leak points
- Eliminates the need for welding
- · Reduced assembly time
- · Reduces weight on the transport truck





			Aux. Hole		Application	
Part No.	Description	#1	#2	Material	LPG	NH3
ME503JT-16 3-1/4" M. Acme x 2" MNPT Adapter w/		1/4" NDT	1/0" NDT	Brass	Υ	N
ME503SJT-16	extended body	1/4" NPT	1/2" NPT	Steel	Υ	Υ

Accessories					
Part No. Description					
MEH225	Hydrostatic Relief Valve - Brass				
MEH225SS	Hydrostatic Relief Valve - Stainless Steel				
MEJ400	Liquid Level Vent Valve - Brass				
MEJ400/72	Low Emission Liquid Level Vent Valve #72 Orifice - Brass				
MEJ400SC	Self Cleaning Liquid Level Vent Valve - Brass				
MEJ402S	Liquid Level Vent Valve w/ T-Handle - Stainless Steel				





	Part No.				
Brass					MANIDT
No Screen	Factory Installed Screen	Steel*	M. Acme	FNPT	MNPT
ME498-4/2	_	_	1-1/4"	1/4"	1/2" **
ME498-6/3	_	_	1-1/4"	3/8"	3/4" **
ME192	_	_	1-1/4"	1/2"	_
ME193	_	-	1-1/4"	3/4"	_
ME210	_	_	1-3/4"	1/4"	_
ME211	_	-	1-3/4"	3/8"	-
ME212	_	_	1-3/4"	1/2"	_
ME213	_	ME213S	1-3/4"	3/4"	_
ME214	_	ME214S	1-3/4"	1"	_
ME502-12/8	_	-	2-1/4"	1"	1-1/2" **
ME502-16/10	_	ME502S-16/10	2-1/4"	1-1/4"	2" **
ME502-16/12	_	-	2-1/4"	1-1/2"	2" **
ME250	ME250A	_	3-1/4"	1-1/4"	_
ME251	ME251A	_	3-1/4"	1-1/2"	-
ME252-16	ME252A-16	ME252S-16	3-1/4"	2"	_
ME508-24	ME508A-24	ME508S-24	3-1/4"	3"	_







NOTE: Pressure rated for 400 WOG





1/4" FNPT with Vent Hole & #54 Orifice





	Brass		Steel*				ENDT/
Factory Machined 1/4" FNPT with Vent Hole	Factory Installed Brass Vent Valve	Factory Installed Stain- less Steel Vent Valve	Factory Machined 1/4" FNPT with Vent Hole	Factory Installed Brass Vent Valve	Factory Installed Stain- less Steel Vent Valve	M. Acme	FNPT/ MNPT
ME252J-16	ME252JB-16	ME252JS-16	ME252SJ-16	ME252SJB-16	ME252SJS-16	3-1/4"	2" FNPT
ME503J-16	ME503JB-16	ME503JS-16	ME503SJ-16	ME503SJB-16	ME503SJS-16	3-1/4"	2" MNPT

NOTE: To add a factory installed screen use an "A" after the prefix number i.e. ME252AJB-16 Pressure rated for 400 WOG



Part No.		M. Acme	Female			
Brass	Steel*	W. Acme	UNC Thread			
ME209	ME209S	1-3/4"	3/8"-16			
To hold hose end valve secure when not in use						

^{*} Rated for LP-Gas & NH3



^{*} Rated for LP-Gas & NH3

^{**} Male Thread Outside & Female Thread Inside

^{*} Rated for LP-Gas & NH,

ACME ADAPTERS

		Part No.					
	Brass		Steel (1)	M.	MANIDE	FNDT
No Screen	1/8" FNPT Side Port	Factory Installed Screen	No Screen	1/8" FNPT Side Port	Acme	MNPT	FNPT
ME498-4/2	_	_	_	_	1-1/4"	1/2"	1/4" (2)
ME498-6/3	_	_	_	_	1-1/4"	3/4"	3/8" ⁽²⁾
_	_	_	ME520S-8	_	1-1/4"	1"	_
_	_	_	ME521S-4	_	1-3/4"	1/2"	_
ME215	_	_	ME215S ME215SS (4)	_	1-3/4"	3/4"	_
ME216	_	-	ME216S	_	1-3/4"	1"	_
ME217	ME217J	ME217A	ME217S	ME217SJ	1-3/4"	1-1/4"	_
ME233	ME233J	-	ME233S	ME233SJ	2-1/4"	1-1/4"	_
ME502-12/8	_	-	_	_	2-1/4"	1-1/2"	1" ⁽²⁾
ME502-16/10	_	-	ME502S-16/10	_	2-1/4"	2"	1-1/4" ⁽²⁾
ME502-16/12	_	-	_	_	2-1/4"	2"	1-1/2" ⁽²⁾
ME503-16	-	ME503A-16	ME503S-16	_	3-1/4"	2"	_
ME503-20	_	ME503A-20	_	_	3-1/4"	2-1/2"	_
ME262	-	ME262A	ME262S	-	3-1/4"	3"	_
ME504-24 (3)			_		4-1/4"	3"	_



NOTE: Pressure rated for 400 WOG

- (2) Male thread outside & female thread inside
- (3) Not a UL listed configuration
- (4) "SS" indicates stainless steel

MEP502

MADE IN USA





Part No.	Description
MEP502	1-3/4" M. Acme x 1-3/4" F. Acme Conical Filter Adapter
MEP503	Conical Filter Screen only for 3-1/4" M Acme Adapters30 Mesh - Stainless Steel
MEP503K	Conical Filter Screen and Retainer for 3-1/4" M Acme Adapters - 30 Mesh - Stainless Steel









Par	t No.	M.	M.	
Brass	Steel *	Acme	Acme	
ME270	_	1-1/4"	1-1/4"	
ME273	ME273S	1-3/4"	1-3/4"	
ME275	ME275S	2-1/4"	2-1/4"	
ME277	ME277S	3-1/4"	3-1/4"	

^{*} Rated for LP-Gas & NH₃


ACME REDUCER COUPLINGS



Part	t No.	F. Acme	M. Acme	
Brass	Steel *	1. Acme	IVI. ACITIC	
ME611	ME611S	2-1/4"	1-3/4"	
ME612	ME612S	3-1/4"	1-3/4"	
ME614	ME614S	3-1/4"	2-1/4"	
ME442	ME442S	3-1/4"	1-1/4" FNPT	
ME613**	ME623**	4-1/4"	3-1/4"	

^{*} Rated for LP-Gas & NH₃
** Not a UL Listed Configuration

NOTE: Pressure rated for 400 WOG



	Part	No.					
	Brass	St	eel *	F. Style Cable Onl		Cable Only	
Cap Only	Cap with Cable	Cap Only	Cap with Cable	Acme			
ME229	_	ME229S	_	1-3/4"	Pin Hole	_	
ME229F	ME229F-1C	ME229FS	ME229FS-1C	1-3/4"	Knob	MEP168	
ME431F	ME431F-1C	ME431FS	ME431FS-1C	2-1/4"	Knob	MEP168	
ME431R	_	_	_	2-1/4"	Tapped Hole	_	
ME441F	ME441F-1C	ME441FS	ME441FS-1C	3-1/4"	Knob	MEP168	
ME441R	_	ME441RS	_	3-1/4"	Tapped Hole	_	
_	ME605-34***	_	ME625-34***	4-1/4"	Knob	MEP168	
NOTE: Re	d and Yellow vers	ions available	upon request				

^{*} Rated for LP-Gas & NH₃

Pressure rated for 400 WOG



ME106

Pa	rt No.			Accessory	
Plastic		F. Acme	Style	Chain	
Cap Only	Cap with Chain			Only**	
ME108	ME108-1	1-1/4"	Pin Hole	MEP147	
ME109 ME109-NH3*	ME109-1 ME109-NH3-1*	1-3/4"	Pin Hole	MEP148	
ME106	ME106-1	3-1/4"	Pin Hole	_	

^{*} Rated for NH₃

^{**} MEP147 ring fits over 3/4" MNPT—MEP148 ring fits over 1-1/4" MNPT
NOTE: Plastic caps are not for pressure - containing applications



ME109-NH3



^{**} MEP147 ring fits over 3/4" MNPT—MEP148 ring fits over 1-1/4"

^{***} Not a UL Listed Configuration

ACME CAPS WITH FLANGE

The flange allows for easy operation of pneumatic or proximity interlock switches which control the safety systems of transport vehicles. The stainless steel flange is flush mounted to the Acme cap.





	P	art No.					
E	Brass		Steel *		State Flange		
Cap with Flange	Cap with Flange & Cable	Cap with Flange	Cap with Flange & Cable	F. Acme	Style	Diameter	Cable Only
ME229F5	ME229F5-1C	ME229FS5	ME229FS5-1C	1-3/4"	Knob	5"	MEP168
ME441F8	ME441F8-1C	ME441FS8	ME441FS8-1C	3-1/4"	Knob	8"	MEP168


^{*} Rated for LP-Gas & NH₃

NOTE: Pressure rated for 400 WOG

HEAVY DUTY ACME SPANNER WRENCHES

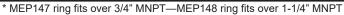


Aluminum Acme spanner wrench for 1-3/4", 2-1/4", 3-1/4" and 4-1/4" female Acme caps.



ACME DUST PLUGS


Part No.									
	Aluminun				М.				
Plug Only	Chain Only*	Plug with Chain	Plug Only	Chain Only*	Plug with Chain	Plug Only	Chain Only*	Plug with Chain	Acme
_	_	_	ME178B	MEP148	ME178B-1	ME178	MEP147	ME178-1	1-1/4"
ME239	MEP148	ME239-1	ME179B	MEP148	ME179B-1	ME179	MEP148	ME179-1	1-3/4"
_	_	_	ME180B	MEP167	ME180B-1	ME180	MEP148	ME180-1	2-1/4"
_	_	_	ME181B	MEP167	ME181B-1	ME181	MEP183	ME181-1	3-1/4"



^{**} Brass plugs pressure rated for 400 WOG

^{***} Plastic plugs are not for pressure rated applications





WHEEL CHOCK

Designed with a "Double Grip" handle for easy carrying and dual traction grips for the road and tire. The cast aluminum construction makes the wheel chock lightweight while still able to withstand the toughest environments. Turn the wheel chock upside down and the points on top of the wheel chock will dig into the snow, ice and mud to prevent sliding. Durable safety yellow powder coat finish.

Part No.	Height	Length	Width
ME200	7"	10"	7"



WHEEL CHOCK BRACKET

Designed to provide a durable and convenient receptacle to store wheel chocks during over-the-road transit. Durable aluminum construction and molded inserts prevent damage to wheel chocks. For installations that require additional mounting clearance a standoff extension kit is available.



				Wheel Chocks	Accessory
Part No.	Height	Length	Depth	Included	Standoff Extension Kit
ME200B	7-3/4"	20"	7"	No	ME200EXT
ME200BK	9-3/4"	20"	8"	Yes	IVIEZUUEX I

UNIVERSAL UTILITY BRACKET

Provides a safe and secure method to mount and retain hand tools such as shovels, picks, brooms or other equipment for bobtail or utility vehicles during over the road transit.

- Cast aluminum body for maximum durability
- Vinyl coated for maximum security
- All stainless steel spring and mounting hardware

Part No.	Description
MEP082	Universal Spring Loaded Utility Bracket





CONTAINER THERMOMETERS

Designed for use in LP-Gas or NH_3 storage tanks, nurse tanks, bobtails and transports. These stainless steel, dust and water proof thermometers feature a 1/2" MNPT connection with a temperature range from -40° to $+120^\circ$

Fahrenheit. Accuracy +/- 1 percent full range.



Part No.	Dial Diameter	Probe Length
MEJ700	2"	4"
MEJ701	2"	6"
MEJ702	3"	4"
MEJ703	3"	6"

PRESSURE GAUGES

Designed to measure the pressure of gas or liquid. Marshall Excelsior offers two types of gauges, dry and glycerin filled. The dry gauge is the most commonly used and least expensive gauge. With a glycerin filled gauge, the life of the gauge is extended, vibration of the pointer is minimized and condensation, caused by humid air inside the gauge, is eliminated.

To determine the correct gauge, environment along with normal operating system pressure must be considered. The pressure range of the gauge should be twice the normal system pressure to maximize gauge life and accuracy.



Part N	lo.		Dial		
1/4" MNPT Bot- tom Mount	1/4" MNPT Back Mount	PSIG	Size	Fill Type	
MEJ520	-	0-5	2-1/2"	Dry	
MEJ500	MEJ510	0-15	2"	Dry	
MEJ603LP-01*	_	0-15	2-1/2"	Glycerin	
MEJ501	MEJ511	0-30	2"	Dry	
ME10BTK-04	_	0-30	2-1/2"	Glycerin	
ME50ECO-2	-	0-35" WC	2-1/2"	Dry	
MEJ502	MEJ512	0-60	2"	Dry	
MEJ503	MEJ513	0-100	2"	Dry	
MEJ504	_	0-160	2"	Dry	
MEJ505	-	0-200	2"	Dry	
MEJ600-02	MEJ516	0-300	2"	Dry	
MEJ603HP-01*	_	0-300	2-1/2"	Glycerin	
MEJ580***	_	0-300	4"	Dry	
MEJ542**	_	0-400	2-1/2"	Glycerin	
_	MEJ524*	0-400	2-1/2"	Glycerin	
MEJ552*	MEJ526**	0-400	2-1/2"	Glycerin	

- * Brass Pipe Thread; Stainless Steel Bezel
- * Stainless Steel Gauge *** Plated Steel Gauge

PRESSURE GAUGE PROTECTIVE BOOT



Designed to fit over the pressure gauge dial to extend the life and accuracy of dry and liquid pressure gauges. This boot helps protect the dry pressure gauge's fragile internal components and helps prevent dents on liquid pressure gauges which cause the gauge to leak.

Part No.	Fits
MEJ2.5GB	2-1/2" Dial, Bottom Mount Pressure Gauge

PRESSURE GAUGE SNUBBERS

Designed for a pressure gauge to be threaded into the outlet of the snubber. The snubber will reduce pressure fluctuations that can over pressurize or damage the gauge while maintaining a quick response time and a steady reading.

Part No.	Material	Style	Inlet (MNPT)	Outlet (FNPT)
ME202	Brass	#54 Orifice	1/4"	1/4"
ME202SS	Stainless Steel	#54 Orifice	1/4"	1/4"
ME204	Brass	Sintered Metal Filter Disc	1/4"	1/4"





ME202SS

ME204

THERMAL FUSE PLUGS

MEC fuse plugs are designed to release when exposed to fire ranging from 212-250° F. Ideal for air controlled remote release air operated actuator systems.

Part No.	NTP	Material	Hex	OAL	
ME205-013	1/8" MPT	Brass	7/16"	.5906"	
ME206-09	3/8" MPT	Brass	3/4"	.75"	



SERVICEMAN'S REPLACEMENT SEAL KIT

Designed to provide a convenient storage system for all common LP-Gas and NH₃ gaskets and O-rings. Perfect for dispenser cabinets or bobtail and transport drivers.

- Durable ABS plastic container with storage latch
- Preformed insert with individual spaces for each gasket/O-ring size
- Labeled with each gasket/O-ring size and part number for easy identification and reorder purposes
- All gaskets/O-rings manufactured from UL approved compounds for LP-Gas and NH₃ services



MEW1

—Serviceman's Replacement Seal Kit Includes:	Qty	Replacement Part No.
1-1/4" Acme Motor Fuel Flat Gasket	9	MEW4
1-1/4" Acme Flat Gasket	10	MEW3
1-3/4" Acme Flat Gasket	10	MEW2
2-1/4" Acme Flat Gasket	10	MEW5
3-1/4" Acme Flat Gasket	10	MEW6
Male Motor Fuel Connector O-ring	12	ME220M-02
POL 0-ring	12	568-110-01





HOSE REEL CONTROL SWITCH COVERS

These covers are intended to protect Hannay® Hose Reel Control Switches from moisture and/or other contaminants during over-the-road transit. The MEP-GMC1 is specifically designed to fit Hannay® Guidemaster® control switches while the MEP-RDC1 is specifically designed to fit Hannay® red DOT EPS style control switches. Both of these covers fit snuggly over the control to help prevent damage due to moisture or other contaminants thereby increasing the longevity of the control switch.

FEATURES .

- Made with durable UV stable black low temperature EPDM material
- Includes security lanyard to help prevent loss of the cap
- Fits Hannay® Guidemaster® and red DOT EPS switches
- Control switch can be operated through cover without removing



Part No.	Description	Material
MEP-GMC1	Hose Reel Control Switch Cover for Guidemaster® Control Arm	Black EPDM
MEP-RDC1	Hose Reel Control Switch Cover for Red DOT EPS	Black EPDM

"Hannay®" and "Guidemaster®" are trademarks of Hannay Reels



1/4" NEEDLE VALVES

Intended for application where precise control of gas output is required. These precision machined valves offer a wide range of adjustment without stem galling. Perfect for isolating pressure gauges from bulk storage containers or upstream shutoff valves for torches and/ or outdoor burner applications.

- Available in brass & stainless steel construction
- Tapered valve body seat & stem for precision accuracy
- · Designed for bi-directional flow





Part No.	Description	Material
ME831	Needle Valve 1/4" MNPT x 1/4" FNPT	Brass
ME831SS	Needle Valve 1/4" MNPT x 1/4" FNPT	Stainless Steel





VENT VALVES

Marshall Excelsior is the only manufacturer in the industry that offers three types of vent valves—Low Emission, Self-Cleaning Low Emission, and Standard Vent Valves. All the vent valves below are designed to minimize loss of product while allowing the operator to effectively bleed down connections and detect liquid levels while filling containers. Vent valves provide an effective means to verify valves have closed in the transfer system when installed into the downstream auxiliary port on the Marshall Excelsior globe and angle valves. Opening the vent valve until liquid or vapor stops venting indicates it is safe to disconnect.

All brass versions have knurled stems that completely unscrew from the valve making the stems replaceable. The stainless steel version has a t-handle stem that is non-removable.

The Low Emission Vent Valve and the Self-Cleaning Low Emission Vent Valve reduce emissions by 70 Percent during normal container filling operations. The Self-Cleaning Low Emission Vent Valve cleans out the orifice hole each time it is operated. The hole is cleaned out with a #54 orifice drill that reams the valve's orifice hole each time the adjusting screw is loosened or tightened, eliminating nuisance orifice clogging. The reduced venting emissions is achieved by forcing product to pass between the #54 orifice hole and the flutes of the captured self-

	Part No.						
Туре	Brass	Brass Replacement Stems	Stainless Steel ⁽¹⁾				
Low Emis- sion #72 Orifice	MEJ400/72	MEJ401	-				
Self-Cleaning Low Emis- sion #54 Orifice	MEJ400SC	MEJ401SC	1				
Standard #54 Orifice	MEJ400	MEJ401 MEJ401SC	MEJ402S (2)				
Standard #54 Orifice	MEJ400C (2)	-	-				
90° Elbow w/ Hydrostatic Relief	MEJ602H ⁽³⁾	_	_				
90° Elbow 1/4" MPT x 1/4" M. Flare	MEJ606	MEJ400 MEJ401 MEJ401SC	-				
1/4" MNPT X 1/4" M. Flare	MES-PVE10ARF (2)	_	_				

- (1) Rated for LP-Gas & NH₃
- (2) Includes captured stem
- (3) Factory installed hydrostatic relief valve

cleaning apparatus. The self-cleaning replacement screw (MEJ401SC) is compatible with all existing standard vent valve bodies allowing a standard vent valve to be converted into a self-cleaning low emission vent valve without reinstalling the valve body. The Standard Vent Valve has a #54 orifice with no self-cleaning apparatus.

Self-Cleaning

FEATURES

- 70% emission reduction with our Self-Cleaning and Low Emission vent valves
- 1/4" MNPT Connection
- · Available with dip tubes. See fixed maximum liquid level gauges



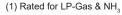




FIXED MAXIMUM LIQUID LEVEL GAUGES

Designed to provide a way to visually determine that a tank has reached maximum allowable fill capacity. The dip tube end of a fixed liquid level gauge should be set equal to 80% of the liquid level tank capacity and installed in the vapor space of the tank. The vent valve should be opened before filling begins during which time vapor will be discharged. Once the tank reaches maximum liquid fill capacity (80% of tank capacity), liquid will begin to discharge from the vent valve telling the operator the tank has reached maximum allowable fill capacity and the filling operation should cease immediately.

	Part No.								
Туре	5.4" Tube Length Brass	5.7" Tube Length Brass	6.6" Tube Length Brass	6.9" Tube Length Brass	12" Tube Length Brass	12" Tube Length Stainless Steel ⁽¹⁾			
Low Emission #72 Orifice	MEJ410/72-5.4	MEJ410/72-5.7	MEJ410/72-6.6	MEJ410/72-6.9	MEJ410/72-120	-			
Self-Cleaning Low Emission #54 Orifice	MEJ410SC-5.4	MEJ410SC-5.7	MEJ410SC-6.6	MEJ410SC-6.9	MEJ410SC-120	-			
#54 Orifice	MEJ410-5.4	MEJ410-5.7	MEJ410-6.6	MEJ410-6.9	MEJ410-120	MEJ402S-120 (2)			
Captured Stem #54 Orifice	MEJ410C-5.4 ⁽²⁾	MEJ410C-5.7	MEJ410C-6.6	MEJ410C-6.9	MEJ410C-120	-			



(2) Includes captured stem





LIQUID TRANSFER VALVES & ADAPTERS

Designed to provide a safe means to transfer liquid or vapor from a storage container. ME449 Series valves can be directly installed for full time use in the liquid or vapor port of the storage container when configured with an integral excess flow check (ME449EXS Series, ME449X/19.5), or when utilized in conjunction with a Liquid Withdrawal Tank Valve with integral excess flow protection (ME460 or ME462 Series) and the appropriate Liquid Withdrawal Adapter (ME458 Series).

These valves can also be used for temporary liquid withdrawal applications such as emergency evacuations or container relocation, when utilized in conjunction with a Liquid Withdrawal Tank Valve featuring integral excess flow protection (ME460 or ME462 Series) installed directly into a container liquid withdrawal port and the appropriate Liquid Withdrawal Adapter (ME458 Series) installed onto the ME449 Series Liquid Withdrawal Transfer Valve connected to the delivery truck or service truck transfer hose.

Additionally, these valves can be used for a wide variety of other applications, including in-line use, as they meet the requirements of UL 125 - Flow Control Valves.

LIOUID TRANSFER VALVE FEATURES

- Double O-ring stem seal design ensures leak free operation
- · Double lead stem thread ensures quick and efficient operation
- 3/4" MNPT inlet x 3/4" FNPT outlet
- Additional features for steel transfer valves
 - All stainless steel internal components
 - Durable ductile iron valve body with automotive grade powder coat finish
 - Equipped with convenient upstream and downstream 1/4" FNPT plugged ports for optional accessories





- Provides excess flow protection in the event of a downstream connection or line
- · Safety breakaway feature leaves valve seals intact in the event of truck roll-away
- 6-14 psig closing flow pressure differential for maximum product transfer
- · Fully interchangeable with all existing valve models and adapters
- Additional features for steel and stainless steel tank valves
 - Meets requirements for installation into DOT storage containers like bobtails and transports
 - Steel model features a rust inhibitor compound between the cap and body threads to prevent corrosion



ME449X/19.5



ME450

ME449X-110-KIT

								А	ccessories			
Part No. M		Excess Flow	Closing	Liqu Closing Withdr		Liquid Withdrawal Tank Valve 1-5/8" UNF Male						
	Material		xcess Flow/	Flow/ Adapte		Adapter 3/4" FNPT x 1-5/8" UNF		3/4" MNPT 1-1/4" MNPT		Hydrostatic Relief Valve	Vent Valve	Excess Flow Check Valve
				Brass	Steel (1)	Brass	Brass	Steel (1)	Stainless Steel (1)			
ME449	Brass	No	-	ME458	ME458S	ME460 ⁽³⁾	ME462 3)	-	_	MEH225 MEH25/450		ME449X-110-KIT
ME449H	Brass	No	_	ME458	ME458S	-	-	-	_	Factory Installed MEH225		
ME449S	Ductile Iron (1)	No	_	-	ME458S	_	_	ME462S (3)	ME462SS (3)		1	_
ME449SS	Stainless Steel (1)	No	_	-	ME458S	-	_	ME462S (3)	ME462SS (3)		MEJ400	_
ME449EXS/22	Ductile Iron (1)	Yes	22	-	_	_	-	_	_		MEJ400SC	_
ME449EXSS/22	Stainless Steel (1)	Yes	22								MEJ400/72 MEJ402S	-
ME449EXS/28	Ductile Iron (1)	Yes	28								1	_
ME449EXSS/28	Stainless Steel (1)	Yes	28									_
ME449X/19.5	Brass	Yes	19.5									ME449X-110-KIT
ME450 (2)	Brass	No	_	_	_	ME601-6	ME601-10	_	_			_

(1) Rated for LP-Gas & NH3

(2) MEJ400 Vent Valve Factory Installed

(3) Includes an excess flow feature (ME460 = 21 GPM / ME462 = 36 GPM)



LIQUID TRANSFER VALVES

Designed to provide a safe means to transfer liquid or vapor from a storage container. ME449 Series valves can be directly installed for full time use in the liquid or vapor port of the storage container when configured with an integral excess flow check (ME449EXS Series, ME449X/19.5), or when utilized in conjunction with a Liquid Withdrawal Tank Valve with integral excess flow protection (ME460 or ME462 Series) and the appropriate Liquid Withdrawal Adapter (ME458 Series).

These valves can also be used for temporary liquid withdrawal applications such as emergency evacuations or container relocation, when utilized in conjunction with a Liquid Withdrawal Tank Valve featuring integral excess flow protection (ME460 or ME462 Series) installed directly into a container liquid withdrawal port and the appropriate Liquid Withdrawal Adapter (ME458 Series) installed onto the ME449 Series Liquid Withdrawal Transfer Valve connected to the delivery truck or service truck transfer hose.

Additionally, these valves can be used for a wide variety of other applications, including in-line use, as they meet the requirements of UL 125 - Flow Control Valves.

Opening Liquid Withdrawal Tank Valve

- 1. Slowly loosen cap to release any trapped LP-Gas thru relief hole. Remove the cap when venting stops. In case of a leak and venting does not stop, retighten the cap and use another approved method to withdraw the liquid. When loosening the cap make sure the valve is not unthreading from the tank. Use two wrenches, if necessary, to secure the valve to the tank.
- 2. The Liquid Transfer Shutoff Valve must be in the open position and securely attached to the Liquid Withdrawal Adapter before connecting to the Liquid Withdrawal Tank Valve.
- 3. Once the Shutoff Valve Assembly is tightly attached to the Tank Valve, close the Shutoff Valve Assembly. A popping sound actuating the Tank Valve will occur while closing the Shutoff Valve Assembly allowing the flow to be controlled by the Shutoff Assembly. If the Tank Valve does not open after following steps 1-3, increase pressure downstream (Shutoff Valve side) to equalize pressure in the Tank Valve.
- 4. Use Marshall Excelsior Leak Detector to check for leaks between each connection.

Closing Liquid Withdrawal Tank Valve

- 1. To shut the Tank Valve pressure in the tank must exceed 35 psig. Close the Shutoff Valve Assembly and disconnect the hose or piping.
- 2. Slowly open the Shutoff Valve Assembly to release any LP-Gas in the valve. If the tank pressure exceeds 35 psig the LP-Gas released to the air will cause the excess flow feature to close on the Tank Valve. If the Tank Valve does not Liquid Withdrawal completely shut, close the Shutoff Valve Assembly immediately. The Shutoff Valve Assembly must remain connected until all the LP-Gas can be removed and the container repaired.
- 3. After the Tank Valve excess flow feature has closed remove the Shutoff Valve Assembly. When disconnecting the assembly make sure the Tank Valve is not unthreading from the tank. Use two wrenches, if necessary, to secure the valve to the tank. Note: A small amount of bypass may occur through the excess flow check. Use caution when removing the Shutoff Valve Assembly.
- 4. Clean the top surface of the Tank Valve and place Tank Valve Cap back onto Tank Valve ensuring cap gasket is in place. Make sure the Tank Cap is placed tightly onto the Tank Valve.

NOTE: Always use an adapter between the liquid transfer valve (ME449 Series) and the liquid withdrawal valve. Extreme care must be used whenever liquid transfer of LP-Gas is in progress. Only persons trained in the proper method of transfer should attempt this type of operation. Reference NFPA #58 Liquefied Petroleum Gas Code Chapter 7, LP-Gas Liquid Transfer for additional information.



Liquid Withdrawal Adapter **ME458 ME458S**

Tank Valve **ME462 ME462S ME462SS** ME461 Series Cap included

Liquid Withdrawal Tank Valve Cap **ME461**





LIQUID TRANSFER ADAPTERS

Designed for use between the liquid transfer shutoff valve and the liquid withdrawal tank valve. These adapters enable the tank valve to open properly and allows a tight seal when transferring liquid. Special threads on the tank valve and the adapter help eliminate tampering.

The ME458 Series fits all new underwriters laboratories listed valves. The ME453 and ME455 fit older style liquid withdrawal tank valves that are still in service and have not been replaced. They will not provide a positive seal during actuation of liquid withdrawal tank valve until fully seated.

Part No.	Material	Inlet Connection	Outlet Connection
ME458	Brass	1-5/8" UNF	3/4" FNPT
ME458S*	Steel	1-5/8" UNF	3/4" FNPT
ME453	Brass	3/4" NGT	3/4" FNPT
ME455	Brass	3/4" NGT	3/4" MNPT

^{*} Rated for LP-Gas & NH,







ME453

ME458

COMBINATION VALVES

Developed to mount a pressure gauge and fixed tube liquid level gauge all in one valve. The shutoff portion of the valve increases the pressure gauge's life and accuracy by eliminating constant gauge pressure and allows for easy gauge replacement. To replace a gauge simply close the valve and open the vent valve to relieve pressure before disassembling pressure gauge.

The valve can be installed at the maximum fill level or an 1/8" MNPT dip tube can be installed on the container connection side to set any liquid level desired. For use in ASME bulk storage containers and DOT transport tank installations.

Additionally, these valves can be used for a wide variety of other applications, including in-line use, as they meet the requirements of UL 125 – Flow Control Valves.

FEATURES

- All steel and stainless steel component construction
- Integral #54 orifice provides gauge dampening protection
- Durable ductile iron body with automotive grade powder coat finish or plated steel body





MEP449S-101 Replacement Protective Weather Boot



ME830SS







	Container Service Dip Tube			Accessories			
Part No.	Material	Connection MNPT	Connections FNPT	Connection FNPT	Orifice	Stainless Steel Vent Valve	Stainless Steel 0-400 PSIG Pressure Gauge
ME830	Ductile Iron	3/4" MNPT	1/4" FNPT (1)	1/8"	.062"	Included	MEJ526 MEJ542
ME830SS	Stainless Steel	3/4" MNPT	1/4" FNPT (1)	1/8"	.062"	Included	MEJ526 MEJ542
MEJ415	Steel	3/4" MNPT	1/4" FNPT (2)	1/4"	#55 (0.025")	MEJ402S	MEJ542
MEJ415G	Steel	3/4" MNPT	1/4" FNPT (2)	1/4"	#55 (0.025")	Included	Included



LIFT TRUCK FLOAT GAUGE

for DOT HORIZONTAL or VERTICAL TANK ORIENTATION

FEATURES

- 1-1/4" NPT or junior head mounting
- · Refer to ordering information for correct gauge
- · Junior mounting head includes gasket
- Solid brass mounting head LPG SERVICE ONLY
- Ultra low friction, smooth acting, non-jamming gear design
- · Hermetically sealed, easy to read dial
- · PTFE coated, free-floating shaft
- · Solid float; no metal shell to corrode or leak
- · Pre-applied thread sealant on NPT versions







(1-1/4 NPT Mounting)

Part No.	Propane Capacity and Mounting Style	Nominal Cylinder Diameter	Gauge Head Style	Replacement Dial w/ 2 Mounting Screws
MES-FG1284-001U	33-1/2 lb. universal	12"	Junior Brass Head	MES-1284-20-001-KIT
MES-FG2184-001U	33-1/2 lb. universal	12"	Threaded 3/4" NPT Brass Head	MES-2184-20-001-KIT
MES-FG2284-001U	33-1/2 lb. universal	12"	Threaded 1-1/4" NPT Brass Head	MES-1284-20-001-KIT

1" NPT ABOVE GROUND FLOAT GAUGES

for ASME ABOVE GROUND HORIZONTAL DOMESTIC TANKS & DOT CYLINDERS

- REMOTE READY
- 1" NPT mounting
- · Refer to ordering information for correct size gauge
- · For various size tanks
- Solid brass mounting head LPG SERVICE ONLY
- Ultra low friction, smooth acting, non-jamming gear design
- · Hermetically sealed, easy to read dial
- · PTFE coated, free-floating shaft
- · Solid float; no metal shell to corrode or leak



Part No.	Container Capacity (Gallons of Water)	Nominal Cylinder Diameter	Gauge Head Style	Remote Ready Replacement Dial w/ 2 Mounting Screws	Standard Replacement Dial w/ 2 Mounting Screws
MES-FG3981-002R	120, 150	24"		MES-1284-20-002R-KIT	MES-1284-20-002-KIT
MES-FG3981-003R	200, 250, 325	30"		MES-1284-20-002R-KIT	MES-1284-20-002-KIT
MES-FG3981-004R	500	37"	Threaded 1" NPT	MES-1284-20-002R-KIT	MES-1284-20-002-KIT
MES-FG3981-005R	1000	41"	Brass Head	MES-1284-20-002R-KIT	MES-1284-20-002-KIT
MES-FG3981-001R	420# vertical	30"		MES-1284-20-003R-KIT (% of total volume)	-



1-1/4" ABOVE GROUND FLOAT GAUGES

for ABOVE GROUND HORIZONTAL DOMESTIC TANKS

FEATURES

- REMOTE READY
- 1-1/4" NPT mounting
- · Refer to ordering information for correct size gauge
- · For various size tanks
- Solid brass mounting head LPG SERVICE ONLY
- Ultra low friction, smooth acting, non-jamming gear design
- Hermetically sealed, easy to read dial
- · PTFE coated, free-floating shaft
- Solid float; no metal shell to corrode or leak



Part No.	Container Capacity (Gallons of Water)	Nominal Cylinder Diameter	Gauge Head Style	Remote Ready Replacement Dial w/ 2 Mounting Screws	Standard Replacement Dial w/ 2 Mounting Screws
MES-FG2281-001R	120, 150	24"	Threaded 1-1/4" NPT Brass Head	MES-1284-20-002R-KIT	MES-1284-20-002-KIT
MES-FG2281-002R	200, 250, 325	30"	Threaded 1-1/4" NPT Brass Head	MES-1284-20-002R-KIT	MES-1284-20-002-KIT
MES-FG2281-003R	500	37"	Threaded 1-1/4" NPT Brass Head	MES-1284-20-002R-KIT	MES-1284-20-002-KIT
MES-FG2281-004R	1000	41"	Threaded 1-1/4" NPT Brass Head	MES-1284-20-002R-KIT	MES-1284-20-002-KIT

JUNIOR ABOVE GROUND FLOAT GAUGES

for ASME ABOVE GROUND HORIZONTAL DOMESTIC TANKS

- REMOTE READY
- · Brass junior head mounting
- Refer to ordering information for correct size gauge
- Gasket included
- Solid brass mounting head LPG SERVICE ONLY
- Ultra low friction, smooth acting, non-jamming gear design
- Hermetically sealed, easy to read dial
- PTFE coated, free-floating shaft
- Solid float; no metal shell to corrode or leak
- · Standard with remote ready dial



Part No.	Container Capacity (Gallons of Water)	Cylinder Diameter	Replacement Dial w/ 2 Mounting Screws	Replacement Dial w/ 2 Mounting Screws
MES-FG1280-001R	120, 150	24"	MES-1284-20-002R-KIT	MES-1284-20-002-KIT
MES-FG1280-002R	200, 250, 325	30"	MES-1284-20-002R-KIT	MES-1284-20-002-KIT
MES-FG1280-003R	500	37"	MES-1284-20-002R-KIT	MES-1284-20-002-KIT
MES-FG1280-004R	1000	41"	MES-1284-20-002R-KIT	MES-1284-20-002-KIT
MES-FG1280-005R	1999	47"	MES-1284-20-002R-KIT	MES-1284-20-002-KIT
MES-FG1280-006R	2000	52"	MES-1284-20-002R-KIT	MES-1284-20-002-KIT



JUNIOR UNDERGROUND FLOAT GAUGES

for UNDERGROUND HORIZONTAL DOMESTIC TANKS







MES-FG1281 SERIES Junior UG Float Gauges

- Solid brass junior mounting head LPG SERVICE ONLY
- Ultra low friction, smooth acting, non-jamming gear design
- Hermetically sealed, easy to read dial
- PTFE coated, free-floating shaft
- Solid float; no metal shell to corrode or leak
- REMOTE READY
- Refer to ordering information for correct size gauge
- Gasket included

Part No.	Container Capacity (Gallons of Water)	Nominal Cylinder Diameter	Gauge Head Style	Gauge Riser Lengths	Remote Ready Replacement Dial w/ 2 Mounting Screws	Standard Replacement Dial w/ 2 Mounting Screws
MES-FG1281-001R	120 150	24"		8-1/2"	MES-1284-20-002R-KIT	MES-1284-20-002-KIT
MES-FG1281-002R	200 250 325	30"		8-1/2"	MES-1284-20-002R-KIT	MES-1284-20-002-KIT
MES-FG1281-003R	500	37" Junior	8-1/2"	MES-1284-20-002R-KIT	MES-1284-20-002-KIT	
MES-FG1281-004R	1000	41" brass head	8-1/2"	MES-1284-20-002R-KIT	MES-1284-20-002-KIT	
MES-FG1281-005R	120 150		15-1/2"	MES-1284-20-002R-KIT	MES-1284-20-002-KIT	
MES-FG1281-006R	200 250 325	30"		15-1/2"	MES-1284-20-002R-KIT	MES-1284-20-002-KIT
MES-FG1281-007R	500	37"		15-1/2"	MES-1284-20-002R-KIT	MES-1284-20-002-KIT



ACCU-MAX+ FLOAT GAUGES

DIGITAL DIAL SERIES

Measure liquid levels within horizontal DOT and Stationary ASME Tanks with fluid capacities above 2,300 gallons. Suitable for use in bobtail, transport and bulk storage applications. Compatible with the BASE Engineering ProControl3 Universal Remote.

FEATURES:

- · Tilt compensation for maximum accuracy on all grades
- Estimated gallon (liter) display
- Bright, easy to read positive LCD display
- 10 selectable LCD backlight color options
- Sealed easy access connection
- Fully programmable with Accu-Max+™ configuration kit
- Reverse compatability to all MEC Accu-Max[™] Series DOT float gauges
- · Ability to push display information to PC3 handheld remote
- Full submersion rating/Dust ingress protection



US PATENT # D951,973

Backlight Color Options



ACCU-MAX+ CONFIGURATION KIT


The Accu-Max+ configuration kit is used to program the digital dial with tank parameters and settings for each tank. The included configuration program steps the user through the parameters and options available for the Accu-Max+ Digital Dial.



ACCU-MAX+ CONFIGURATION KIT				
Part No. Description				
ME930DD-CK	PC executable file, programming cables, rechargeable lithium ion battery pack			

^{*} Kit includes all items shown





1		DIG	ITAL DIAL OPTIONS		
	Part No.	Туре	Style	Dial Size	Tank Diameter
	ME930DD-905	DOT	Accu-Max+ Digital Dial Only	4"	N/A
	ME930DD-72	DOT	Float Gauge w/	4"	72"
	ME930DD-79	DOT	Accu-Max+ Digital	4"	79"
	ME930DD-84	DOT	Dial	4"	84"

	DIAL HARNESS					
,	Part No.	Description	Harness Length			
	ME930DD-DH20		20'			
	ME930DD-DH30	Dial harness w/ 15 ft.	30'			
	ME930DD-DH40	air pressure switch cable	40'			
	ME930DD-DH50		50'			

2	Р	POWER CONDITIONING MODULE					
	Part No.	Туре	Mounting Location				
	ME930DD-PCM	Potted	Universal - Interior/Exterior				

	POWER HARNESS				
Part No. Description					
	ME930DD-PH15	15 ft. vehicle power harness w/ 3 ft. data connector cable			

5		PRESSURE SWITCH
	Part No.	Description
	ME930DD-PSA1004	Air pressure switch assembly w/ 3/8" inline connector tee



ACCU-MAX™ FLOAT GAUGES

HORIZONTAL MOUNT SERIES



Designed to measure liquid levels within horizontal DOT and Stationary ASME Tanks with fluid capacities above 2,300 gallons. For maximum gauge life, the float arm features an integral spring loaded shock absorber for harsh over-the-road applications. The standard dial face features a black background for reduced glare with glow technology providing an easy to read "glow in the dark" dial face, perfect for low light situations. An optional classical style dial face is available. These gauges are suitable for use in bobtail, transport, railcar and bulk storage applications.

NOTE: These gauges must be installed on the centerline of the tank's side or end for accurate readings.

Part No.	Туре	Style	Dial Face	Dial Size	Tank Diameter
ME930-72	DOT	Standard	Glow/Black	4"	72"
ME930-79	DOT	Standard	Glow/Black	4"	79"
ME930-84	DOT	Standard	Glow/Black	4"	84"
ME930C-72	1E930C-72 DOT		Silver/Black	4"	72"
ME930C-79	ME930C-79 DOT		Silver/Black 4"		79"
ME930C-84	DOT	Classic	Silver/Black	4"	84"
ME940-108	ASME	Standard	Glow/Black	8"	108"
ME940-130	ASME	Standard	Glow/Black	8"	130"
ME940C-108	ME940C-108 ASME Classic		Silver/Black	8"	108"
ME940C-130	ME940C-130 ASME CI		Silver/Black	8"	130"

Accu-Max TM Limited Warranty: Marshall Excelsior warrants Accu-Max TM float gauges and repair kits to the original buyer to be free of defects in material and workmanship under normal service and use for two years from manufactured date.

FEATURES

- · All stainless steel construction
- Welded tube to coupling design for maximum strength and durability
- Dial face 100% sealed and argon filled to prevent moisture build-up & fogging
- Factory set and precision tuned for superb accuracy
- Dial face and mounting hardware universal with other industry standard gauges
- Mounts to all standard 8 bolt tank flange adapters
- Custom length tank configurations available upon request for 30" to 300" I.D. tank

PATENT #D671,022 #D666,933





"Glow" Technology Standard Dial



ME940 ASME Series / 8" Dial Shown as Standard "Glow" Dial



ME930C DOT Series / 4" Dial Shown as Classic Dial

ACCESSORIES

Designed for mounting float gauges in DOT or ASME tanks. These zinc plated steel 8 bolt mounting flanges feature 1/2"-13 threads for easy installation.

Part No.	Connection	Connection	Installation Tool
ME931	2-1/2" MNPT	1/2"-13 Female	MEP930WG
ME932*	Weld	1/2"-13 Female	-

^{*}Weld flanges supplied with material certification





ME931



TOP MOUNT SERIES

Measure liquid levels within horizontal Stationary ASME Tanks with fluid capacities above 2,300 gallons. Suitable for use in bulk storage vessels equipped with either 2-1/2" NPT 6000 lb. or 8 bolt 3-1/2" on center tank openings located on the top of the vessel such as underground or buried applications.





ME940TM ASME Series 8" Dial

FEATURES: _

- All stainless steel construction for use with LPG & NH3 applications
- Welded tube to coupling design for maximum strength and durability
- Integral spring loaded shock absorber
- Exclusive easy to read "glow in the dark" dial face perfect for low light situations
- Dial face 100% sealed and argon filled to prevent moisture build-up & fogging factory set and precision tuned for superb accuracy
- Dial face and mounting hardware universal with other industry standard gauges
- Mounts to all standard 8 bolt tank flange adapters
- Custom configurations available upon request
- Available with classic style dial face



Part No.	Description	Dial Face	Dial Size	Riser	Tank Diameter	Accessories
ME930TM4-108-5946			4"	4"	108"	
ME930TM8-108-6346			4"	8"	108"	ME931
ME930TM4-130-7056			4"	4"	130"	2-1/2" MNPT Flange
ME930TM8-130-7456	Accu-Max	Glow/	4"	8"	130"	Adapter
ME940TM4-108-5948	Stationary ASME Top Mount Gauge	Black *	ck * 8" 4" 108"	108"	ME932	
ME940TM8-108-6348			8"	8"	108"	Weld Type Flange
ME940TM4-130-7060			8"	4"	130"	Adapter
ME940TM8-130-7460			8"	8"	130"	

^{*}To order with classic (silver/black) dial face add "C" for Classic after the prefix part number, i.e. ME930TMC-108-6346 NOTE: Custom configurations available upon request



ACCU-MAX™ FLOAT GAUGES

30 DEGREE ANGLE MOUNT SERIES

Designed to measure liquid levels within horizontal DOT and Stationary ASME tanks with fluid capacities above 2,300 gallons. For maximum gauge life, the float arm features an integral spring loaded shock absorber for harsh over-the-road applications. The standard dial face features a black background for reduced glare with glow technology providing an easy to read "glow in the dark" dial face, perfect for low light situations. An optional classical style dial face is available. These gauges are suitable for use in bobtail, transport and bulk storage applications.

NOTE: These gauges are for 30 degree installation in regard to the centerline of the tank's side or end for accurate readings

Part No.	Туре	Style	Dial Face	Dial Size	Tank Diameter
ME930AM-72	DOT	Standard	Glow/Black	4"	72"
ME930AM-79	DOT	Standard	Glow/Black	4"	79"
ME930AM-84 DOT		Standard	Glow/Black	4"	84"
ME930AMC-72	DOT	Classic	Silver/Black	4"	72"
ME930AMC-79	DOT	Classic	Silver/Black	4"	79"
ME930AMC-84	DOT	Classic	Silver/Black	4"	84"
ME940AM-108	ASME	Standard	Glow/Black	8"	108"
ME940AM-130	ASME	Standard	Glow/Black	8"	130"
ME940AMC-108	ASME	Classic	Silver/Black	8"	108"
ME940AMC-130	ASME	Classic	Silver/Black	8"	130"

Accu-Max™ Limited Warranty: Marshall Excelsior warrants Accu-Max™ float gauges and repair kits to the original buyer to be free of defects in material and workmanship under normal service and use for two years from manufactured date.

- · All stainless steel construction
- Welded tube to coupling design for maximum strength and durability
- Dial face 100% sealed and argon filled to prevent moisture build-up & fogging
- Factory set and precision tuned for superb accuracy
- Dial face and mounting hardware universal with other industry standard gauges
- Mounts to all standard 8 bolt tank flange adapters
- Custom length tank configurations available upon request for 30" to 300" I.D. tank



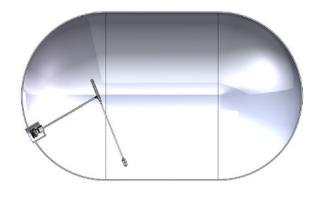





ME940 ASME Series / 8" Dial Shown as Standard "Glow" Dial



ME930C DOT Series / 4" Dial Shown as Classic Dial







TRANS-MAX SERIES

Measure liquid levels within horizontal DOT and Stationary ASME Tanks with 1" FNPT tank gauge port openings. Designed to replace rotary style gauges in tanks with fluid capacities greater than 2,300 gallons. Suitable for use in bobtail, transport, and bulk storage applications. MEC exclusive "wedge" design allows for easy installation while greatly reducing time spent inside the vessel.

NOTE: The heavy duty design of this gauge requires entering vessel through man-way during installation.



ME940WG ASME Series



FEATURES

- All stainless steel construction for use with LPG & NH, applications
- Welded tube to coupling design for maximum strength and durability
- Installation requires man-way
- Converts rotary style gauge to heavy duty Accu-Max style for both mobile & stationary applications
- Integral spring loaded shock absorber for arduous over-the-road application
- Easy to assemble
- Exclusive easy to read "glow in the dark" dial face perfect for low light situations
- Dial face 100% sealed and argon filled to prevent moisture build-up & fogging
- Factory set and precision tuned for superb accuracy
- Dial face and mounting hardware universal with other industry standard gauges
- Mounts to all standard 1" NPT tank coupling adapters
- · Custom lengths available upon request
- Available with classic style dial face



MEP930WG

*Sold seperately but highly recommended

Trans-Max Accu-Max DOT Float Gauges							
Part No.	Description	Dial Face	Dial Size	Tank Diameter	Accessories		
ME930WG-72	Trans-Max Accu-Max DOT Float Gauge Assembly		4"	72"			
ME930WG-79	Trans-Max Accu-Max DOT Float Gauge Assembly	Glow/Black	4"	79"	MEP930WG		
ME930WG-84	Trans-Max Accu-Max DOT Float Gauge Assembly		4"	84"	Zinc Plated		
ME930CWG-72	Trans-Max Accu-Max DOT Float Gauge Assembly (Classic)		4"	72"	Installation		
ME930CWG-79	Trans-Max Accu-Max DOT Float Gauge Assembly (Classic)	Silver/Black	4"	79"	Tool		
ME930CWG-84	Trans-Max Accu-Max DOT Float Gauge Assembly (Classic)		4"	84"			

	Trans-Max Accu-Max ASME Stationary Float Gauges								
Part No.	Description	Dial Face	Dial Size	Tank Diameter	Accessories				
ME940WG-108	Trans-Max Accu-Max Stationary Float Gauge Assembly	Glow/Black	8"	108"	MEP930WG				
ME940WG-130	Trans-Max Accu-Max Stationary Float Gauge Assembly	GIOW/Black	8"	130"	Zinc Plated				
ME940CWG-108	940CWG-108 Trans-Max Accu-Max Stationary Float Gauge Assembly (Classic)			108"	Installation				
ME940CWG-130	E940CWG-130 Trans-Max Accu-Max Stationary Float Gauge Assembly (Classic)			130"	Tool				



PRESSURE RELIEF VALVE WARNING

INSPECTION

A pressure relief valve discharges when some extraordinary circumstance causes an over pressure condition in the container. If a pressure relief valve is known to have discharged, the relief valve, as well as the entire system, should be immediately and thoroughly inspected to determine the reason for the discharge. In the case of discharge due to fire, the valve should be removed from service and replaced.

Relief valves should be inspected each time the container is filled but no less than once a year. If there is any doubt about the condition of the valve, it must be replaced.

WARNING: Eye protection must be worn when performing inspection on relief valves under pressure. Never look directly into a relief valve under pressure or place any part of your body where the relief valve discharge could impact it. In some cases a flashlight and small mirror are suggested to assist when making visual inspections.

In the case of a pressure relief valve that has opened due to a pressure beyond its start-to-discharge setting, the chances of foreign material lodging between the seat and the disc is low, however the possibility is always present. If the relief valve continues to leak at pressure below its start-to-discharge setting it must be replaced.

If there is any doubt about the condition of the relief valve, or if the relief valve has not been protected by a cap for some time, it should be replaced before refilling the container.

Inspection Checklist:

- 1. Cap: Check that the protective cap is in place over the valve or pipeaway stack outlet and has a snug fit. The protective cap helps protect the relief valve against possible malfunction caused by rain, sleet, snow, ice, sand, dirt, pebbles, insects, other debris and contamination. Replace damaged or missing caps at once and keep a cap in place at all times.
- Weep Holes: Inspect and clear debris from the relief valve weep holes. Dirt, ice, paint, and other foreign particles can prevent proper drainage from the valve body. If the weep holes cannot be cleared, replace the valve.
- Relief Valve Spring: Exposure to high concentrations of water, salt, industrial pollutants, chemicals and contaminants could cause metal parts to fail including the relief valve spring. If the coating on the relief valve spring is cracked or chipped, replace the valve.
- Physical Damage: Ice accumulations and improper installation could cause mechanical damage. If there are any indications of damage, replace the valve.

- Tampering or Readjustment: Pressure relief valves are factory set to discharge at specified pressures. If there are any indications of tampering or readjusting, replace the valve.
- 6. Seat Leakage: Check for leaks in the seating area using Marshall Excelsior leak detector solution. <u>If there is any indication of leakage, replace the valve.</u> Never force a relief valve closed and continue to leave it in service. This could result in damage to the valve and possible rupture of the container or piping on which the valve is installed.
- Corrosion: Replace the valve if there are any signs of corrosion or contamination.
- 8. Moisture, Foreign Particles or Contaminants in the Valve:
 Foreign material such as paint, tar or ice in relief valve parts can impair
 the proper functioning of the valves. Grease placed in the valve body may
 harden over time or collect contaminants, thereby impairing the proper
 operation of the relief valve. Do not place grease in the valve body; replace
 the valve if there are any indications of moisture or foreign matter in the valve.
- Corrosion or Leakage at Container Connection: Check container to valve connection using Marshall Excelsior leak detector solution. <u>Replace the valve</u> if there is any indication of corrosion or leakage at the connection between the valve and container.

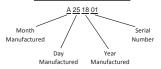
CAUTION: Never plug the outlet of a pressure relief valve. Any device used to stop the flow of a properly operating pressure relief valve that is venting an over pressurized container can cause severe consequences.

PRODUCT AGE

To determine the product's age, check the product for a date code consisting of a series of letters and numbers.



Semi Internal Relief Valves (SIR) & External Relief Valves



OPERATION OF PRESSURE RELIEF VALVES

Pressure relief valves are set and sealed by the manufacturer to function at a specific "start-to-discharge" pressure in accordance with UL 132. This set pressure is marked on the relief valve and depends on the design requirement of the container to be protected by the relief valve. If the container pressure reaches the start-to-discharge pressure, the relief valve will open a slight amount as the seat disc begins to move slightly away from the seat. If the pressure continues to rise despite the initial discharge through the relief valve, the seat disc will move to a full open position with a sudden "pop". This popping sound is from which the term "pop-action" is derived.

Whether the relief valve opens a slight amount or pops wide open, it will start to close if the pressure in the container diminishes. After the pressure has decreased sufficiently, the relief valve spring will force the seat disc against the seat tightly enough to prevent any further escape of product. The pressure at which the valve closes tightly is referred to as the "re-seal" or "blow-down" pressure. Generally, the re-seal pressure will be lower than the start-to-discharge pressure.

Requirements for Pressure Relief Valves

Every container used for storing or hauling LP-Gas and NH₃ must be protected by a pressure relief valve. These valves are designed to protect the container against the development of hazardous conditions which might be created by any of the following:

- · High pressures resulting from exposure of the container to excessive external heat.
- · High pressures due to the use of incorrect fuel.
- · High pressures due to improper purging of the container.

Consult NFPA #58 for LP-Gas and ANSI #K61.1 for NH₃, and/or any applicable local and state regulations governing the application and use of pressure relief valves.

Selection of MEC Pressure Relief Valves for ASME Containers

The rate of discharge required for a given container is determined by the calculation of the surface area of the container as shown in "Chart A" for LP-Gas and "Chart B" for $NH_{\rm q}$.

The set pressure of a pressure relief valve depends upon the design pressure of the container. Refer to NFPA #58 "Liquefied Petroleum Gas Code" for more information.



Chart A - Minimum Required Rate of Discharge for LP-Gas Pressure Relief Valves Used on ASME Containers Minimum required rate of discharge in cubic feet per minute of air at 120% of the maximum permit

From NFPA Code #58, Table 5.9.2.6 (2020 Edition)

Minimum required rate of discharge in cubic feet per minute of air at 120% of the maximum permitted start-to-discharge pressure relief valves to be used on containers other than those constructed in accordance with Interstate Commerce specification.

Surface Area Sq. Ft.	Flow Rate CFM Air												
20 or less	626	85	2050	150	3260	230	4630	360	6690	850	13540	1500	21570
25	751	90	2150	155	3350	240	4800	370	6840	900	14190	1550	22160
30	872	95	2240	160	3440	250	4960	380	7000	950	14830	1600	22740
35	990	100	2340	165	3530	260	5130	390	7150	1000	15470	1650	23320
40	1100	105	2440	170	3620	270	5290	400	7300	1050	16100	1700	23900
45	1220	110	2530	175	3700	280	5450	450	8040	1100	16720	1750	24470
50	1330	115	2630	180	3790	290	5610	500	8760	1150	17350	1800	25050
55	1430	120	2720	185	3880	300	5760	550	9470	1200	17960	1850	25620
60	1540	125	2810	190	3960	310	5920	600	10170	1250	18570	1900	26180
65	1640	130	2900	195	4050	320	6080	650	10860	1300	19180	1950	26750
70	1750	135	2990	200	4130	330	6230	700	11550	1350	19780	2000	27310
75	1850	140	3080	210	4300	340	6390	750	12220	1400	20380		
80	1950	145	3170	220	4470	350	6540	800	12880	1450	20980		

Surface area = Total outside surface area of container in square feet.

When the surface area is not stamped on the name plate or when the marking is not legible, the area can be calculated by using one of the following formulas:

- Cylindrical container with hemispherical heads. Area (in sq. ft.) = overall length (ft.) x outside diameter (ft.) x 3.1416
- Cylindrical container with other than hemispherical heads. Area (in sq. ft.) = [overall length (ft.) + .3 outside diameter (ft.)] x outside diameter (ft.) x 3.1416.
- 3. Spherical container. Area (in sq. ft.) = outside diameter (ft.) squared x 3.1416.

Flow Rate CFM Air = Required flow capacity in cubic feet per minute of air at standard conditions, 60° F. and atmospheric pressure (14.7 psia).

The flow rate discharge may be interpolated for intermediate values of surface

area. For containers with total outside surface area greater than 2000 square feet, the required flow rate can be calculated using the formula. Flow Rate in CFM Air = 53.632 A $^{0.82}$. Where A = total outside surface area of the container in square feet.

Valves not marked "Air" have rate marking in cubic feet per minute of liquefied petroleum gas. These can be converted to ratings in cubic feet per minute of air by multiplying the liquefied petroleum gas ratings by the factors listed below. Air flow ratings can be converted to ratings in cubic feet per minute of liquefied petroleum gas by dividing the air ratings by the factors listed below.

Air Conversion Factors

Container Type	100	125	150	175	200	
Air Conversion Factor		1.162	1.142	1.113	1.078	1.010

Chart B - Minimum Required Rate of Discharge for Anhydrous Ammonia Pressure Relief Valves Used on ASME Containers Minimum required rate of discharge in cubic feet per minute of air at 120% of the maximum permitted start-

From ANSI/CGA G-2.1-2014, Appendix A

Minimum required rate of discharge in cubic feet per minute of air at 120% of the maximum permitted start-to-discharge pressure for pressure relief valves to be used on containers other than those constructed in accordance with United States Department of Transportation cylinder specifications.

Surface													
Area Sq.	Flow Rate												
Ft.	CFM Air												
20	258	85	845	150	1350	230	1920	360	2760	850	5590	1500	8900
25	310	90	885	155	1390	240	1980	370	2830	900	5850	1550	9140
30	360	95	925	160	1420	250	2050	380	2890	950	6120	1600	9380
35	408	100	965	165	1460	260	2120	390	2950	1000	6380	1650	9620
40	455	105	1010	170	1500	270	2180	400	3010	1050	6640	1700	9860
45	501	110	1050	175	1530	280	2250	450	3320	1100	6900	1750	10090
50	547	115	1090	180	1570	290	2320	500	3620	1150	7160	1800	10330
55	591	120	1120	185	1600	300	2380	550	3910	1200	7410	1850	10560
60	635	125	1160	190	1640	310	2450	600	4200	1250	7660	1900	10800
65	678	130	1200	195	1670	320	2510	650	4480	1300	7910	1950	11030
70	720	135	1240	200	1710	330	2570	700	4760	1350	8160	2000	11260
75	762	140	1280	210	1780	340	2640	750	5040	1400	8410		
80	804	145	1310	220	1850	350	2700	800	5300	1450	8650		

Surface area = Total outside surface area of container in square feet.

When the surface area is not stamped on the name plate or when the marking is not legible, the area can be calculated by using one of the following formulas:

- 1. Cylindrical container with hemispherical heads. Area (in sq. ft.) = overall length (ft.) x outside diameter (ft.) x 3.1416
- 2. Cylindrical container with other than hemispherical heads. Area (in sq. ft.) = [overall length (ft.) + .3 outside diameter (ft.)] x outside diameter (ft.) x 3.1416.
- 3. Spherical container. Area (in sq. ft.) = outside diameter (ft.) squared x 3.1416.

Flow Rate CFM Air = Required flow capacity in cubic feet per minute of air at standard conditions, 60°F. and atmospheric pressure (14.7 psia).

The rate of discharge may be interpolated for intermediate values of surface area. For containers with total outside surface area greater than 2,500 square feet, the required flow rate can be calculated using the formula, Flow Rate in CFM Air = 22.11 A $^{0.82}$ where A = outside surface area of the container in square feet.

Conversion Factor

 $\begin{array}{lll} & \text{ft}^2 \times 0.092\ 903\ =\ m^2 \\ & \text{CFM} \times 0.028\ 317\ =\ m^3/\text{min} \\ & \text{ft.} \ \times 0.304\ 8\ =\ m \end{array}$



INSTALLATION

WARNING: Failure to follow these instructions or to properly install and maintain this equipment could result in an explosion and/or fire causing property damage and personal injury or death. Marshall Excelsior Company equipment must be installed, operated and maintained in accordance with all federal, state and local codes and Marshall Excelsior Company instructions. The installation in most states must also comply with NFPA standards 58 and 59, and ANSI K61.1. Only personnel trained in the proper procedures, codes, standards and regulations of the LP-Gas and NH, industries should install, maintain and service this equipment.

Be sure all instructions are read and understood before installation, peration and maintenance. These instructions must be passed along to the end user of the product.

CAUTION: Contact or inhalation of liquid propane, ammonia and their vapors can cause serious injury or death! NH, and LP-Gas must be released outdoors in air currents that will insure dispersion to prevent exposure to people and livestock. LP-Gas must be kept far enough from any open flame or other source of ignition to prevent fire or explosion! LP-Gas is heavier than air and will not disperse or evaporate rapidly if released in still air.

Consult NFPA Codes 58 and 59 / ANSI K61.1 and/or any applicable regulations governing the application and use of pressure relief valves. Make sure you are thoroughly trained before you attempt any valve installation, inspection or maintenance.

Proper installation is essential to the safe operation of pressure relief valves. Install MEC pressure relief valves using the following steps:

- Check that the valve is clean and free of foreign material in the valve inlet and outlet.
- Verify that the relief valve start-to-discharge setting and flow rate is correct for the application.
- 3. Apply a suitable PTFE thread sealant compound to the external NPT
- Inspect the relief valve inlet and valve seat to ensure no thread sealant or foreign material is present.
- Install relief valve into container port or manifold using appropriate wrench until leak tight joint is achieved.
- Check for damage and proper operation after valve installation.
- After the container is charged with product, check joints for leakage using Marshall Excelsior leak detector.
- After installation is complete, replace protective cap onto relief valve.

Pipeaways and deflectors may be required by local codes, laws and regulations depending on the installation. Use only MEC adapters on MEC relief valves. Adapters not designed specifically for piping away MEC relief valves, such as those with 90° turns will reduce internal diameters, and decrease flow dramatically. These should never be used as they can cause the relief valve to chatter and eventually destroy itself.

The addition of deflectors, pipeaway adapters and piping will restrict the flow. To properly protect any container, the total system flow must be sufficient to relieve pressure at the pressure setting of the relief valve in accordance with all applicable codes.

REPLACEMENT OF PRESSURE RELIEF VALVES

WARNING: Under normal conditions, the useful safe service life of a pressure relief valve is 10 years from the original date of manufacture. However, the safe useful life of the valve may be shortened and replacement required in less than 10 years depending on the environment in which the valve lives. Inspection and maintenance of pressure relief valves is very important. Failure to properly inspect and maintain pressure relief valves could result in personal injuries or property damage.

The safe useful life of pressure relief valves can vary greatly depending on the environment in which they live.

Relief valves are required to function under widely varying conditions. Corrosion, aging of the resilient seat disc and friction all proceed at different rates depending upon the nature of the specific environment and application. Gas impurities, product misuse and improper installations can shorten the safe life of a relief valve. The LP-Gas dealer must observe and determine the safe useful life of relief valves in his systems.

For Additional Information Read:

- NFPA # 58, "Storage and Handling of Liquefied Petroleum Gases".
 NFPA # 59, "LP-Gases and Utility Gas Plants

Relief valves in service beyond their service life can exhibit the following degradation in function:

- · They may leak at pressures below the set pressure.
- They may open and fail to properly reseat.
- They may open at higher than set pressure.

These failures to function properly are due primarily to four 'environmental" conditions:

- 1. Corrosion of metal parts (particularly springs) which result in the component parts failing to perform.
- Deterioration of synthetic rubber seat disc material.
- Clogging or "cementing" of the movable relief valve components so that their movement is restricted.
- Debris on the valve seat after the relief valve opens, effectively preventing the valve from resealing.

Corrosion is caused by water, corrosive atmospheres of salt and high industrial pollutants, chemicals, and contaminants. High concentrations can attack the metal parts vigorously. No suitable metals are totally resistant to such corrosion.

Synthetic rubber and seat disc materials can also be attacked by impurities in the gas and corrosive atmospheres, particularly those with sulphur dioxide. There are no suitable rubber materials which resist all contaminants.

"Cementing" of relief valve parts can be caused by normal industrial atmospheres containing particles of dirt, iron oxide, metal chips, combined with water, oil, or grease. Ice collecting in recessed valves could cause failure to open. Paint and tar in relief valves also cause failure to function properly.

RELIEF VALVE SAFETY INFORMATION

Repair and Testing: MEC Pressure Relief Valves are tested and listed by Underwriters Laboratories, Inc., in accordance with UL 132 and NFPA Code #58. Construction and performance of MEC Pressure Relief Valves are consistently checked at the factory by UL and ASME audits Therefore, testing of MEC Pressure Relief Valves in the field is not necessarv.

Any pressure relief valves which shows evidence of leakage, other improper operation or is suspect as to its performance must be replaced immediately using approved procedures.

While the functioning of a pressure relief valve appears to be relatively simple, the assembly and test procedure used to manufacture these MEC products is rather complex. Highly specialized test fixtures and specially trained personnel are necessary to attain proper relief valve settings. These fixtures and personnel are available only at the factory.

WARNING: Never attempt to repair or change the setting of MEC Pressure Relief Valves. Any changes in settings or repairs in the field will void the MEC warranty and product listings, and may create a serious hazard.

PIPEAWAY ADAPTERS: Pipeaway adapters are available for most MEC Pressure Relief Valves, where it is required or desirable to pipe the discharge above or away from the container. Each adapter is designed to sever if excessive stress is applied to the vent piping—thus leaving the relief valve intact and fully operative.



QUAD-PORT RELIEF VALVE MANIFOLD

Designed for use with large LP-Gas and NH₃ stationary storage containers with flanged openings. These relief manifolds have an additional relief valve excluded from the flow rating, which allows for service and/or exchange of any one relief valve without evacuating the tank. Our large port selection handle allows for each specific valve port to be closed off so that the relief valve may be removed while the remaining valves remain under pressure protecting the tank and contents. Each manifold model is rated based on the flow through the relief valves with one valve removed from service.

FEATURES

- Heavy duty ductile iron body
- Durable V-cup PTFE packing stem seals
- Molded rubber weather guard for manifold rotary gear with port plug
- Integral breakaway feature leaves seat and seal intact
- · Weep hole deflector and hex socket plugs supplied
- · Integrated pilot equalizing feature
- · Corrosion resistant finish
- · Convenient lifting chain included
- 3-1/2"-8 outlet thread accepts 3" MNPT pipeaway



MEP990-4DFM/3DFM

Flange Reducing Spool Adapter



Large port handle & easy to read port indicators

c (UL) US

				Flow Capacity	Facto	ory Installed I	Relief Valve	Accessory
Part No.	Flange Size	No. of Relief Valves	Application	SCFM/Air ⁽²⁾ UL @ 120% Set Pressure	Seal Material ⁽²⁾	Start-to- Discharge Setting PSIG	Part No.	8 Stud / Nut Universal Mounting Kit
ME903S-3F/250VM	3" - 300# ⁽¹⁾	3	LPG	20,400 (2)	FKM	250	MEV250VM/250	
ME903S-3F/250CN	3" - 300# ⁽¹⁾	3	LPG & NH ₃	20,400 (2)	Nitrile	250	MEV250CN/250	
ME903S-4F/250VM	4" - 300#	3	LPG	20,400 (2)	FKM	250	MEV250VM/250	
ME903S-4F/250CN	4" - 300#	3	LPG & NH ₃	20,400 (2)	Nitrile	250	MEV250CN/250	
ME904S-3F	3" - 300# ⁽¹⁾	0	-	_	_	_	_	
ME904S-3F/250VM	3" - 300# ⁽¹⁾	4	LPG	27,740 (3)	FKM	250	MEV250VM/250	
ME904S-3F/250CN	3" - 300# ⁽¹⁾	4	LPG & NH ₃	27,740 (3)	Nitrile	250	MEV250CN/250	
ME904S-4F	4" - 300#		_	_	_	_	-	
ME904S-4F/250VM	4" - 300#	4	LPG	27,740 (3)	FKM	250	MEV250VM/250	ME904SK
ME904S-4F/250CN	4" - 300#	4	LPG & NH ₃	27,740 (3)	Nitrile	250	MEV250CN/250	ME9045K
ME903S-3F/265VM	3" - 300# ⁽¹⁾	3	LPG	20,555 (2)	FKM	265	MEV250VM/265	
ME903S-3F/265CN	3" - 300# ⁽¹⁾	3	LPG & NH ₃	20,555 (2)	Nitrile	265	MEV250CN/265	
ME903S-4F/265VM	4" - 300#	3	LPG	20,555 (2)	FKM	265	MEV250VM/265	
ME903S-4F/265CN	4" - 300#	3	LPG & NH ₃	20,555 (2)	Nitrile	265	MEV250CN/265	
ME904S-3F/265VM	3" - 300# ⁽¹⁾	4	LPG	28,550 (3)	FKM	265	MEV250VM/265	
ME904S-3F/265CN	3" - 300#(1)	4	LPG & NH ₃	28,550 (3)	Nitrile	265	MEV250CN/265	
ME904S-4F/265VM	4" - 300#	4	LPG	28,550 (3)	FKM	265	MEV250VM/265	
ME904S-4F/265CN	4" - 300#	4	LPG & NH ₃	28,550 (3)	Nitrile	265	MEV250CN/265	

- (1) For use with modified 300 # ANSI Flange with 4" port
- (3) Nitrile not UL Listed

(2) Flow rating based on number of valves indicated in parenthesis () Flow rates are shown as bare relief valves, pipeaways will reduce flow

Accessories								
Part No. Description								
MEP990-4DFM/3DFM	4"-300 LB X 3"-300 LB Flanged ACF/ESV/ISC Adapting Spool Kit							



MINI QUAD-PORT MANIFOLD

WITH FACTORY INSTALLED RELIEF VALVES

For use with large LPG & NH₃ stationary storage containers with 2" FNPT openings. These Relief Manifolds have an additional relief valve excluded from the flow rating, which allows for service and/or exchange of any one relief valve without evacuating the tank. Our large port selection handle allows for each specific valve port to be closed off so that the relief valve may be removed while the remaining valves stay under pressure protecting the tank and contents. Each manifold model is rated based on the flow through the relief valves with one valve removed from service.



- · Heavy Duty Ductile Iron Body
- All Stainless Steel Internal Components
- · Durable PTFE V-Pack Stem Seals
- · Large Diameter Port Selection Handle and Port Indicator
- · Molded Rubber Weather Guard for Manifold Rotary Gear with Port Plug
- Available with 250 PSIG and 265 PSIG Relief Valve Set Pressures
- · Vapor Equalizing Feature for Easy Port to Port Rotation
- Includes Tank Stabilizer Nut for Maximum Strength at Container Connection
- COVERS MOST 30,000 GALLON TANKS WITH <u>TWO OR THREE</u> <u>MANIFOLDS</u> DEPENDING IN THE TANK DIAMETER



MEP178KPipeaway Adapter & Stabilizer Kit
(not included)

	Relief Valve	Applic	ation	Tank Connection	Relief Valve		* Flow Rating SCFM/AIR @ 120% of set pressure
Part No. (2)	STD	LPG	NΗ ₃	Size	# of Valves	Part No.	UL Rating
ME902S-16B/250	250 PSIG	YES	NO	2" MNPT	2	MEV125B/250	5,115 (1)
ME902S-16/250	250 PSIG	NO	YES	2" MNPT	2	MEV125/250	5,115 (1)
ME902S-16/265	265 PSIG	NO	YES	2" MNPT	2	MEV125/265	5,855 (1)
ME903S-16B/250	250 PSIG	YES	NO	2" MNPT	3	MEV125B/250	9,320 (2)
ME903S-16/250	250 PSIG	NO	YES	2" MNPT	3	MEV125/250	9,320 (2)
ME903S-16/265	265 PSIG	NO	YES	2" MNPT	3	MEV125/265	10,795 (2)
ME904S-16B/250	250 PSIG	YES	NO	2" MNPT	4	MEV125B/250	12,481 (3)
ME904S-16/250	250 PSIG	NO	YES	2" MNPT	4	MEV125/250	12,481 (3)
ME904S-16/265	265 PSIG	NO	YES	2" MNPT	4	MEV125/265	13,630 (3)

⁽¹⁾ Flow rating based on number of valves indicated in parenthesis ().

⁽²⁾ To order FKM seal materials add "VM" after the prefix part number - i.e. ME904S-16B/250VM

Accessories								
Part No. Description								
MEP178	Pipeaway Adapter for MEV125 Series w/ 2" FNPT Outlet - Aluminum							
MEP178K	Pipeaway Adapter Kit w Stabilizer Bracket for ME904S-16							
MEP123	Installation / Removal Tool for MEV125 Series Relief Valves							



Flow rates shown are for bare relief valves, pipaways will reduce flow rates.

MINI QUAD-PORT TANK SIZING CHART

	TANK SIZING REFERENCE CHART											
			LPG		NH3							
Part No.	Relief Valve STD	30,000 Gallon 109" O.D.	30,000 Gal- Ion 131" O.D.	18,000 Gal- lon 109" O.D.	30,000 Gal- lon 109" O.D.	30,000 Gal- lon 131" O.D.	18,000 Gal- lon 109" O.D.					
ME902 Series	250 PSIG	N/A	5	3	2	2	2					
ME902 Series	265 PSIG	N/A	N/A	3	2	2	2					
ME903 Series	250 PSIG	3	3	2	2	1	1					
ME903 Series	265 PSIG	3	3	2	2	1	1					
ME904 Series	250 PSIG	3	2	2	1	1	1					
ME904 Series	265 PSIG	3	2	2	1	1	1					

^{*} Number indicates quantity of relief manifolds to adequated relief vapor overpressure conditions for listed tank surface areas

MINI QUAD-PORT RELIEF VALVE MANIFOLD

WITHOUT RELIEF VALVES

For use with large LPG & NH3 stationary storage containers with 2" FNPT openings. These Relief Manifolds have an additional relief valve excluded from the flow rating, which allows for service and/or exchange of any one relief valve without evacuating the tank. Our large port selection handle allows for each specific valve port to be closed off so that the relief valve may be removed while the remaining valves stay under pressure protecting the tank and contents. Each manifold model is rated based on the flow through the relief valves with one valve removed from service.





- · Heavy duty ductile iron body
- · All stainless steel internal components
- Durable PTFE V-pack stem seals
- · Large diameter port selection handle and port indicator
- · Molded rubber weather guard for manifold rotary gear with port plug
- · Vapor equalizing feature for easy port-to-port rotation
- Includes tank stabilizer nut for maximum strength at container connection

	Tank	Appli	cation							
Part No.	Connection Size	LPG	NH ₃							
ME904S-16	2" MNPT	Yes	Yes							
Accessories										
		Appli	cation							
Part No.	Description	LPG	NH ₃							
MEV125/250	1-1/4"MNPT External Relief Valve- Nitrile 250PSI - 6,328 SCFM	No	Yes							
MEV125/265	1-1/4"MNPT External Relief Valve- Nitrile 265PSI - 6,542 SCFM	No	Yes							
MEV125B/250	1-1/4"MNPT External Relief Valve- Nitrile 250PSI - 6,328 SCFM	Yes	No							
MEV125B/265	1-1/4"MNPT External Relief Valve- Nitrile 265PSI - 6,542 SCFM	Yes	No							





EXTERNAL PRESSURE RELIEF VALVES

1/4"NPT ~ 1" NPT

Designed for installation in stationary ASME applications such as bulk plant, skid tanks, underground and above ground containers, as the primary pressure relief valve.

NOTE: This valve and all working parts are to be installed outside the container. Therefore, to ensure proper operation of the valve, the valve must be protected from damage and inspections performed as prescribed by Marshall Excelsior.



FEATURES

- Brass construction for LP-Gas application
- · Compact design to fit any application
- · Stainless steel spring
- Specially designed internal components to increase flow at discharge
- · Custom start-to-discharge settings available upon request
- · Non-adjustable, tamper resistant design

MEVS-PVE431/250 (UL



Part No.	Container Connection	Seal Material *	Start-to- Discharge Setting PSIG	OAL	Wrench Hex	Flow Capacity SCFM/Air ** UL @ 120% Set Pressure	Application	Accessories
MEV25/60	1/4" MNPT	Nitrile	60 PSIG	1-59/64"	7/8"	_	LPG	
MEV25/250	1/4" MNPT	Nitrile	250 PSIG	1-59/64"	7/8"	_	LPG	MEP173
MEV25/312	1/4" MNPT	Nitrile	312 PSIG	1-59/64"	7/8"	-	LPG	Pipeaway Adapter
MEV25/375	1/4" MNPT	Nitrile	375 PSIG	1-59/64"	7/8"	_	LPG	
MEV50/250	1/2" MNPT	Nitrile	250 PSIG	2-1/2"	1-1/8"	200	LPG	
MEV50/375	1/2" MNPT	Nitrile	375 PSIG	2-1/2"	1-1/8"	_	LPG	MEP174
MEV75/250	3/4" MNPT	Nitrile	250 PSIG	2-21/32"	1-1/8"	_	LPG	Pipeaway Adapter
MEV75/312	3/4" MNPT	Nitrile	312 PSIG	2-21/32"	1-1/8"	_	LPG	·
MEV75/375	3/4" MNPT	Nitrile	375 PSIG	2-21/32"	1-1/8"	_	LPG	
MEVS-PVE431B/250	3/4" MNPT	Nitrile	250 PSIG	3-21/64"	1-3/4"	1,740	LPG	MEPS-431
MEVS-PVE431/250	1" MNPT	Nitrile	250 PSIG	4"	1-3/4"	1,740	LPG	Pipeaway Adapter

Note: Per NFPA Code #58, Table 5.9.2.6 (2017 Edition) area shown is for UL or ASME flow rating, which ever is greater



^{*} FKM and FFKM options available. Not UL Listed

^{**} Flow rates are shown for bare relief valves, pipeaways will reduce flow

1-1/4" & 2-1/2" NPT

NH₂

LPG



(Aluminum)

MEV125B/250 (Brass)



MEV250 Series - Designed for use with storage containers as a primary pressure relief valve on ASME above and below ground installations. All working components and external to the container connection away from possible product contaminants. Compatible with all standard LPG pressure vessels with NPT couplings.





MEP170

FEATURES

MEV125 Series - Designed for use with large LPG & NH3 stor-

age containers as a primary pressure relief valve on ASME

above and below ground bulk plant installations. All working

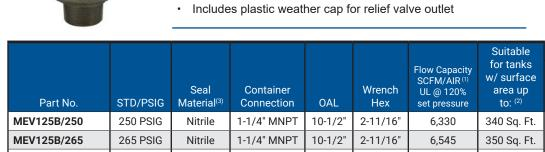
components are external to the container connection away from possible product contaminants. Compatible with 1-1/4" FNPT multiple head units including ME902S-16, ME903S-16 &

ME904S-16 Series Mini Quad-Port Manifolds.

- Durable single piece anodized aluminum or brass forged body
- Stainless steel internal components
- Standard Seal Material: HNBR (Nitrile) or FKM
- Available Seal Material: FFKM
- Outlet thread accepts MEP178 pipeaway for 2" FNPT pipeaway



MEP250



							Sultable	Application		
Part No.	STD/PSIG	Seal Material ⁽³⁾	Container Connection	OAL	Wrench Hex	Flow Capacity SCFM/AIR ⁽¹⁾ UL @ 120% set pressure	for tanks w/ surface area up to: ⁽²⁾	LPG	NH ₃	Accessories
MEV125B/250	250 PSIG	Nitrile	1-1/4" MNPT	10-1/2"	2-11/16"	6,330	340 Sq. Ft.	YES	NO	MEV125-109
MEV125B/265	265 PSIG	Nitrile	1-1/4" MNPT	10-1/2"	2-11/16"	6,545	350 Sq. Ft.	YES	NO	Replacement
MEV125BVM/250	250 PSIG	FKM	1-1/4" MNPT	10-1/2"	2-11/16"	6,330	340 Sq. Ft.	YES	NO	Сар
MEV125BVM/265	265 PSIG	FKM	1-1/4" MNPT	10-1/2"	2-11/16"	6,545	350 Sq. Ft.	YES	NO	MEP178
MEV125/250	250 PSIG	Nitrile	1-1/4" MNPT	10-1/2"	2-11/16"	6,330	340 Sq. Ft.	NO	YES	Pipeaway Adapter
MEV125/265	265 PSIG	Nitrile	1-1/4" MNPT	10-1/2"	2-11/16"	6,545	350 Sq. Ft.	NO	YES	MED100
MEV125VM/250	250 PSIG	FKM	1-1/4" MNPT	10-1/2"	2-11/16"	6,330	340 Sq. Ft.	YES	NO	MEP123 Installation /
MEV125VM/265	265 PSIG	FKM	1-1/4" MNPT	10-1/2"	2-11/16"	6,545	350 Sq. Ft.	YES	NO	Removal Tool
MEV250VM/250	250 PSIG	FKM	2-1/2" MNPT	10-1/2"	4-1/8"	10,333	610 Sq Ft.	YES	NO	MEP170
MEV250CN/250	250 PSIG	Nitrile	2-1/2" MNPT	10-1/2"	4-1/8"	10,333	610 Sq Ft.	YES	YES	Relief Valve Adapter
MEV250VM/265	265 PSIG	FKM	2-1/2" MNPT	10-1/2"	4-1/8"	10,948	655 Sq Ft.	YES	NO	MEP250 Installation/
MEV250CN/265	265 PSIG	Nitrile	2-1/2" MNPT	10-1/2"	4-1/8"	10,948	655 Sq Ft.	YES	YES	Removal Tool

- (1) Flow rates shown are for bare relief valves, pipaways will reduce flow rates.
- (2) Per NFPA Code #58, Table 5.9.2.6 (2017 Edition) area shown is for UL or ASME flow rating, whichever is larger.
- (3) For FFKM seal materials add "K" after the prefix part number i.e. MEV125K/250



DOT FULL INTERNAL PRESSURE RELIEF VALVES

Designed for use on forklift cylinders and other DOT removable cylinders up to 122 pounds of LP-Gas capacity. The working components of this valve are located inside the tank reducing possible malfunction caused by outside debris or other foreign materials.

NOTE: NFPA #58 states, "All containers used in industrial trucks (including fork lift truck cylinders) service shall have the container pressure relief valve replaced by a new or unused valve within 12 years of the date of manufacture of the container

and every 10 years thereafter."



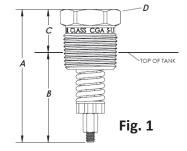
FEATURES

- · Stainless steel spring
- · Non-adjustable, tamper resistance design
- 45 and 90 degree discharge vents available

MEP175-45

MEP175-90





Dimensions (Approx.) - see Fig. 1								
А	B C D Hex							
2-5/8"	" 1-25/32" 27/32" 1-1/16"							

Part No. Container Container Connection				Start-to-	UL Flow Capacity SCFM/			Acce	essories	
		Setting		Application	Protective	Relief	Discharge Vents			
				PSIG	PSIG		Сар	Valve Plug	45° Angle	90° Angle
MEV75FIR*	DOT	3/4" MNPT	FKM	375	368	LPG	MEP175C	MEP175P	MEP175-45	MEP175-90

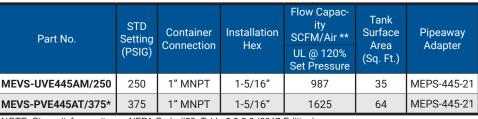
NOTE: Meets requirements for use on DOT containers with 242 lbs. or less weight of water or 122 lbs or less of LP-Gas

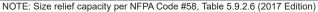
MEP175C



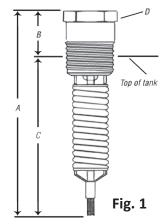
- Used as pressure relief device on larger ASME engine fuel containers and recreational vehicle containers
- Use MEVS-PVE445AT on multiport 420-lb. DOT containers
- Protective cap MEPS-UEP16Y included
- Supplied with Everseal_™ pre-applied thread sealant







^{*} MEVS-445AT is classified by Underwriters Laboratories Inc. in accordance with CGA Pamphlet S-1.1.



Dimensions (Approx.) - see Fig. 1								
А	В	С	D Hex					
5-9/16"	1-3/32"	3-15/32"	1-5/16"					



^{*} UL Listed in accordance with Compressed Gas Association Pamphlet S-1.1, Pressure Device Standard for Cylinders;

^{**} Flow rates are shown for bare relief valves, pipeaways will reduce flow

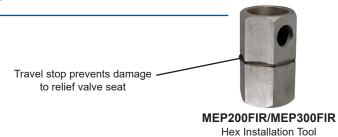
^{**} Flow rates are shown as bare relief valves

FULL INTERNAL PRESSURE RELIEF VALVES

Designed for use in mobile LPG & NH₃ containers as a primary pressure relief valve for bobtail and transport trailer installations. All working components are internal to the container connection preventing damage to the valve should a roll-over occur.

FEATURES

- Durable stainless steel body construction
- All stainless steel internal components for maximum corrosion resistance
- Available with Nitrile, FKM, or FFKM valve seals
- Large seating surface for superior seal performance & reliability.
- Available with 250 & 265 PSI U LISTED set pressures
- Custom set pressures available









Part No.	STD/ PSIG	Container Connection	Installation Hex	Flow Capacity SCFM/Air ⁽²⁾	Ser	vice	Seat Material	Acces	sories
	FSIG	Connection	TIEX	UL @ 120% Set Pressure	LPG	NH ₃	Material	Сар	Hex Installation Tool
MEV200FIR/250 (4)	250		1-1/2"	4,460	Yes	No (4)	Nitrile		
MEV200FIR/265	265		1-1/2"	4,670	Yes	Yes	Nitrile		
MEV200FIREP/265 (1)	265		1-1/2"	4,670	No	Yes	EPR/ EPDM		
MEV200FIRV/250	250		1-1/2"	4,460	Yes	No	FKM		MEP200FIR
MEV200FIRV/265	265	2"MNPT	1-1/2"	4,670	Yes	No	FKM	MEV200FIR-09	
MEV200FIRK/250 (1)	250		1-1/2"	4,460	Yes	Yes	FFKM (3)		
MEV200FIRK/265 (1)	265		1-1/2"	4,670	Yes	Yes	FFKM (3)		
MEV200FIRNP/250	250		1-1/2"	4,670	No	Yes	Neoprene		
MEV200FIRNP/265	265		1-1/2"	4,670	No	Yes	Neoprene		
MEV300FIR/250 (4)	250		2-1/2"	10,865	Yes	No (4)	Nitrile		
MEV300FIR/265	265		2-1/2"	11,600	Yes	Yes	Nitrile		
MEV300FIREP/265 (1)	265		2-1/2"	11,600	No	Yes	EPR/ EPDM		
MEV300FIRK/250 (1)	250		2-1/2"	10,865	Yes	Yes	FFKM (3)		
MEV300FIRK/265 (1)	265	3" MNPT	2-1/2"	11,600	Yes	Yes	FFKM (3)	MEV300FIR-09	MEP300FIR
MEV300FIRV/250	250		2-1/2"	10,865	Yes	No	FKM		
MEV300FIRV/265	265		2-1/2"	11,600	Yes	No	FKM		
MEV300FIRNP/250 (1)	250		2-1/2"	10,865	No	Yes	Neoprene	-	
MEV300FIRNP/265 (1)	265		2-1/2"	11,600	No	Yes	Neoprene		

⁽¹⁾ FFKM, Neoprene and EPR/EPDM not UL Listed.

NOTE: Size relief capacity per NFPA Code #58, Table 5.9.2.6 (2017 Edition)



⁽²⁾ Flow rates are shown for bare relief valves, pipe-aways will reduce flow

⁽³⁾ Recommended for LPG and NH3 Dual Service Applications

⁽⁴⁾ For NH₃ use add "HN" after the prefix for hydrogenated nitrile part number - i.e. MEV200FIRHN/250

FULL INTERNAL PRESSURE RELIEF VALVES

FLANGED

Designed for use in mobile LPG & NH₃ containers as a primary pressure relief valve for bobtail and transport trailer installations. All working components are internal to the container connection preventing damage to the valve should a roll-over incident occur. Our unique design incorporates a standard 3"ANSI - 300LB. raised face flange connection to assure a 100% leak free connection for rugged over the road applications. This eliminates problems associated with NPT threaded connections and/or tank coupling wear due to vibration caused by over the road transit, providing maximum tank and relief valve service life.



FEATURES

- Durable single piece stainless steel flanged body construction.
- All stainless steel internal components for maximum corrosion resistance.
- Available with Nitrile, FKM, or FFKM valve seals.
- Large seating surface for superior seal performance & reliability.
- Available with 250 & 265 PSI UL LISTED set pressures.
- Custom set pressures available

MEV300FIR-3F CUL US

Part No.	Part No. STD/		STD/ PSIG Container Connection		Flow Capacity SCFM/Air ⁽²⁾	Service		Seat Material ⁽¹⁾	Accessories
FSI	Pold		UL @ 120% Set Pressure	LPG	NH ₃	Material (*)	Сар		
MEV300FIR-3F/250 (4)	250	3" 300LB. Flange	10,865	Yes	No (4)	Nitrile			
MEV300FIR-3F/265	265	3" 300LB. Flange	11,600	Yes	Yes	Nitrile			
MEV300FIRV-3F/250	250	3" 300LB. Flange	10,865	Yes	No	FKM	MENOOCID OO		
MEV300FIRV-3F/265	265	3" 300LB. Flange	11,600	Yes	No	FKM	MEV300FIR-09		
MEV300FIRK-3F/250	250	3" 300LB. Flange	10,865	Yes	Yes	FFKM (3)			
MEV300FIRK-3F/265	265	3" 300LB. Flange	11,600	Yes	Yes	FFKM ~			

- (1) FFKM not UL Listed
- (2) Flow rates are shown for bare relief valves.
- (3) Recommended for LPG and NH3 Dual Service Applications
- (4) For NH₃ use add "HN" after the prefix for hydrogenated nitrile part number i.e. MEV300FIRHN-3F/250

NOTE: Size relief capacity per NFPA Code #58, Table 5.9.2.6 (2017 Edition)



SEMI-INTERNAL PRESSURE RELIEF VALVES

Used as a pressure relief device on stationary ASME containers and domestic tanks

MEVS-UVE433A

MEVS-UVE443A

MEVS-UVE453A

FEATURES

- Durable all brass body
- Sturdy construction; made with non-corrosive internal materials
- Furnished with rain/dust cap for protection against contamination
- Rain cap also available separately
- Supplied with Everseal_™ pre-applied thread sealant







MEPS-433-45A Rain/Dust cap with lanyard to minimize cap loss





Part No.	STD Setting (PSIG)	Container Connection	Installation Hex	Flow Capacity SCFM/Air ** UL @ 120% Set Pressure	Tank Surface Area (Sq. Ft.)	Replacement Rain Cap
MEVS-UVE433AM/250	250	3/4" MNPT	1-11/16"	1,930	79	MEPS-433-45A
MEVS-UVE433AC/275*	275	3/4" MNPT	1-11/16"	1,709	68	MEPS-433-45A
MEVS-UVE443AM/250	250	1" MNPT	1-7/8"	2,755	122	MEPS-443-45A
MEVS-UVE443AC/275*	275	1" MNPT	1-7/8"	2,436	105	MEPS-443-45A
MEVS-UVE453AM/250	250	1-1/4" MNPT	2-7/16"	4,640	230	MEPS-453-45A
MEVS-UVE453AC/275*	275	1-1/4" MNPT	2-7/16"	4,406	216	MEPS-453-45A

^{*} California setting 275 psig

NOTE: Size relief capacity per NFPA Code #58, Table 5.9.2.6 (2017 Edition)

UNIVERSAL RELIEF VALVE COVERS

These covers are intended to protect both internal & external relief valves ranging in size from 1/2" to 1-1/4" NPT from moisture and/or other possible contaminants. Using the universal "shower cap" style relief valve covers will allow technicians to carry two sizes that will protect the majority of domestic tank relief valves.

- Made with durable UV stable yellow vinyl material
- Fits 1/2" to 1-1/4" NPT internal and external relief valves





Part No.	Description	Material
MEH502	Adjustable Relief Valve Cover 1/2" to 3/4"	Yellow Vinyl
MEH503	Adjustable Relief Valve Cover 3/4" to 1-1/4"	Yellow Vinyl



MEH503



^{**} Flow rates are shown as bare relief valves

SEMI-INTERNAL PRESSURE RELIEF VALVES

Designed for use in large stationary LPG containers as a primary pressure relief valve. These pressure relief valves have been specifically designed to provide optimum performance when installed in either a 2" half or full coupling making them perfect for most large stationary tank installations.



NOTE: Available with all stainless steel components for NH₃ stationary container service applications.

FEATURES

- Durable forged brass body with 3" NPT outlet pipeaway thread
- All stainless steel stem, spring, and valve gasket holder for maximum corrosion resistance
- Available with Nitrile, FKM, or FFKM valve seals
- Large seating surface for superior seal performance & reliability
- Available with 125, 250, 265 PSI UL LISTED set pressures
- Custom set pressures available



Part No.	STD/ PSIG	Container Connection	Pipeaway Connection	Installation Hex	Flow Capacity SCFM/Air**	Serv	vice	Seat Material*	Accessories
	1 310	Connection	Connection	TICX	UL @ 120% Set Pressure	LPG	NH ₃	Widterial	
MEV200SIR/125	125	2"MNPT	3"MNPT	3-1/2"	4,870	Yes	No	Nitrile	
MEV200SIR/250	250	2"MNPT	3"MNPT	3-1/2"	10,925	Yes	No	Nitrile	
MEV200SSIR/250	250	2"MNPT	3"MNPT	3-1/2"	10,925	Yes	Yes	Nitrile	
MEV200SIR/265	265	2"MNPT	3"MNPT	3-1/2"	11,475	Yes	No	Nitrile	
MEV200SSIR/265	265	2"MNPT	3"MNPT	3-1/2"	11,475	Yes	Yes	Nitrile	
MEV200SIRV/125	125	2"MNPT	3"MNPT	3-1/2"	4,870	Yes	No	FKM	MEV200SIR-106
MEV200SIRV/250	250	2"MNPT	3"MNPT	3-1/2"	10,925	Yes	No	FKM	(Cap & Lanyard)
MEV200SSIRV/250	250	2"MNPT	3"MNPT	3-1/2"	10,925	Yes	Yes	FKM	
MEV200SIRV/265	250	2"MNPT	3"MNPT	3-1/2"	11,475	Yes	No	FKM	MEP104-24 (Pipeaway adapter)
MEV200SSIRV/265	250	2"MNPT	3"MNPT	3-1/2"	11,475	Yes	Yes	FKM	see page 128
MEV200SIRK/125*	125	2" MNPT	3"MNPT	3-1/2"	4,870	Yes	No	FFKM	
MEV200SIRK/250*	250	2" MNPT	3"MNPT	3-1/2"	10,925	Yes	No	FFKM	
MEV200SSIRK/250*	250	2" MNPT	3"MNPT	3-1/2"	10,925	Yes	Yes	FFKM	
MEV200SIRK/265*	265	2" MNPT	3"MNPT	3-1/2"	11,475	Yes	No	FFKM	
MEV200SSIRK/265*	265	2" MNPT	3"MNPT	3-1/2"	11,475	Yes	Yes	FFKM	

^{*} FFKM not UL Listed

NOTE: Size relief capacity per NFPA Code #58, Table 5.9.2.6 (2017 Edition)



^{**} Flow rates are shown as bare relief valves.

HYDROSTATIC PRESSURE RELIEF VALVES

Designed to protect piping and shutoff valves from over pressure situations where liquid LP-Gas or NH_3 has the potential to be trapped. These relief valves provide pressure relief at or in excess of the stated pressure setting, protecting against line or plumbing system failures.

NOTE: NFPA #58 states, "Hydrostatic relief valves designed to relieve the hydrostatic pressure that can develop in sections of liquid piping between closed shutoff valves shall have pressure settings not less than 400 psig or more than 500 psig unless installed in systems designed to operate above 350 psig. Hydrostatic relief valves for use in systems designed to operate above 350 psig shall have settings not less than 110 percent or more than 125 percent of the system design pressure."

MEH225SS

FEATURES

- · Compact design to fit any application
- · Stainless steel spring
- Non-adjustable, tamper resistant design
- Stainless steel models rated for LP-Gas & NH
- Specially designed internal components to increase flow at discharge




MEH25





MEH75

Part No.	Body Material	Seal Material	Start-to- Discharge Setting PSIG	Inlet MNPT	A	В	С	D	Accessory Pipeaway Adapter
MEH225	Brass	Nitrile	440	1/4"	1-1/16"	13/16"	1/4"	9/16" Hex	_
MEH225SS/350	Stainless Steel	Nitrile	350****	1/4"	1-1/16"	13/16"	1/4"	9/16" Hex	-
MEH225SS/400	Stainless Steel	Nitrile	400	1/4"	1-1/16"	13/16"	1/4"	9/16" Hex	_
MEH225SS	Stainless Steel	Nitrile	440	1/4"	1-1/16"	13/16"	1/4"	9/16" Hex	-
MEH25/450	Brass	Nitrile	450	1/4"	1-59/64"	1-43/64"	1/4"	7/8" Hex	MEP173*
MEH25K/450	Brass	FFKM	450	1/4"	1-59/64"	1-43/64"	1/4"	7/8" Hex	MEP173*
MEH25V/450	Brass	FKM	450	1/4"	1-59/64"	1-43/64"	1/4"	7/8" Hex	MEP173*
MEH50/460	Brass	Nitrile	460	1/2"	2-1/2"	2-1/8"	3/8"	1-1/8" Hex	MEP174**
MEH75/460	Brass	Nitrile	460	3/4"	2-21/32"	2-5/32"	1/2"	1-1/8" Hex	MEP174**
MEJ602H***	Brass	Nitrile	440	1/4"	_	_	_	_	_





UNIVERSAL RELIEF VALVE COVERS

These protective caps are made of durable, fade resistant vinyl. All relief valves must have a protective cap to keep debris and water out of the valve.



MEH501

Part No.	Cap ID	Cap Height	Replacement Protective Cap for Part No.
MEH501437	.437"	3/8"	MEH225 MEH225SS Series
MEH501812	.812"	1"	MEH25/450
MEH501-1.062	1.062"	3/4"	MEH50/460 MEH75/460
MEH501-1.5	1.50"	1"	_

Part No.	Cap ID	Cap Height	Protective Cap for Part No.
MEH501-1.75	1.75"	1"	_
MEH501-2.25	2.25"	1"	-
MEH501-2.625	2.625"	1"	-
MEV250-013*	3.974	1/2"	MEV250 Series



^{* 1/4&}quot; FNPT Outlet; ** 1/2" FNPT Outlet; *** Factory Installed Vent Valve, **** Special Applications

^{*} With Lanyard

MULTIPURPOSE FILLER BYPASS RETURN VALVE

for DISPENSING APPLICATIONS

Ideally suited for use as a high capacity combination double check fill and liquid bypass return line shut-off valve. These valves are equipped standard with an integrated excess flow feature that is internal to the tank protecting against tank separation. The preinstalled side mounted ME601-6 double check fill valve allows for safe low emissions container filling at a convenient right angle orientation. The top mount 3/4" FNPT port above integrated shut-off valve seat allows for maximum liquid bypass return flow rates without adding an external line shut-off valve.

NOTE: For proper operation and performance of the excess flow feature the manual shutoff must be completely open and back-seated.



FEATURES

- Plated ductile iron body with preinstalled MEH225 hydrostatic relief valve
- All stainless steel internal construction for maximum corrosion resistance
- · V-cup PTFE packing stem seals
- Rated 400 PSI / WOG
- Preinstalled ME601-6 double check fill valve w/ cap
- FOR USE WITH LPG ONLY (this configuration contains brass components)

MEC Multipurpose Filler Bypass Return Valve							
Tank Fill Connection Bypass Return Port Closing						Hydrostatic	
	(MNPT)	(M. Acme)	(FNPT)	*Liquid GPM/ LPG	**Vapor SCFH/LPG	Relief	
ME673DEX-6SP	1-1/4"	1-3/4"	3/4"	58	27,000	MEH225	

^{*} For NH₃ Flow Rates Multiply by .90

NOTE: For use with LPG only



^{**} For NH₃ @ 100 PSI, Multiply by 1.6

MULTI-PURPOSE VALVES

Intended for use as a high capacity filler valve with a manual shut-off device in LPG or NH_3 containers. These valves can be equipped with either a soft seat back check or excess flow feature that is internal to the container. The excess flow version can also be used as a vapor equalizing valve typically found in NH_3 applicators and nurse tank applications.

NOTE: For proper operation and performance of the excess flow feature the manual shutoff must be completely open and back seated.



FEATURES

- Plated ductile iron body with 1/4" NPT auxillary plugged port
- All stainless steel internal construction for maximum corrosion resistance
- · Supplied with ACME cap & chain assembly
- · V-cup PTFE packing stem seals
- Rated 400 PSI / WOG
- · Removable data plate

	1	ME	C Multipurpose	Filler / Withdr	awal Valves			
Dovt No.	Inlet	Fill Connection	Approximate Excess Flow Closing Flow		Back	Access	ories	
Part No.	(MNPT)	(M. Acme)	Fill Capacity	(1) Liquid GPM/LPG	⁽²⁾ Vapor SCFH/LPG	Check	Hydrostatic Relief	Vent Valve
ME670DBC	1-1/4"	1-3/4"	100	N/A	N/A	Yes	MEH225 (3)	MEJ400 (3)
WE070DBC	1-1/4	1-5/4	100	I IN/A	IN/A	168	MEH225SS	MEJ402S
ME670DEX (4)	1-1/4"	1-3/4"	100	58	27,000	No	MEH225 (3)	MEJ400 (3)
WEG/ODEX (4)	1-1/4	1-3/4	100	38	27,000	INO	MEH225SS	MEJ402S

- (1) For NH_a Flow Rates Multiply by .90
- (2) For NH @ 100 PSI, Multiply by 1.6
- (3) Brass accessories cannot be used for NH.
- (4) Available for 45 GPM NH₃ closing flow e.i. ME670DEX/45

The ME671DIBC is equipped with an integrated back check (IBC) feature built into the lower portion of the seat disc assembly. This feature allows liquid pressure built upstream of the shut-off disc assembly to automatically be relieved back to the container when line pressures exceed 10-25 PSI over container pressure. The (IBC) feature greatly reduces product emissions and increases overall system safety.



		AACAL I I	Approximate Excess Flow	Integrated	Accessories		
Part No.	Inlet (MNPT)	Withdrawal (FNPT)	Closing Flow Liquid GPM/ LPG ⁽¹⁾	Back Check	Hydrostatic Relief	Vent Valve	
ME671DIBC-6	1-1/4"	3/4"	50	Yes	N/A	MEJ400 (2)	
MEO/ IDIBC-0	1-1/4	3/4	50	168	N/A	MEJ402S	
ME671DIBC-8 (3)	1-1/4"	1"	58	Yes	N/A	MEJ400 (2)	
WEO7 IDIBC-6	1-1/4	'	36	162	N/A	MEJ402S	
ME671D-6	1-1/4"	3/4"	50	No	MEH225 (2)	MEJ400 (2)	
IVIEO7 ID-0	1-1/4	3/4	30	INO	MEH225SS	MEJ402S	
ME671D-8 (3)	1-1/4"	1"	58	No	MEH225 (2)	MEJ400 (2)	
IVIEO/ ID-6 (*)	1-1/4	'	56	INO	MEH225SS	MEJ402S	
ME672D	1-1/4"	1"	78	No	MEH225 (2)	MEJ400 (2)	
IVIEO/ZD	1-1/4	'	/8	INO	MEH225SS	MEJ402S	

- (1) For NH₂ Flow Rates Multiply by .90
- (2) Brass accessories cannot be used for NH2 service
- (3) Available for 45 GPM NH₂ closing flow e.i. ME671D-8/45



MULTI-PURPOSE FILLER/WITHDRAWAL VALVES

Intended for use as a high capacity combination filler and liquid withdrawal valve with a manual shut off device in LPG or NH₃ containers. These valves can be equipped with either a soft seat back check or excess flow feature that is internal to the container. Ideally suited for use in dispensing applications as a dual purpose high capacity tank filler valve as well as a liquid return line from the pump bypass valve.

NOTE: For proper operation and performance of the excess flow feature the manual shutoff must be completely open and back seated.

FEATURES

- Plated ductile iron body with 1/4" NPT auxillary plugged port
- · All stainless steel internal construction for maximum corrosion resistance
- Supplied with ACME cap & chain assembly
- V-cup PTFE packing stem seals
- Rated 400 PSI / WOG
- Removable data plate



Part No.	Inlet	Fill	Withdrawal	⁽¹⁾ Fill	Approxima Flow Clos		Back	Accessories		
Part No.	(MNPT)	Connection (M. Acme)	(FNPT)	Capacity GPM/LPG	(1) Liquid GPM/LPG	⁽²⁾ Vapor SCFH/LPG	Check	Hydrostatic Relief	Vent Valve	
MEGZODEV C (4)	1 1 / 4"	1 0 / 4"	0 / 4"	100	F0	07.000	N	MEH225 (3)	MEJ400 (3)	
ME673DEX-6 (4)	1-1/4"	1-3/4"	3/4"	100	58	27,000	No	MEH225SS	MEJ402S	
MEGZODEV Q (4)	1 1 / 4"	1.0/4"	1"	100		07.000	NI.	MEH225 (3)	MEJ400 (3)	
ME673DEX-8 (4)	1-1/4"	1-3/4"	'	100	58	27,000	No	MEH225SS	MEJ402S	
ME673DBC-6	1-1/4"	1-3/4"	3/4"	100	N/A	N/A	Yes	MEH225 (3)	MEJ400 (3)	
ME0/3DBC-0	1-1/4	1-5/4	3/4	100	I N/A	I N/A	res	MEH225SS	MEJ402S	
ME673DBC-8	1-1/4"	1-3/4"	1"	100	N/A	N/A	Yes	MEH225 (3)	MEJ400 (3)	
MIEO/3DBC-0	1-1/4	1-3/4	'	100	IN/A	IN/A	168	MEH225SS	MEJ402S	


⁽¹⁾ For NH₃ Flow Rates Multiply by .90 (2) For NH₃ @ 100 PSI, Multiply by 1.6

ASME TANK FILLER VALVES

Designed to allow maximum product transfer with its manually operated open throat design. These valves have an integral high flow primary soft-seat back check and a manually operated secondary shutoff valve for maximum protection against leaks. Because these valves provide a manually operated shutoff device, the need for a flow restricting fill check adapter has been eliminated.

- Allows 25-50% more product flow during filling operations
- Manual valve portion assures operator when valve is open or closed
- · Removable key provided to help prevent tampering
- Constructed with a durable Nitrile O-ring primary back check seal and reliable PTFE packing for secondary manual valve seal
- · Durable all brass construction for maximum weather and spark resistance

Part No.	Filler Valve MNPT	Hose End M. Acme Connection	Protective Cap Included	Additional Keys
ME600-6	3/4"	1-3/4"	Yes	ME578-02
ME600-10	1-1/4"	1-3/4"	Yes	ME578-02







ME600-10
Patent Pending



⁽³⁾ Brass accessories cannot be used for NH₃

⁽⁴⁾ Available for 45 GPM NH₃ closing flow - e.i. ME673DEX-6/45

DOUBLE CHECK FILL VALVES

Designed for DOT forklift, engine fuel and ASME residential tanks, these double check filler valves automatically open with pump pressure providing maximum product flow rates. Once flow ceases, both upper and lower check mechanisms close to prevent product loss from the container. The lower check serves as a secondary seat to limit product loss in the event that the primary upper seat fails to operate properly due to damage.

FEATURES

- · Industry best flow rate
- · Resilient bonded main valve seal
- Integral break away feature leaves primary check intact in the event of delivery truck roll away
- · Field repairable upper check seat
- Factory applied thread sealant



Part No.	Description	Flow Ra	ate LPG	Accessories	
T dit NO.	Part No. Description 1	10 PSI	20 PSI	Cap & Lanyard	
ME601-6	1-3/4" M. Acme x 3/4" MNPT Double Fill Valve w/ Cap & Lanyard	11	24	ME601-902	
ME601-10	1-3/4" M. Acme x 1-1/4" MNPT Double Fill Valve w/ Cap & Lanyard	22	36	ME601-902	

VAPOR EQUALIZING VALVES

MEC vapor equalizing valves can be purchased in single or double check versions. The single check version can be used to facilitate pressure equalization of lines or containers but must not be installed directly into the container. A properly sized excess flow device must first be installed into container openings for compliance with NFPA Pamphlet #58. Double check versions consist of both an upper and lower check assembly. The upper check can be opened with vapor equalizing hose couplings equipped with projecting nozzle tips where the lower check is a normally open excess flow type. The lower excess flow check assembly automatically closes when flow out of the container exceeds its rated capacity. MEC double check vapor equalizing valves feature a two piece body construction where the upper check can be repaired while in service with minimal leakage from the container.

- High Flow construction
- · Resilient bonded main valve seal
- Integral break away feature leaves primary check intact in the event of delivery truck roll away
- · Field repairable upper check seat







ME663

Double Check Valve

Part No.	Description	Closing Flow
ME663	Double Check Vapor Return Valve 3/4" MNPT x 1-1/4" M. ACME w/ Plastic Cap	4,000 SCFH/LPG
ME664	Single Check Vapor Return Valve 3/4" MNPT x 1-1/4" M. ACME w/ Plastic Cap	N/A



ASME/DOT CONTAINER SERVICE VALVES

Intended for use in vapor withdrawal service for ASME and DOT containers or as fuel line shutoff valves.

NOTE: These valves <u>do not</u> incorporate an integral pressure relief valve and are intended for use in containers that have a separate stand alone pressure relief valve sized to properly handle the container's capacity.

FEATURES

- One piece forged brass body construction
- Dual O-ring packing design
- Easy to repair / replace bonnet assembly
- Universal bonnet assembly
- · Industry best fill flow rate
- Factory applied thread sealant





Part No.	Description	Dip Tube Length
ME9101C1	3/4" MNPT X F. POL ASME/ DOT Service Valve (No Dip Tube)	N/A
ME9101D-11.1	3/4" MNPT X F. POL ASME/ DOT Service Valve (with Dip Tube)	11.1"
ME9101D-11.7	3/4" MNPT X F. POL ASME/ DOT Service Valve (with Dip Tube)	11.7"

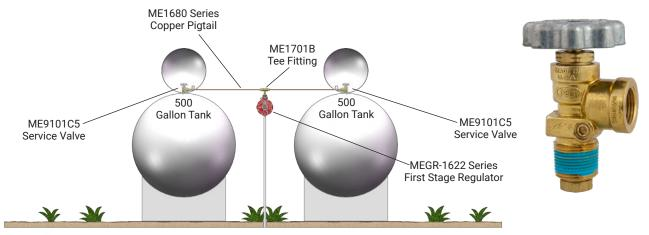
ASME TANK MANIFOLDING SERVICE VALVES

Intended for use in vapor withdrawal service for ASME tanks where more than one vessel is installed. The internal excess flow device at the inlet of the shutoff valve provides excess flow protection in the event of a downstream line break.

NOTE: These valves \underline{do} <u>not</u> incorporate an integral pressure relief valve or double check fill valve and are intended for use in containers that have a stand-alone pressure relief valve sized to properly handle the container's capacity and a separate double check fill valve.

Part No.	Description	Excess Flow GPM
ME9101C5	3/4" MNPT X F. POL ASME/ DOT Container Service Valve	2.6 GPM

- · One piece forged brass body construction
- Dual O-ring packing design
- Easy to repair / replace bonnet assembly
- · Universal bonnet assembly
- · Industry best fill flow rate
- · Factory applied thread sealant
- · Heavy duty replaceable zinc hand wheel
- ASME Compliant





MULTI-SERVICE VAPOR VALVES

for ASME CYLINDERS

The ME662 Series Multi-Service Valve is intended for use in vapor withdrawal service for ASME containers or as fuel line shutoff valves in combination with an integral double check fill and vapor equalization valve.

Part No.	Inlet	Outlet	Vent Type	Diptube Length
ME662	1-1/2" MNPT	F. POL	MEJ401	16.0"
ME662SC	1-1/2" MNPT	F. POL	MEJ401SC	16.0"



FEATURES

- One piece forged brass body construction
- Dual o-ring packing design
- Easy to repair / replace bonnet assembly
- Universal bonnet assembly
- Heavy duty replaceable zinc hand wheel
- Plugged test port: ME662 Series 1/4" FNPT ME665 Series - 1/8" FNPT
- SC model features optional self-cleaning LE thumb screw vent



The ME665 Series Multi-Service Valve is intended for use in vapor withdrawal service for ASME containers or as fuel line shutoff valves in combination with an integral double check vapor equalization valve.

Part No.*	Inlet	Outlet	Vent Type	Diptube Lenth
ME665	3/4" MNPT	F. POL	MEJ401	12.0"
ME665SC	3/4" MNPT	F. POL	MEJ401SC	12.0"

NOTE: ME662 & ME665 series valves <u>do not</u> incorporate an integral pressure relief valve or double check fill valve and are intended for use in containers that have a stand-alone pressure relief valve sized to properly handle the container's capacity and a separate double check fill valve.





VAPOR WITHDRAWAL VALVES

for DOT 100 LB. CYLINDERS

Intended for use in vapor withdrawal service for DOT containers up to 100 lb. LPG capacity as fuel line shutoff valves in combination with a liquid fill and vapor relief valve.

- One piece forged brass body construction
- · Easy to repair / replace bonnet assembly
- Integral 375 PSI relief valve (Propylene service 435 PSI)
- · Heavy duty replaceable zinc hand wheel
- Optional MEJ401SC self-cleaning LE fixed liquid level vent screw
- F. POL vapor outlet with shutoff
- Available in vapor seal construction for propylene service
- Diptubes can be cut to length for specific tank needs





Part No.*	Descriptions	Container Type	Relief STD PSI	Vent Type	Diptube
MES-PVE3250BC-312	Service Vapor 3/4" NGT X F. POL (705 SCFM)	ASME	312	N/A	N/A
MES-PVE3250C-375	Service Vapor 3/4" NGT X F. POL	DOT	375	N/A	N/A
MES-PVE3250CV-435	Propylene Service Vapor 3/4" NGT X F. POL	DOT	435	N/A	N/A
MES-PVE3250CLG-375	IES-PVE3250CLG-375 Service Vapor 3/4" NGT X F. POL				N/A
MES-PVE3250CLGV-435	Propylene Service Vapor 3/4" NGT X F. POL	DOT	435	MEJ401	N/A
MES-PVE3250CLGSC-375	Service Vapor 3/4" NGT X F. POL	DOT	375	MEJ401SC	N/A
MES-PVE3250CLG-10.6	Service Vapor 3/4" NGT X F. POL	DOT	375	MEJ401	10.6"
MES-PVE3250CLGV-10.6	Propylene Service Vapor 3/4" NGT X F. POL	DOT	435	MEJ401	10.6"
MES-PVE3250CLGSC-10.6	Service Vapor 3/4" NGT X F. POL	DOT	375	MEJ401SC	10.6"
MES-PVE3250CLG-11.6	DOT	375	MEJ401	11.6"	
MES-PVE3250CLGV-11.6	Propylene Service Vapor 3/4" NGT X F. POL	DOT	435	MEJ401	11.6"
MES-PVE3250CLGSC-11.6	Service Vapor 3/4" NGT X F. POL	DOT	375	MEJ401SC	11.6"



LIQUID WITHDRAWAL VALVES

for DOT 100LB. CYLINDERS

Intended for use in liquid withdrawal service for DOT containers up to 100 lb. LPG capacity as fuel line shutoff valves in combination with a liquid fill and vapor relief valve.

MES-PVE3250CLM-11.6 100 LB. Liquid Service Valve



- One piece forged brass body construction
- Easy to repair / replace bonnet assembly
- Integral 375 PSI relief valve 366 SCFM Air
- · Heavy duty replaceable zinc hand wheel
- Optional MEJ401SC self-cleaning LE fixed liquid level vent screw
- Male CGA555 liquid outlet with shutoff
- Integral 1.0 GPM/LPG excess flow valve
- Diptubes can be cut to length for specific tank needs

Part No.*	Descriptions	Container Type	Relief STD PSI	Withdrawal Tube Width	Vent Type	Diptube
MES-PVE3250CLM-375	Service Liquid 3/4" NGT X M. CGA555	DOT	375	1/4"	MEJ401	N/A
MES-PVE3250CLM-11.6	Service Liquid 3/4" NGT X M. CGA555	DOT	375	1/4"	MEJ401	11.6"
MES-PVE3250CLM-11.6SP*	Service Liquid 3/4" NGT X M. CGA555	DOT	375	1/4"	MEJ401	11.6"
MES-PVE3250CLMSC-11.6	Service Liquid 3/4" NGT X M. CGA555	DOT	375	1/4"	MEJ401SC	11.6"

^{*} Includes remote bleeder valve for butane



MULTI-SERVICE VAPOR VALVES

for DOT 200LB. CYLINDERS

Intended for use in vapor withdrawal service for DOT containers up to 200 lb. LPG capacity as fuel line shutoff valves in combination with a fill and vapor relief valve. Ideal for on-site filling without interruption of service by combining all functions into a single 3/4" NPT tank opening.

MES-PVE2030BC Multi-Service Valve



- One piece forged brass body construction
- Integral Fill Valve
- Easy to repair / replace bonnet assembly
- Integral 375 PSI relief valve
- · Heavy duty replaceable zinc hand wheel
- Liquid splash tube to prevent liquid in vapor opening
- Optional MEJ401SC self-cleaning LE fixed liquid level vent screw
- F. POL vapor outlet with shutoff

Part No.*	Fill Connecttion	Inlet	Outlet	Vent Type	Diptube Length	Relief STD PSI
MES-PVE2030BC-10.6	1-3/4" ACME	3/4" NGT		_	10.6"	375
MES-PVE2030BCSC-10.6	1-3/4" ACME	3/4" NGT		MEJ401SC	10.6"	375
MES-PVE2030BC-11.2	1-3/4" ACME	3/4" NGT		_	11.2"	375
MES-PVE2030BCSC-11.2	1-3/4" ACME	3/4" NGT	F. POL	MEJ401SC	11.2"	375
MES-PVE2030BC-11.6	1-3/4" ACME	3/4" NGT	w/ Shutoff	_	11.6"	375
MES-PVE2030BCSC-11.6	1-3/4" ACME	3/4" NGT		MEJ401SC	11.6"	375
MES-PVE2030BC-8.6	1-3/4" ACME	3/4" NGT		_	8.6"	375
MES-PVE2030BCSC-8.6	1-3/4" ACME	3/4" NGT		MEJ401SC	8.6"	375



Intended for use in vapor withdrawal service for DOT or ASME containers ranging from 420 lbs. to 100 gallons LPG capacity as fuel line shutoff valves in combination with a fill and vapor relief valve. Ideal for on-site filling without interruption of service by combining all functions into a single 1" tank opening.



MES-PVE2035AT Multi-Service Valve



- One piece forged brass body construction
- Integral Fill Valve
- Easy to repair / replace bonnet assembly
- Integral 375 PSI or 250 PSI relief valve
- Heavy duty replaceable zinc hand wheel
- 1/8" FNPT plugged test port
- Optional MEJ401SC self-cleaning LE fixed liquid level vent screw
- Liquid splash tube to prevent liquid in vapor opening
- F. POL vapor outlet with shutoff

Part No.*	Filler Connection	Inlet	Outlet	Diptube Length	Relief STD PSI	Vent Type
MES-PVE2035AT-11.2	1-3/4" ACME	1" NGT	F. POL	11.2"	375	_
MES-PVE2035ATSC-11.2	1-3/4" ACME	1" NGT	F. POL	11.2"	375	MEJ401SC
MES-PVE2035AT-11.7	1-3/4" ACME	1" NGT	F. POL	11.7"	375	_
MES-PVE2035ATSC-11.7	1-3/4" ACME	1" NGT	F. POL	11.7"	375	MEJ401SC
MES-PVE2035AT-250-11.2	1-3/4" ACME	1" NGT	F. POL	11.2"	250	_
MES-PVE2035ATSC-250-11.2	1-3/4" ACME	1" NGT	F. POL	11.2"	250	MEJ401SC
MES-PVE2035AT-250-11.7	1-3/4" ACME	1" NGT	F. POL	11.7"	250	_
MES-PVE2035ATSC-250-11.7	1-3/4" ACME	1" NGT	F. POL	11.7"	250	MEJ401SC
MES-PVE2035AT-250-12.0	1-3/4" ACME	1" NGT	F. POL	12.0"	250	_
MES-PVE2035ATSC-250-12.0	1-3/4" ACME	1" NGT	F. POL	12.0"	250	MEJ401SC



DOT FORKLIFT CYLINDER & ENGINE FUEL VALVES

Intended for vapor or liquid withdrawal service on DOT forklift or engine fuel containers. Two closing flow rates are offered - 1.5 GPM for medium to light duty vehicles and 2.6 GPM for those with greater fuel demands.

NOTE: These valves <u>do not</u> incorporate an integral pressure relief valve and are intended for use in containers that have a separate pressure relief valve to adequately handle the container's capacity. Each of these valves incorporate an excess flow valve at the tanks inlet end to prevent excessive product loss in the event of a downstream fuel line failure. For the excess flow device to perform properly the service valve must be in the full open and back seated position.

FEATURES

- · One piece forged brass body construction
- · Dual O-ring packing design
- Easy to repair / replace bonnet assembly
- · Universal bonnet assembly
- · Industry best fill flow rate
- · Factory applied thread sealant
- · Replaceable, heavy duty zinc hand wheel featuring a universal design



Part No.	Description	Excess Flow GPM
ME9101P5	3/4" MNPT X 3/8" MNPT Forklift Service Valve	1.6 GPM
ME9101P5H	3/4" MNPT X 3/8" MNPT Forklift Service Valve	2.6 GPM
ME9101H4	3/4" MNPT X 3/8" M. Flare Motor Fuel Service Valve	1.6 GPM
ME9101H6	3/4" MNPT X 3/8" M. Flare Motor Fuel Service Valve	2.6 GPM

This heavy duty designed wrench features a 1/2" drive socket extension for removing and installing motor fuel



ENGINE FUEL REMOTE FILL VALVE

Specifically designed for remote filling applications where a standard tank type filler valve is not practical. Perfectly suited for motor fuel applications or other hard to reach remote tank applications. This single check fill valve is designed to provide maximum product fill rates along with an automatic shutoff once product flow ceases.

FEATURES

_____ C

- · Single check design allows maximum product flow rate
- . Integral break away feature leaves check valve intact in the event of a vehicle roll away during filling
- Resilient bonded main valve seal
- Rear bulkhead mounting with quarter panel jam nut and lock washer
- · Single piece main valve body for maximum strength and durability



Part No. Description		Accessories
Fait NO.	Description	Cap & Lanyard
ME602-8	1-3/4" M. Acme x 1/2" M. Flare Remote Fill Valve w/ Cap & Lanyard	ME602-902



UNDERGROUND TANK CLUSTER MANIFOLD

These multi-purpose valves are designed for use on domestic ASME underground tanks that require a single opening except for a separate liquid withdrawal port.



FEATURES

- Epoxy coated ductile iron manifold
- Durable o-ring service valve packing
- Easy to repair / replace bonnet
- Supplied with 30" diptube that can be cut to length
- Standard 1/4" NPT plugged gauge port
- Optional LE vent valve available

Part No.	Container Connection	Filling Connection	Service Connection Size	Closing Flow	Gauge Flange Opening	Pressure Relief Valve Setting	Relief Valve Capacity	Fixed Liquid Level Type											
MES-PVE2098AT	2-1/2" FNPT	1-3/4" ACME	F. POL	4000 CFH	Fits "Junior"	250 PSIG	1740	MEJ400C											
MES-PVE2098ATSC	2-1/2"FNPT	1-3/4" ACME	F. POL	@ 100 PSIG	Size	250 PSIG	SCFM/air	MEJ400SC											
MES-PVE2098PT*	2-1/2" FNPT	1-3/4" ACME	F. POL	4000 CFH	Fits "Junior"	250 PSIG	1740	MEJ400C											
MES-PVE2098PTSC*	2-1/2"FNPT	1-3/4" ACME	F. POL	@ 100 PSIG	@ 100 PSIG) 100 Size	1 h	250 PSIG	SCFM/air	MEJ400SC

^{*} Includes ME460 Liquid withdrawal valve packed seperately in carton.

UNDERGROUND TANK CLUSTER VALVE REMOVAL TOOL

Universal design for convenient removal of underground tank cluster valves using a standard 3/4" drive socket wrench.

- Durable cast steel construction
- Powder coat finish for maximum corrosion protection
- 3/4" drive

Part No.	Description
MEP126	Underground Tank Cluster Valve Removal Tool






ENGINE FUEL FILLER VALVES & CONNECTIONS

The CGA 790 quick closing couplings (ME220 Series) are designed to join the carburetion fuel line to the service valve on motor fuel type applications. The Acme threads allow for quick and repeated removal and connection with minimal product loss. The ME220M connects directly to the service valve outlet, while the ME220F Series connects to the motor fuel line. Both couplings have an internal safety check assembly that opens when the two are connected together. Spring force and pressure close both checks when disconnected to provide a leak free seal. The ME220M will fit any refill adapter on the market.

The ME790 Series is designed to provide a fast and reliable connection for filling motor fuel cylinders through the 1-1/4" male Acme service valve connector.

The Moto-Seal Low Emission Connector (ME220FSN) and Filler Valve (ME790SN) are the <u>industry's leader</u> in reducing product emissions without sacrificing flow emitting less than .3 CC during disconnect. The replaceable sealing tip allows the valve to make a bottom face seal when coupled with any mating motor fuel cylinder valve connector.



- connection even under tank pressure
- Works in conjunction with all mating forklift connectors and filler valves
- ME220F series has a durable riveted valve stem, chrome plated body and wrench flats for easy installation
- ME220M has two seals—an O-ring to minimize product loss during connection and a gasket to seal the two connectors during filling operations
- Moto-Seal connector and filler offers
 - Replaceable tip for maximum service life
 - Positive seal every time with less than .3 CC product loss at disconnect
 - 3 layers of security against possible leaks or connection failures when the O-ring and flat gasket are intact on the male connector

Part No.	Moto-Seal Part No.	Inlet	Outlet	Application	Protective Brass Cap
ME220F	ME220FSN	1-1/4" Female Acme	1/4" FNPT	Fuel Line	_
ME220M	_	3/8" FNPT	1-1/4" Male Acme	Service Valve	ME220FP
ME790	ME790SN	1-1/4" Female Acme	1/4" MNPT	Filler Valve	_



ME220M



VAPOR SERVICE ENGINE FUEL VALVES & CONNECTORS

These CGA 789 quick closing couplings are designed for use with vapor service motor fuel applications. Incorporates all the same features as the standard and Moto-Seal motor fuel filler valves and connectors. The left hand Acme thread allows service on outdoor motor fuel propane equipment including lawn mowers, etc.



Part No.	Moto-Seal Part No.	Inlet	Outlet	Application	Protective Brass Cap
ME220FL	ME220FLSN	1-1/4" Female Left Hand Acme	1/4" FNPT	Fuel Line	-
ME220ML	_	3/8" FNPT	1-1/4" Male Left Hand Acme	Service Valve	ME220FLP
ME790L	ME790LSN	1-1/4" Female Left Hand Acme	1/4" MNPT	Filler Valve	_

ENGINE FUEL BULKHEADS

These bulkheads provide a stationary point for motor fuel lines to pass thru sections of sheet metal.

Part No.	Connection	Connection
MET443	3/8" Male Flare	1/4" FNPT (2 Ports)
MET444	3/4"-16 Male / 1/4" FNPT	1/4" FNPT (2 Ports)
MET445	3/4"-16 Male / 1/4" FNPT	1/4" FNPT (3 Ports)



CARBURATION FILTER & FITTINGS

The gas/air filter is used to filter foreign materials and/or particles from LP-Gas systems such as motor fuel/carburetion systems. Also designed to be used to filter air supply lines for internal and emergency shutoff valve actuator systems.



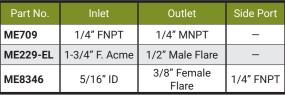
ME709

Enables the installation of a 1/4" MNPT hydrostatic relief valve in a safe, protected area. This two piece carburetion hose fitting fits all stainless steel braided LP-Gas hose with a 5/16" ID. The tank valve side has a 3/8" female flare swivel and zinc plated for maximum corrosion resistance.



Allows connection of a motor fuel service line from 1-3/4" female Acme vapor outlet.

Part No.	Inlet	Outlet	Side Port
ME709	1/4" FNPT	1/4" MNPT	_
ME229-EL	1-3/4" F. Acme	1/2" Male Flare	_
ME8346	5/16" ID	3/8" Female Flare	1/4" FNPT





ME229-EL

90° Angle

ME8346

TYPE I (QCC) QUICK FILLER COUPLING

Designed to provide a fast, reliable connection for filling cylinders with Type I (QCC) style valves. The snap on/snap off design is intended to reduce labor and repetitive motion associated with threaded type filler couplings. This easy to operate filler coupling is durable, lightweight and will withstand the harshest working conditions while reducing cylinder valve thread wear.

NOTE: A quick closing shutoff valve must be used with this coupling.







FEATURES_

- Durable glass filled nylon handle
- Easy to use snap on/snap off action for quick fill operation
- All stainless steel internal components
- · Large bore stainless steel stem for increased flow
- · Right or left hand operation
- Universal filler connection for all Type I (QCC) service valves

Part No.	Inlet	Outlet
ME796	1/4" MNPT	1-5/16" Female Acme Quick Connect

TYPE I (QCC) QUICK FILLER COUPLINGS & ADAPTERS

These full size **Type I (QCC) filler couplings** make filling DOT propane cylinders with a QCC connection quick and easy. Just a few turns allows the filler to attach and remove the coupling with minimal effort and loss of product. A longer body allows the filler coupling handle to remain outside the fixed collar of a cylinder. Can be used on a manual, electric or hydraulic system. In a manual system a shutoff valve (ME791C, ME791CJ, ME792C or ME792CJ) should be used with the filler coupling.

WARNING: It is illegal to fill a 40 pound or less DOT propane cylinder that has a standard POL connection.

Part No.	Inlet	Outlet	Handle Style	Body/Nipple Material	OAL
ME515	1/4" MNPT	1-5/16" Female Acme	Knurled	Brass/Brass	7"
ME516	1/4" MNPT	1-5/16" Female Acme	Heavy Duty Forged	Brass/Brass	6"
ME516S	1/4" MNPT	1-5/16" Female Acme	Heavy Duty Forged	Brass/Stainless Steel	6"



The Type I (QCC) thread replaces the POL connection on 40 pound or less DOT propane cylinders. Marshall Excelsior has developed numerous adapters to allow quick conversion from Type I (QCC) to different fill applications for retailers who fill both 40 pound or less and larger propane cylinders through the same line. Simply hand tighten the adapter to the Type I (QCC) filler coupling (ME515 or ME516 Series).










Part No.	Inlet Outlet		Handle Style	Converts Type 1 (QCC) Filler Coupling to
ME393	1-5/16" Male Acme/Female POL	Male Soft Nose POL	Knurled	POL Filler Coupling
ME393HD	1-5/16" Male Acme/Female POL	Male Soft Nose POL	Heavy Duty Forged	POL Filler Coupling
ME394	1-5/16" Male Acme/Female POL	1-1/4" Female Acme	Knurled	Motor Fuel Filler Coupling
ME569	1-5/16" Male Acme/Female POL	1-3/4" Female Acme	Knurled	Tank Filler Coupling



QUICK ACTING HOSE END VALVES

HIGH FLOW LOW EMISSION

These quick acting hose end valves are leading the industry in minimal product loss during disconnect without sacrificing flow. They have instant full-on flow with the added protection of a quick closing, self-locking handle to prevent accidental opening of the valve during handling or storage. They are designed to be used at the end of a filling hose on dispensing systems equipped for filling containers with QCC Type I OPD or F. POL type valves.



- All stainless steel internal component construction
- Molded then retained and captured for field repair-ability on valve main seal
- Vents less than .04 cc for minimal loss of product at disconnect
- Self-locking toggle handle prevents accidental valve opening
- Toggle handle and stem assembly rotate 360° for maximum ergonomic flexibility and comfort
- Available in Male POL and Female Type I / QCC fill connections
- Type I F. QCC features composite quick connect option for easy on/off and reduced repetitive motion



MADE IN USA

	1/2" High	n Flow Low E	mission Q	uick Acting Ho	se End Valves			
Part No.	Description	Inlet	Outlet	Propane Flow @ 10 PSIG Pressure Differential	Propane Flow @ 30 PSIG Pressure Differential	Handle Style	Handle Material	Accessories
ME777-4	Male SN POL Filler Valve with thread cap	1/2" FNPT	M. POL	5.2	10.4	Spin on	Brass	ME777-129 thread cap
ME778-4	Female QCC (Type I) Filler Valve	1/2" FNPT	F. QCC	5.2	10.4	·	Brass	_
ME779-4	Heavy Duty Female QCC Quick Connect Filler Valve	1/2" FNPT	F. QCC	5.2	10.4	Quick	Aluminum	-
ME779N-4	Female QCC Quick Connect Filler Valve	1/2" FNPT	F. QCC	5.2	10.4	Connect	Composite	-
	3/4" High	Flow Low E	mission Q	uick Acting Ho	se End Valves			
Part No.	Description	Inlet	Outlet	Propane Flow @ 10 PSIG Pressure Differential	Propane Flow @ 30 PSIG Pressure Differential	Handle Style	Handle Material	Accessories
ME777-6	Male SN POL Filler Valve with thread cap	3/4" FNPT	M. POL	5.2	10.4	Spin on	Brass	ME777-129 ME850SS-6
ME778-6	Female QCC (Type I) Filler Valve	3/4" FNPT	F. QCC	5.2	10.4		Brass	
ME779-6	Heavy DutyFemale QCC Quick Connect Filler Valve	3/4" FNPT	F. QCC	5.2	10.4	Quick	Aluminum	ME850SS-6 Swivel
ME779N-6	Female QCC Quick Connect Filler Valve	3/4" FNPT	F. QCC	5.2	10.4	Connect	Composite	

POL FILLER COUPLINGS & ADAPTERS

These POL filler couplings make filling DOT propane cylinders with a POL connection quick and easy. A few turns allow the soft nose POL to seal and unseal from the mating POL connection with minimal effort and loss of product. The long body models allow the filler coupling handle to remain outside the fixed collar of the cylinder. Can be used on manual, electric or hydraulic system. In a manual system a shutoff valve (ME791C, ME791CJ, ME792C or ME792CJ) should be used with the filler coupling.



These adapters allow for quick conversion from a POL connection to various filling applications for retailers who fill multiple cylinder types through the same Type I (QCC) connection. Simply hand tighten the adapter to the POL filler connection (ME388 or ME390 Series).

The ME393-2 allows for quick conversion from M. QCC (ME516) or F. POL (ME390) Fill Adapter to a Male Type II / Quick Fill Connector.



Part No.	Inlet	Outlet	Handle Style	Converts POL Filler Coupling to
ME392	Female POL	1-5/16" Female Acme	Knurled	Type I (QCC) Filler Coupling
ME393-2	Female POL	1-5/16" Male Acme	-	Male Type II / Quick Fill Connector
ME394	1-5/16" Male Acme/Female POL	1-1/4" Female Acme	Knurled	Motor Fuel Filler Coupling
ME568	Female POL	1-3/4" Female Acme	Knurled	Tank Filler Coupling

^{*} Replacement M. QCC/F. POL gasket - Part No. MEW3

CYLINDER VALVE WRENCHES

Designed to remove or install Type I (QCC)/OPD cylinder valves or POL service valves without damage to the valve base.



Part No.	Thread	Style	
MEP121 Male POL		POL	
MEP122	1-5/16" Female Acme	Type I (QCC)/ OPD	





QUICK ACTING TOGGLE VALVES

Designed for use primarily on cylinder filling operations and industrial applications where quick and precise on/ off operation is necessary. Note: This valve flows in one direction. Installing the valve in the opposite direction of the arrow may cause the valve to not close properly and/or pump pressure may open the valve.

FEATURES

- · Positive shutoff
- · Corrosion resistant brass construction
- One hand operation
- Optional factory installed vent valve for safe release of captured product





Part	No.			Factory
Non- Locking	Locking	Inlet	Outlet	Installed Vent Valve
ME791C	ME792C	1/2" FNPT	1/4" FNPT	No
ME791CJ	ME792CJ	1/2" FNPT	1/4" FNPT	Yes
ME791D	ME792D	1/2" FNPT	1/2" FNPT	No
ME791DJ	ME792DJ	1/2" FNPT	1/2" FNPT	Yes





LIQUID METHANOL INJECTOR

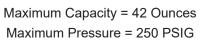
This gravity fed methanol injector provides a fast and efficient method to inject methanol into stationary ASME containers to help prevent condensation from freezing in the propane system.

WARNING: Never attempt to refill injector with methanol while connected to a propane container. In order for the tank and methanol injector vapor equalization to occur, no more than 42 ounces of methanol can be contained within the methanol injector.

FEATURES

- · Spark resistant brass connectors and valve
- Durable steel construction body
- Automotive grade powder coat finish for maximum corrosion resistance
- For use with all multi-valve applications or where vapor recovery systems are in place





Part No.	Vapor Connection	Description
MEP700	1-1/4" Female Acme	Assembly
MEP700-01		Body Only



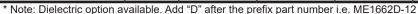
COPPER PIGTAILS & HOGTAILS

These pigtail and hogtail assemblies come with two brass connectors brazed onto a heavy wall annealed copper tube with a 250 psig pressure rating. The 1/4" and 3/8" tube have a pull test rating of 500 and 750 pounds respectively. UL LISTED and tested in accordance with UL 569.

Different applications require specific pigtail and hogtail assemblies. Special attention is required when ordering to ensure the proper assembly is purchased for the intended application. Marshall Excelsior recommends every new installation or replacement regulator have a new pigtail installed.

*ME1600D Series Dielectric pigtails/ hogtails are intended to isolate metallic piping from sources of electrical current and to help prevent galvanic corrosion when used on underground containers. The ME1600D dielectric pigtail/ hogtail would typically be installed at the ASME tank directly upstream of the first stage regulator prior to underground piping, isolating the underground metallic piping from electric current.

			Part	No.	
Description	Approx.	1/4" Tu	ube OD	3/8" Tu	ube OD
	Length	Long Nip ple	Short Nipple	Long Nipple	Short Nipple
	6	-	ME1664-06	ME1680L-06	ME1680-06
	12	ME1662-12*	ME1664-12*	ME1680L-12*	ME1680-12*
Male Hard Nose POL x	20	ME1662-20*	ME1664-20*	ME1680L-20*	ME1680-20*
Male Hard Nose POL, 7/8" Nut	30	ME1662-30	ME1664-30	ME1680L-30	ME1680-30
	36	ME1662-36	ME1664-36	ME1680L-36	ME1680-36
	48	ME1662-48	ME1664-48	ME1680L-48	ME1680-48
	20	ME1660-20	_	_	ME1680HD-20
Male Hard Nose POL x	30	ME1660-30	-	-	-
Male Hard Nose POL, 1-1/8" Nut	36	ME1660-36	_	_	_
	48	ME1660-48	-	-	-
	15	_	ME1665-15	-	-
1/4" Male Inverted Flare	20	ME1663-20	ME1665-20	-	-
x Male Hard Nose POL,	30	ME1663-30	ME1665-30	_	_
7/8" Nut	36	ME1663-36	ME1665-36	-	-
	48	ME1663-48	ME1665-48	-	-
	20	ME1661-20	-	-	-
1/4" Male Inverted Flare	30	ME1661-30	_	-	-
x Male Hard Nose POL,	36	ME1661-36	-	-	-
1-1/8" Nut	40	ME1661-40	_	-	-
	48	ME1661-48	-	-	-
	6	ME1679-06	ME1669-06	-	ME1689-06
	12	ME1679-12*	ME1669-12*	ME1689L-12	ME1689-12
1/4" MNPT x	18	ME1679-18	ME1669-18	-	-
Male Hard Nose POL,	20	ME1679-20*	ME1669-20*	ME1689L-20	ME1689-20
7/8" Nut	30	ME1679-30	ME1669-30	ME1689L-30	ME1689-30
	36	ME1679-36	ME1669-36	-	ME1689-36
	48	ME1679-48	ME1669-48	_	ME1689-48
1/4" MNPT x	20	ME1679HD-20	-	-	-
Male Hard Nose POL, 1-1/8" Nut	48	ME1679HD-48	_	_	_
1/2" MNPT x	12	-	-	ME1684L-12	ME1684-12
Male Hard Nose POL, 7/8" Nut	20	_	_	ME1684L-20	ME1684-20









1/4" Inverted Flare



1/4" MNPT



Male Hard Nose POL, 7/8" Nut




Dielectric version





BENT COPPER PIGTAILS & HOGTAILS



Part No.	Approximate 1/4" Tube OD Short Nipple		3/8" Tube OD Short Nipple			
	Lengui	90°	90°	270° Right	360°	
Male Hard Nose POL x Male Hard Nose POL, 7/8" Nut	12	_	ME1680-12B90	ME1680-12B270R	ME1680-12B360	
1/4" MNPT x	5	ME1669-5B90	ME1689-5B90	-	_	
Male Hard Nose POL, 7/8" Nut	6	ME1669-6B90	ME1689-6B90	_	_	

THERMOPLASTIC HOSES - 3/8" HOSE ID

Flexible thermoplastic UL and CGA approved hose. These hoses are rated up to 350 psig working pressure with a 400 pound pull test rating. Each hose comes with two ends and fully crimped brass ferrules.

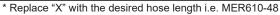


MNPT



3/8" Female Swivel

Part No. 3/8" Hose ID	Approximate Lengths "X"*	Connection	Connection	
MER610-"X"**	24, 30, 36, 48, 60, 120, 144, 240	3/8" MNPT	3/8" Female Flare Swivel	
MER611-"X"**	24, 30, 36, 40, 48, 60	1/2" Female Flare Swivel	3/8" MNPT	
MER613-"X"**	18, 24, 30, 36, 48, 60, 72, 120, 144, 180, 240, 300	3/8" Female Flare Swivel	3/8" Female Flare Swivel	



^{**} cULus Listed for lengths up to 60"



HIGH FLOW THERMOPLASTIC HOSES - 1/4" HOSE ID

Part No. 1/4" Hose ID	Approximate Length "X"*	Connection	Connection
MER409-"X"	15, 20, 24, 36, 60	Male Hard Nose POL, 7/8" Nut	Male Hard Nose POL, 7/8" Nut
MER428-"X"	60, 120	Female QCC, Type I Connection	Male QCC, Type I Connection with Female POL
MER412-"X"**	20	.9 GPM Excess Flow Male Hard Nose POL, 7/8" Nut	.9 GPM Excess Flow Male Hard Nose POL, 7/8" Nut
MER425-"X"**	12, 15, 18, 20, 24, 30, 36, 48, 60	Female QCC, Type I Connection	1/4" Male Inverted Flare
MER427-"X"	20	Female QCC, Type I Connection	3/8" Female Flare Swivel
MER403-"X"**	12, 15, 18, 20, 24, 30, 36, 48, 60, 72, 120, 240	Male Hard Nose POL, 7/8" Nut	1/4" Male Inverted Flare
MER401-"X"**	12, 15, 18, 20, 24, 30, 36, 48, 60	.9 GPM Excess Flow Male POL, 7/8" Nut	1/4" Male Inverted Flare
MER423-"X"	15, 20, 24, 30, 36	.9 GPM Excess Flow Male Soft Nose POL, Plastic Handwheel	1/4" Male Inverted Flare
MER404-"X"	15, 18, 20, 24, 36	#60 Orifice Hole Male Soft Nose POL, Plastic Handwheel	1/4" Male Inverted Flare
MER404AR-"X"	18, 24, 36	#60 Orifice Hole Male Soft Nose POL, Brass Round Handwheel	1/4" Male Inverted Flare
MER406AR-"X"	12, 24, 36, 48, 60	Male Soft Nose POL, Brass Round Handwheel	1/4" MNPT
MER405-"X"	12, 15, 18, 20, 24, 30, 36, 48, 60	.9 GPM Excess Flow Male POL, 7/8" Nut	1/4" MNPT
MER414-"X"	10, 14, 120	1/4" MNPT	1/4" MNPT
MER422-"X"	6, 240	1/4" Female Flare Swivel	1/4" MNPT
MER434-"X"	36, 50	3/8" Female Flare Swivel	1/4" MNPT
MER429-"X"	60,120	Red Female QCC, Type I Connection	Male QCC, Type I Connection with Female POL
MER426-"X"	12, 15, 20, 24, 36, 60	Female QCC, Type I Connection	1/4" MNPT
MER410-"X"**	10, 12, 20, 24, 30, 36, 48, 60, 72, 120, 144, 180	3/8" MNPT	3/8" Female Flare Swivel
MER413-"X"**	24, 36, 48, 60, 72, 96, 120, 144, 180	3/8" Female Flare Swivel	3/8" Female Flare Swivel
MER408-"X"	12, 36, 60, 72, 144, 288	9/16"-18 Female Left Hand Swivel	9/16"-18 Female Left Hand Swivel
MER407-"X"	24, 36, 48, 60, 72, 120, 144	#60 Orifice Hole Male Soft Nose POL, Plastic Handwheel	1"-20 Male Swivel
MER421-"X"	24, 48, 60, 72, 144	1"-20 Female Swivel	1"-20 Male Swivel

^{*} Replace "X" with the desired hose length i.e. MER409-24









1/4" Male Inverted Flare



MNPT



9/16"-18 Female LH



3/8" Female Swivel







^{**} cULus Listed for lengths up to 60"

HIGH FLOW THERMOPLASTIC HOSES - 1/4" HOSE ID

for HIGH CAPACITY REGULATORS

The High Flow Series Hoses are specifically designed to meet the high demands of today's motorhomes, trailers and on demand water heaters.

Our new High Flow Type I 400,000 BTU (red nut) hoses are designed for those applications that require more than 200,000 BTU's. The new High Flow hoses are designed with both excess flow and thermal link safety features, just like the green nut Type I connector.

FEATURES

- 400,000 BTU capacity
- · Excess flow safety shut-off
- RVIA and NFPA 1192 Compliant
- Brass ferrules
- 1/4" ID High pressure thermoplastic hose
- 1/4" Inv. Flare and 1/4" MPT connection offered
- 100% Leak tested
- 350 PSIG working pressure



Part No.	Approximate Lenght "X" *	Connection	Connection	Available Packaged**
MER425H-"X"	12, 15, 18, 24	Female QCC, Type I Connection	1/4" Male Inverted Flare	Yes
MER426H-"X"	15, 20	Female QCC, Type I Connection	1/4" MNPT	Yes

^{*} Replace "X" with the desired hose lengh i.e. MER425H-15

STAINLESS STEEL BRAIDED HOSES

MEC Stainless Steel braided hoses are for connecting propane cylinders to the propane regulator. The Stainless Steel braid provides added protection to the hose along with the safety features of thermal protection in case of fire and excess flow protection in case of broken gas line. Female QCC, Type I connection x 1/4" inverted male flare.

NOTE: MEC green Type I Nut for use on RV application ONLY. (200,000 BTU/H)

MEC red Type I NUT approved for RV applications. (400,000 BTU/H)

FEATURES

- Capacity: Standard 200,000 BTU/H High Flow - 400,000 BTU/H
- · Excess Flow Safety Shut-Off
- RVIA and NFPA 1192 Compliant
- Brass Ferrules
- 1/4" Inv. Flare and 1/4" MPT connection offered
- 100% Leak Tested
- 350 PSIG Working Pressure
- UL Recognized Components





Part No.	Approximate Lenght "X" *	Description		
MER425SS-"X" 15, 24, 36		Standard QCC w/ Braided SS Hose		
MER425HSS-"X"	15,24	High Capacity QCC w/ Braided SS Hose		

^{*} Replace "X" with the desired hose lengh i.e. MER425SS-15



FLOW-LONGER / FLOW-LONGER PLUS HOSE KITS

The Flow-Longer Propane Kits are designed to connect small, portable appliances, normally fueled by disposable LP-Gas cylinders, to the existing LP-Gas fuel supply of a recreational vehicle, cottage, backyard patio, etc. without interrupting the supply of regulated fuel to the system. Flow-Longer eliminates the need to purchase an extra LP-Gas cylinder or several small, disposable type cylinders.

MER470 FLOW-LONGER PROPANE KIT INCLUDES

- Brass tee connection (ME415) .9 GPM excess flow male hard nose POL x female POL x 1"-20 male
- 12 foot hose (MER421-144) 1"-20 male x 1"-20 female

MER471 FLOW-LONGER PLUS PROPANE KIT INCLUDES

- Brass elbow connection (ME423) .9 GPM excess flow male hard nose POL x 1-5/16" male Acme/female POL with quick closing poppet x 1"-20 female
- 12 foot hose (MER421-144) 1"-20 male x 1"-20 female



MER471

STAY-LONGER / STAY-LONGER PLUS HOSE KITS

The Stay-Longer Propane Kits are designed to give you new flexibility on how you use your LP-Gas. You can stay longer by hooking up auxiliary LP-Gas cylinders, or you can tap into the RV's LP-Gas system to fuel portable high-pressure appliances.

MER472 STAY-LONGER PROPANE KIT INCLUDES

- Brass tee connection (ME420) .9 GPM excess flow male hard nose POL x female POL x 1"-20 male x 1/4" female inverted flare
- 5 foot hose (MER401-60) .9 GPM excess flow male POL x 1/4" male inverted flare

MER473 STAY-LONGER PLUS PROPANE KIT INCLUDES

- Brass tee connection (ME420) .9 GPM excess flow male hard nose POL x female POL x 1"-20 male x 1/4" female inverted flare
- 5 foot hose (MER401-60) .9 GPM excess flow male hard nose POL x 1/4" male inverted flare
- 12 foot hose (MER421-144) 1"-20 male x 1"-20 female



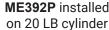
All kits include installation instructions and a convenient reusable box for storage.

NOTE: The tee fitting <u>must</u> be installed <u>between</u> the vapor withdrawal valve on your LP-Gas container and the pressure regulator. This properly places the tee fitting in the <u>high pressure</u> portion of the LP-Gas system. Gas connections to the tee fitting are not designed for movement or rotation after installation. Flexing, twisting, or vibration should be avoided.



TYPE I (QCC) / OPD VALVE CAP

Designed to protect the 1-5/16" male Acme threads on Type I (QCC) or OPD type cylinder valves. Using a cap will reduce the likelihood of inadvertent damage to the valve's threads, shutoff mechanisms and sealing surfaces during storage or refurbishment.











TYPE I (QCC) CONNECTORS

The Type I (QCC) connectors (ME517, ME518 and ME519 Series) are designed with a built-in excess flow feature and a positive shutoff that will not allow gas to flow until the connector is fully engaged. In case of a fire the built-in thermal protection on the QCC connector melts allowing the nipple to disengage from the tank connection and stop the flow of propane. These QCC connectors also provide a positive back check seal at disconnect to eliminate the propane in the hose from being released into the atmosphere.

To connect a Type I (QCC) connector to a cylinder, close the cylinder valve and the control valves to all connected appliances. Hand tighten the QCC onto the cylinder and <u>slowly</u> open the cylinder valve. If the valve is opened too quickly, the excess flow device will be activated closing the flow of propane to the appliance. If the excess flow device is activated, close appliance control valves and wait 60 seconds to allow pressure in the line to equalize. Additional equalization time may be needed depending on the length of the hose. Turn on appliances by following the manufacturer's suggested lighting procedures.

NOTE: The Type I (QCC) thread replaces the POL connection on 40 pound or less DOT propane cylinders.



		art No. Outlet		Inlet	Flow Capacity	Handwheel Color	Thermal Protection
1/4" MNPT	1/4" Hose Barb	3/8" Hose Barb	8.5 mm Hose Barb			COIOI	Protection
ME517	ME517-25H	ME517-38H	-	1-5/16" Female Acme	50 SCFH Air/100,000 BTUH	Black	Yes
ME518	ME518-25H	ME518-38H	ME518-8.5H	1-5/16" Female Acme	100 SCFH Air/200,000 BTUH	Green	Yes
ME519	ME519-25H	ME519-38H	-	1-5/16" Female Acme	200 SCFH Air/400,000 BTUH	Red	Yes

U.S. PATENT #6,895,952



Part No.	Inlet	Flow Capacity	Handwheel Color	Thermal Protection	Description
ME517EV	1-5/16" Female Acme	Full Flow	Black	Yes	Evacuation Coupling



GAS BOX™ CONVENIENCE OUTLET

Designed to <u>eliminate</u> the need for a 20 LB cylinder or modifications generally needed to plumb an outdoor appliance to a DOT or ASME stationary tank. The Gas Box™ utilizes the standard LP-Gas outdoor appliance regulator and connector. Simply hard plumb a gas line from the first stage regulator into the Gas Box™. Then thread the standard Type I (QCC) or POL connector onto the Gas Box™, turn on the shutoff valve and enjoy continuous LP-Gas flow. Both models provide full capacity operation at 10 psig or higher inlet pressures for all outdoor appliances without modifications.

The Gas Box™ is an easy way to guarantee <u>increased propane sales</u>. It eliminates the need for 20 pound cylinders, allowing the customer to purchase any appliance without modifications.

FEATURES

- Universal Type I (QCC) / female POL outlet connection
- Primary shutoff valve for each outlet connection
- · Secondary safety shutoff poppet at each outlet for zero discharge at disconnect
- For use with 10-250 psig inlet pressure
- · Universal mounting hardware
- · Hinged cover with latching mechanism
- · Weather resistant high density polyethylene case

PATENT #9,249,974

Part No. Color		Inlet ()utlet		No. of Outlets	Accessories	
Black	Gray	lvory				
ME951BLK	ME951GRY	ME951IVY	1/2" FNPT	1-5/16" Male Acme/Female POL	Single	MER428-60 = 60" Extension Hose MER428-120 = 120" Extension Hose (Male QCC/Female POL x Female
ME952BLK	ME952GRY	ME952IVY	1/2" FNPT	1-5/16" Male Acme/Female POL	Dual	QCC) MER429-60 = 60" Extension Hose MER429-120 = 120" Extension Hose (Male QCC/Female POL x Red Female QCC-400,000 BTU/H)

FLOW RATE / CAPACITY SPECIFICATIONS

Model ME951 - Single outlet *

- 750,000 BTU/HR 100 psig inlet pressure / Outlet regulated @ 9.5 – 13 in. W.C. (11" nom.)
- 450,000 BTU/HR 10 psig inlet pressure / Outlet regulated @ 9.5 13 in. W.C. (11" nom.)

Model ME952 - Dual outlet *

One outlet closed

- 750,000 BTU/HR 100 psig inlet pressure / Outlet regulated @ 9.5 13 in. W.C. (11" nom.)
- 450,000 BTU/HR 10 psig inlet pressure / Outlet regulated @ 9.5 13 in. W.C. (11" nom.)

Both outlets open (at each outlet)

- 750,000 BTU/HR 100 psig inlet pressure / Outlet regulated @ 9.5 – 13 in. W.C. (11" nom.)
- 325,000 BTU/HR 10 psig inlet pressure / Outlet regulated @ 9.5 13 in. W.C. (11" nom.)

*These are average capacities and may change slightly due to pressure drop depending on individual installation conditions and length of gas supply runs for the service line. The BTU capacities shown will be further reduced by the flow limiting device in the female type I connection provided with the appliance being attached to the gas box.





TYPE I (QCC) INSTALLATION ADAPTERS

Designed to provide a safe permanent outlet when installed into the household LP-Gas system. This permanent outlet eliminates the need for smaller containers when operating outdoor LP-Gas equipment. It is recommended that a shutoff valve be installed upstream from the adapter inlet to facilitate future servicing.

NOTE: To use the female POL on the ME393 series, simply remove the internal gasket. The gasket must be in place to use the Type I (QCC) connection.

FEATURES

- Can be used with both Type I (QCC) and male POL connections
- ME398 and ME399 include an internal shutoff valve which provides a leak free means for outdoor equipment to be safely connected and disconnected wothout shutting down the entire system







ME393-1

Part No.	Inlet	Outlet	Shutoff Device
ME393-1	1/4" FNPT	1-5/16" Male Acme/Female POL	-
ME393EX	1/4" FNPT	1-5/16" Male Acme/Female POL	.9 GPM Excess Flow*
ME393EX1.8	1/4" FNPT	1-5/16" Male Acme/Female POL	1.8 GPM Excess Flow*
ME398	Male Soft Nose POL	1-5/16" Male Acme/Female POL	Quick Closing
ME399	1/4" MNPT	1-5/16" Male Acme/Female POL	Quick Closing

ME398



^{*} An excess flow device does not provide a 100% shutoff, a small amount of propane may leak if disconnected

LOW PRESSURE QUICK DISCONNECT COUPLINGS

Designed to provide convenient quick connect and disconnect for low pressure gas appliances with 100% positive gas shut off at female coupler end of the connection. Maximum operating pressure 1/2 PSIG.

FEATURES

- Convenient wrench flats for securing connection points
- One piece coupler body
- Approved for all low pressure gas applications
- Durable all brass construction
- For indoor & outdoor applications





Part No.*	Description
ME-GMC4	Quick Disconnect Assy - 1/4" FNPT x 1/4" MNPT Nipple
ME-GMCL-4	1/4" Quick Disconnect Ball Valve Coupler - 1/4" FNPT w/ Dust Cap
ME-GMC4-02	1/4" Quick Disconnect Nipple x 1/4" MNPT Adapter
ME-GMC4-03 1/4" Quick Disconnect Nipple x 1/4" Hose Barb Adapter	
ME-GMC6	3/8" Quick Disconnect Assy - 3/8" FNPT Coupler x 3/8" FNPT Nipple
ME-RVSDC-4	Replacement Dust Cap - 1/4" QD Coupler w/ Lanyard



ME-GMC4



MALE POL X 1/4" MNPT

	Part No.	,		
Male Hard Nose POL	Male Hard Nose POL 90° Angle	Male Soft Nose POL	Connection	Male POL Description
ME318	ME345	ME1629	1/4" MNPT	7/8" Nut
ME322	_	_	1/4" MNPT	7/8" Nut, 3-1/2" OAL
_	_	ME1654	1/4" MNPT	Plastic Handwheel
_	_	ME1654AR	1/4" MNPT	Round Handwheel
ME319	ME348	-	1/4" MNPT	1-1/8" Nut
ME1690 ME1690P	-	ME1641	1/4" MNPT	.9 GPM Excess Flow, 7/8" Nut
-	-	ME1653	1/4" MNPT	.9 GPM Excess Flow, Plastic Handwheel
_	-	ME1653AR	1/4" MNPT	.9 GPM Excess Flow, Round Hand- wheel
ME1692		_	1/4" MNPT	.9 GPM Excess Flow, 1-1/8" Nut
ME1690-EX18	_	ME1641EX18	1/4" MNPT	1.8 GPM Excess Flow, 7/8" Nut
_	-	ME1638	1/4" MNPT	#60 Orifice Hole, 7/8" Nut



MALE POL X HOSE BARBS

Pa	art No.	Hose I.D.		
Male Hard Nose POL	Male Soft Nose POL		Male POL Description	
ME5930	ME1656-78N	1/4"	7/8" Nut	
ME5931-78N	ME5931-78SN	3/8"	7/8" Nut	
ME5930-118N	ME1656-118N	1/4"	1-1/8" Nut	
ME5931	ME5931-SN	3/8"	1-1/8" Nut	
_	ME1656	1/4"	Plastic Handwheel	
_	ME1656AR	1/4"	Round Handwheel	
ME1683	ME1655-78N	1/4"	.9 GPM Excess Flow, 7/8" Nut	
ME5931EX-78N	ME5931SNEX-78N	3/8"	.9 GPM Excess Flow, 7/8" Nut	
ME1684	_	1/4"	.9 GPM Excess Flow, 1-1/8" Nut	
_	ME1655	1/4"	.9 GPM Excess Flow, Plastic Handwheel	
_	ME1655AR	1/4"	.9 GPM Excess Flow, Round Handwheel	
-	ME1655EX18-78N	1/4"	1.8 GPM Excess Flow, 7/8" Nut	
_	ME1657	1/4"	#60 Orifice Hole, 7/8" Nut	





SINGLE PIECE POL ADAPTERS

	POL x MNPT			
Part No.	POL Connection	Excess Flow	MNPT	
ME284	Female	_	1/4"	
ME285	Female	-	3/8"	
ME286	Female	-	1/2"	
ME287	Female	_	3/4"	
ME352	Male Hard Nose	_	3/8"	
ME354	Male Hard Nose	-	1/2"	
ME354EX9	Male Hard Nose	.9 GPM	1/2"	
ME354EX18	Male Hard Nose	1.8 GPM	1/2"	

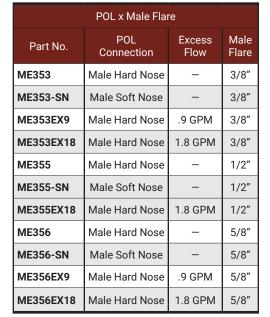


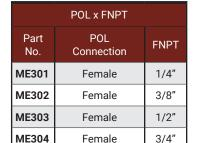




ME353EX18

ME353





Male Hard Nose

Male Hard Nose

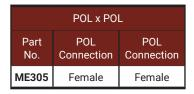
1/4"

1/2"

ME351

ME357









WARNING: An excess flow valve will not activate if there is a break or leak downstream of the valve that does not equal or exceed the closing flow of the valve or if the excess flow valve installed exceeds the flow capacity of the system. See the Excess Flow Warning page for more information regarding the use of excess flow devices.

POL CAP & PLUGS

	Part No.	Style	
Brass			Plastic
Body Only	Body With Chain	Body Only	
ME1691	ME1691-1	ME970P	Male Hard Nose POL Plug
ME1699	-	-	Female POL Cap





SAFE-T-LOCKS

Designed to prevent tampering, product theft and/or accidental discharge of product. This product is perfect for any size tank valve with a POL connection or 1-3/4" Acme connection or gas plumbing, such as a riser.

To install, securely screw the plug or cap to the valving or plumbing using the appropriate wrench. Snap locking mechanism into place over plug or cap. Locking mechanism will cover the installation hex or knurl and swivel freely until key is inserted and the lock is removed.

FEATURES

- All brass body construction for maximum durability
- Locking mechanism and key features durable chrome plating
- Locking mechanism swivels 360° when installed to prevent tampering or removal
- Locking mechanism cannot be removed without key
- Universal key for all sizes and styles

Part No.	Thread	Packaging	Additional Keys
ME530	Male Soft Nose POL	12 Plugs & Locks, 1 Key	ME530-03
ME530PL	Male Soft Nose POL	12 Caps & Locks, 1 Key	ME530-03





ME530PL SERIES (padlock not included)

POL THREAD CLEAN OUT TOOL

Designed for use with any female POL thread or valve inlet opening. Allows operator to safely remove debris and other foreign material from female .880-14 NGO left hand threads (female POL) without damaging threads. Simply thread clean out tool into female POL threads using handwheel until the tool reaches the final thread. Reverse and remove tool carefully. Reverse tool and use attached 7/8" diameter bottle brush to perform final clean out operation. Blow out any remaining debris by using a compressed air line.

FEATURES

- Constructed from hardened tool steel and plated for maximum product life
- Four clearance flutes to allow debris to be channeled away from threads
- Convenient 7/8" diameter wire brush for final clean out



WARNING: The POL thread clean out tool is strictly intended for use as a cleaning device and in no way should be used as a gauge to determine the usability of the thread. (Always refer to NFPA 58 and follow the appropriate guidelines prior to installing LP-Gas lines)



TEE CHECK MANIFOLDS

These manifolds are designed to connect two cylinders. The check keeps the two tanks equalized and allows each tank to be changed without disrupting the flow of propane to appliances or dispensing large amounts of LP-Gas into the atmosphere from the other tank. When changing out a tank, simply close the tank valve and disconnect. The check will automatically move to the closed tank valve side to seal off the inlet of that tank allowing minimal LP-Gas discharge into the atmosphere. Primary uses are for mobile homes, single appliances, recreational vehicles or summer cottages.

The manual changeover works the same as the check except it requires the consumer to manually close the manifold valve on the side of the tank being changed over.

Part No.	Inlets	Outlet	Nut Size
ME1701A	Female POL	Male Hard Nose POL	7/8"
ME1702A	Female POL	Male Hard Nose POL	1-1/8"
ME1705A	Female POL	1/4" MNPT	ı
ME1700A	1/4" Female Inverted Flare	1/4" MNPT	_
MEP456A*	1/4" Female Inverted Flare	1/4" MNPT	_

ME1701A

ME1705A

ME1700A

ME1700A

MULTIPLE CYLINDER TEE BLOCK MANIFOLDS

These manifolds are designed to connect multiple cylinders to automatic changeover regulators. These manifolds have no check and are primarily for systems requiring more than one cylinder to be in operation at a time. The appropriate pigtail must be used to connect the manifold inlet to the service cylinder valve.

Part No.	Inlets	Outlet	Nut Size
ME1701	Female POL	1/4" FNPT	_
ME1701B	Female POL	Male Hard Nose POL	7/8"
ME1702B	Female POL	Male Hard Nose POL	1-1/8"
ME1701B-SN	Female POL	Male Soft Nose POL	7/8"
ME1701X	Female POL	L Male .9 GPM Excess Flow Hard Nose POL	
ME1701B-X-SN	Female POL	POL Male .9 GPM Excess Flow Soft Nose POL	
ME1704B	Female POL	. Female POL 1-	
ME1700B	1/4" Female Inverted Flare	1 1/4" MNPI I	
ME-T9-444	1/4" FNPT	Γ 1/4" MNPT	





^{*} Manual Change Over

CAMPING TEES



Part No.	Inlet	Auxiliary Inlet	Outlet	Outlet
ME412	1-5/16" Female Acme	-	1"-20 Male	1"-20 Male
ME413	#60 Male Soft Nose POL with Round Brass Handwheel	-	1"-20 Male	1"-20 Male
ME414	1"-20 Female	_	1"-20 Male	1"-20 Male
ME415	.9 GPM Excess Flow Male Hard Nose POL	-	Female POL	1"-20 Male
ME416	.9 GPM Excess Flow Male Hard Nose POL with Plastic Handwheel	-	Female POL	Female POL
ME418	1-5/16" Female Acme	-	1-5/16" Male Acme/Female POL with Quick Closing Poppet	1"-20 Male
ME420	.9 GPM Excess Flow Male Hard Nose POL	1/4" Female Inverted Flare with Check	Female POL	1"-20 Male
ME421	.9 GPM Excess Flow Male Hard Nose POL	-	1-5/16" Male Acme/Female POL with Quick Closing Poppet	1"-20 Male
ME422	1-5/16" Female Acme	1/4" Female Inverted Flare	1-5/16" Male Acme/Female POL with Quick Closing Poppet	1"-20 Male
ME424	.9 GPM Excess Flow Male Hard Nose POL	1/4" Female Inverted Flare with Check	1-5/16" Male Acme/Female POL with Quick Closing Poppet	1"-20 Male
ME425	.9 GPM Excess Flow Male Soft Nose POL	1/4" Female Inverted Flare with Check	1-5/16" Male Acme/Female POL with Quick Closing Poppet	1"-20 Male



CAMPING ELBOWS & ASSEMBLIES



Part No.	Inlet	Outlet	Outlet
ME423	.9 GPM Excess Flow Male Hard Nose POL	1-5/16" Male Acme/Female POL with Quick Closing Pop- pet	1"-20 Male
ME474	1-5/6" Female Acme	1"-20 Male	_
ME475	#60 Male Soft Nose POL with Plastic Handwheel	1"-20 Male	_
ME475AR	#60 Male Soft Nose POL with Round Brass Handwheel	1"-20 Male	-
ME475B	#60 Male Soft Nose POL	1"-20 Male	_
ME477	.9 GPM Excess Flow Male Hard Nose POL with Plastic Handwheel	1"-20 Male	_
ME481	1"-20 Female	1-5/16" Male Acme/Female POL with Quick Closing Pop- pet	-
ME497	Male Soft Nose POL with Plastic Handwheel	1"-20 Male	_
ME497AR	Male Soft Nose POL with Round Brass Handwheel	1"-20 Male	_





CAMPING FITTINGS























Part No.	Inlet	Outlet
ME417	1/4" MNPT	1"-20 Male with Check & O-ring
ME483	1"-20 Female Cap with Strap	-
ME484	1"-20 Female	1/4" Hose Barb
ME485	1"-20 Female	1/4" FNPT
ME487	1"-20 Female	Female POL
ME488	1"-20 Female	1/4" MNPT
ME491	3/8" Male Flare	1"-20 Male with Check & O-ring
ME492	1/4" FNPT	1"-20 Male - No Check
ME493	9/16"-18 Male Left Hand	1"-20 Male with Check & O-ring
ME494	9/16"-18 Male Left Hand	1"-20 Male - No Check
ME496	1/4" Hose Barb	1"-20 Male Swivel with Valve Stem & O-ring



LAST CHANCE ADAPTERS

Designed to provide a quick way to change from a 20 pound cylinder to a 1 pound disposable cylinder. Can be used to connect a small 1 pound disposable cylinder to a gas grill or other appliance.

NOTE: To use the female POL on the ME480 series, simply remove the internal gasket. The gasket must be in place to use the Type I (QCC) connection (reference pg. 183).







Part No.	Inlet	Outlet	Description
ME480	1"-20 Female	1-5/16" Male Acme/Female POL	Full Flow
ME480EX	1"-20 Female	1-5/16" Male Acme/Female POL	.9 GPM Excess Flow
ME480EX1.8 1"-20 Female 1-5/16" Male Acme/Female POL 1.8 GPM Excess FI		1.8 GPM Excess Flow	
ME481 1"-20 Female 1-5/16" Male Acme/Female POL Shutoff Poppet			
NOTE: An excess flow device does not provide a 100% shutoff, a small amount of propane may leak if			

WARNING: An excess flow valve will not activate if there is a break or leak downstream of the valve that does not equal or exceed the closing flow of the valve or if the excess flow valve installed exceeds the flow capacity of the system. See

the Excess Flow Warning page for more information regarding the use of excess flow devices.

DIELECTRIC UNIONS

The ME690 series dielectric unions are intended to isolate metallic piping from sources of electrical current and to help prevent galvanic corrosion. The ME690 dielectric union would typically be installed at the ASME tank directly downstream of the first stage regulator but prior to underground piping and/or at the inlet of the second stage regulator above ground at the dwelling there by protecting the underground metallic piping from corrosion and electrical current.

FEATURES

disconnected

- Heavy duty brass construction
- Convenient male NPT x male SAE flare connection to minimize potential piping leak points and extra fittings
- · Compact size for tight spaces
- · Wide wrench flats for easy installation
- · Will not conduct an electrical charge from one side of the union to the other



ME690-4-8

Part No.	Description	OAL
ME690-4-6	ME690-4-6 Dielectric Union 1/2" MNPT x 3/8" Male Flare	
ME690-6-6 Dielectric Union 3/4" MNPT x 3/8" Male Flare 3		3-1/2"
ME690-4-8 Diele ctric Union 1/2" MNPT x 1/2" Male Flare		3-1/2"
ME690-6-8 Dielectric Union 3/4" MNPT x 1/2" Male Flare		3-5/8"
ME690-4-10 Dielectric Union 1/2" MNPT x 5/8" Male Flare		3-5/8"
ME690-6-10 Dielectric Union 3/4" MNPT x 5/8" Male Flare 3-		3-3/4"







Short Forged Nuts	
Part No.	O.D. Tube Size
ME-NS4-4	1/4"
ME-NS4-6	3/8"
ME-NS4-8	1/2"
ME-NS4-10	5/8"
ME-NS4-12	3/4"



Reducing Forged Nuts		
Part No. O.D. Tube Size		
ME-NS4-6-4 3/8" x 1/4"		
ME-NS4-8-4 1/2" x 1/4"		
ME-NS4-8-6 1/2" X 3/8"		
ME-NS4-10-8 5/8" X 1/2"		



Forged Swivel Nuts		
Part No. O.D. Tube Size		
ME-US4-6	3/8"	
ME-US4-8	1/2"	
ME-US4-10	5/8"	

Reducing Forged Swivel Nuts	
Part No. O.D. Tube Size	
ME-US4-8-6 1/2" x 3/8"	
ME-US4-10-8 5/8" x 1/2"	



Full Unions	
Part No. O.D. Tube Size	
MEF42-4-4	1/4"
MEF42-6-6	3/8"
MEF42-8-8	1/2"
MEF42-10-10	5/8"



Reducing Unions	
Part No. O.D. Tube Size	
MEF42-8-6 1/2" x 3/8"	
MEF42-10-6 5/8" x 3/8"	
MEF42-10-8 5/8" x 1/2"	



Female Connectors		
Part No.	O.D. Tube Size	FNPT
MEF46-4-4	1/4"	1/4"
MEF46-6-4	3/8"	1/4"
MEF46-6-6	3/8"	3/8"
MEF46-6-8 3/8"		1/2"
MEF46-6-12	3/8"	3/4"
MEF46-8-6	1/2"	3/8"
MEF46-8-8	1/2"	1/2"
MEF46-8-12	1/2"	3/4"
MEF46-10-6	5/8"	3/8"
MEF46-10-8	5/8"	1/2"
MEF46-10-12	5/8"	3/4"



Male Connectors		
Part No.	O.D. Tube Size	MNPT
MEF48-4-2	1/4"	1/8"
MEF48-4-4	1/4"	1/4"
MEF48-6-2	3/8"	1/8"
MEF48-6-4	3/8"	1/4"
MEF48-6-6	3/8"	3/8"
MEF48-6-8	3/8"	1/2"
MEF48-6-12	3/8"	3/4"
MEF48-8-4	1/2"	1/4"
MEF48-8-6	1/2"	3/8"
MEF48-8-8	1/2"	1/2"
MEF48-8-12	1/2"	3/4"
MEF48-10-6	5/8"	3/8"
MEF48-10-8	5/8"	1/2"
MEF48-10-12	5/8"	3/4"
MEF48-12-8	3/4"	1/2"
MEF48-12-12	3/4"	3/4"



Forged Female Elbows		
Part No. O.D. Tube Size FN		FNPT
MEF54-6-6	3/8"	3/8"
MEF54-6-8	3/8"	1/2"
MEF54-6-12	3/8"	3/4"
MEF54-8-6	1/2"	3/8"
MEF54-8-8	1/2"	1/2"
MEF54-8-12	1/2"	3/4"
MEF54-10-8	5/8"	1/2"
MEF54-10-12	5/8"	3/4"



FLARE FITTINGS & PIPE THREAD ADAPTERS



Forged Male Elbows		
Part No.	O.D. Tube Size	MNPT
MEF49-4-6	1/4"	3/8"
MEF49-6-4	3/8"	1/4"
MEF49-6-6	3/8"	3/8"
MEF49-6-8	3/8"	1/2"
MEF49-6-12	3/8"	3/4"
MEF49-8-4	1/2"	1/4"
MEF49-8-6	1/2"	3/8"
MEF49-8-8	1/2"	1/2"
MEF49-8-12	1/2"	3/4"
MEF49-10-8	5/8"	1/2"
MEF49-10-12	5/8"	3/4"



RV Bulkhead		
Part No. Description		
MESTF33	3/8" M. Flare x 3/8" M. Flare	



Inverted Flare Adapter		
Part No. Description Access		
ME2132	1/4" F. Inv. Flare x 1/4" MNPT	ME2131 1/4" Inverted Flare Plug



2 Way Forged Elbows		
Part No. O.D. Tube Size		
MEF55-6 3/8"		
MEF55-8 1/2"		
MEF55-10 5/8"		
MEF55-12	3/4"	



Flare Plugs			
Part No. O.D. Tube Size			
MEP2-4	1/4"		
MEP2-6	3/8"		
MEP2-8	1/2"		
MEP2-12 3/4"			



Flare Caps		
Part No. O.D. Tube Size		
ME1695-4	1/4"	
ME1695-6	3/8"	
ME1695-8	1/2"	
ME1695-12 3/4"		



Tube Nut		
Part No. O.D. Tube Size		
MEF41-6	3/8"	



Male Tee			
Part No. O.D. Tube Size			
MEF44-6-6-6	3/8"		
MEF44-8-8-8	1/2"		
MEF44-10-10-10	5/8"		



Female Tee			
Part No. FNPT			
ME415-01	1/4"		



Pipe Threads Unions					
Part No. MNPT MNPT					
MEF216-2	1/8"	1/8"			
MEF216-4	1/4"	1/4"			
MEF216-6	3/8"	3/8"			
MEF216-6-8	3/8"	1/2"			
MEF216-8	1/2"	1/2"			
MEF216-8-4	1/2"	1/4"			
MEF216-12	3/4"	3/4"			



CGA 555 FITTINGS

CGA 555 adapters are standard cylinder valve outlet connections for liquid butane or propane withdrawal. They are designed to withstand pressures up to 3,000 psig.

Part No.	Inlet	Outlet	
ME306	Female CGA 555	1/4" MNPT	
ME307	Female CGA 555	9/16"-18 Male Left Hand	
ME308	Female CGA 555	Female POL	





Part No.	Cap with Chain
ME309-1	CGA 555



HIGH PRESSURE GAS CONNECTIONS

Part No.			Hose		
Hose Barb Assembly	Hose Barb Only	Nut Only	I.D.	Threads	
ME23C	ME23C-1	ME23C-2	1/4"	9/16"-18 Female Left Hand	
ME23E	ME23E-1	ME23C-2	3/8"	9/16"-18 Female Left Hand	



Part	No.		POL Description	
Male Hard Nose POL	Male Soft Nose POL	Connection		
ME1650	ME1650SN	9/16"-18 Male Left Hand	7/8" Nut	
ME1651	_	9/16"-18 Male Left Hand	1-1/8" Nut	
ME1689	ME1645-78N	9/16"-18 Male Left Hand	.9 GPM Excess Flow, 7/8" Nut	
_	ME1645	9/16"-18 Male Left Hand	.9 GPM Excess Flow, Plastic Hand- wheel	
ME1687	_	9/16"-18 Male Left Hand	.9 GPM Excess Flow, 1-1/8" Nut	
ME1689-EX18	_	9/16"-18 Male Left Hand	1.8 GPM Excess Flow, 7/8" Nut	





Outlet Bushings			
Part Male No. Left Hand Thread		Thread	
ME24C	9/16"-18	1/4" MNPT	
ME24E	9/16"-18	3/8" MNPT	
ME24F	9/16"-18	1/2" MNPT	
ME26C	9/16"-18	9/16"-18 Male Left Hand	





Part No.					
Brass		Steel ¹		Hose	
Four Barb Low Pressure	Seven Barb High Pressure	Four Barb	Four Barb with 3/64" Orifice Hole	I.D.	Threads
ME4631	_	_	_	1/4"	1/8" FNPT
ME4632	ME5632	-	-	1/4"	1/4" FNPT
ME4633	ME5633	_	_	1/4"	3/8" FNPT
ME4652	-	-	-	3/8"	1/4" FNPT
ME4653	ME5653	_	_	3/8"	3/8" FNPT
ME4654	-	-	-	3/8"	1/2" FNPT
ME4231	ME5231	_	-	1/4"	1/8" MNPT
ME4232	ME5232	-	-	1/4"	1/4" MNPT
ME4233	ME5233	_	-	1/4"	3/8" MNPT
_	-	A6132	A6133	3/8"	1/8" MNPT
ME4252	_	A1132	A1133	3/8"	1/4" MNPT
ME4253	ME5253	-	-	3/8"	3/8" MNPT
ME4254	-	-	-	3/8"	1/2" MNPT
_	-	A6138	A6139	1/2"	1/8" MNPT
_	-	A1138	A1139	1/2"	1/4" MNPT
ME4273	-	-	-	1/2"	3/8" MNPT
ME4274	ME5274	-	-	1/2"	1/2" MNPT
ME4293	-	-	-	5/8"	3/8" MNPT
ME4385	ME5835	-	-	1/4"	3/8" Male Flare
ME4855	-	-	-	3/8"	3/8" Male Flare
ME4857	-	-	-	3/8"	1/2" Male Flare
_	ME5133	-	-	1/4"	1/4" Male Inverted Flare
ME4333	_	-	-	1/4"	1/4" Female Flare Swivel
ME4335	ME5334 ^{5, 6} ME5335	-	-	1/4"	3/8" Female Flare Swivel
ME4355 ³	ME5336 ⁶ ME5355	_	_	3/8"	3/8" Female Flare Swivel
ME4357	ME5357	_	_	3/8"	1/2" Female Flare Swivel
ME4377	ME5377	_	_	1/2"	1/2" Female Flare Swivel



⁽¹⁾ Rated for LP-Gas & NH₃ (2) ME4335-1 (barb only); ME4335-2 (nut only) (5) ME5334-1 (barb only) (3) ME4355-1 (barb only); ME4335-2 (nut only) (6) Forged Nut



ME5335



HOSE FERRULES & HOSE MENDERS



Part No.	I.D.	OAL
ME7323	.525"	1"
ME7324	.531"	1"
ME7325	.562"	1"
ME7326	.593"	1"
ME7327	.625"	1"

Part No.	I.D.	OAL
ME7329	.687"	1"
ME7330	.718"	1"
ME7331	.750"	1"
ME7332	.781"	1"
ME7333	.812"	1"



ME27E

Part No.	Hose I.D.
ME27C	1/4" x 1/4"
ME27E	3/8" x 3/8"

LOW TEMPERATURE LEAK DETECTOR

General purpose leak detector for all pressurized gases. Designed to detect joint leaks within 5 seconds of proper application at temperatures down to -40° F.

Part No.	Size	Description
ME-LD02	2 Ounces	Spray Bottle
ME-LD1	8 Ounces	Cap and Dauber
ME-LD16	16 Ounces	Cap and Brush
ME-LD2	1 Gallon	Container







HIGH PRESSURE TEST BLOCKS

Designed to test high pressure lines downstream of the container valve for system leaks. The optional bleeder valve enables the line pressure to be adjusted to the desired test pressure.



Part No.	Inlet	Outlet	PSIG	Factory Installed Vent Valve
MEJ600	Male Hard Nose POL	Female POL	0-300	No
MEJ601	Male Hard Nose POL	Female POL	0-300	Yes
MEJ601-WOG*	Male Hard Nose POL	Female POL	_	Yes

^{*} Without gauge



LOW PRESSURE TEST KIT & ADAPTERS

These kits are designed to check for gas leaks by verifying the line pressure of an appliance. Each kit includes a case, gauge, and rubber hose with a bell on the end.

FEATURES

- Capacity 0 35" water column
- Adjustable gauge models can be reset to zero with provided screwdriver
- Three foot rubber hose with bell





N	ME50P-5				
Γ	Adjustable Gauge	Manometer Adapter			



ME50P-2



	Part No.				
Kit with Case	Gauge & Hose Only	Gauge & Hose Barb Connection	Gauge & 1/4" MNPT Connection	Adjustable Gauge	Manometer Adapter
ME60P-2	ME60P-5	_	ME60-2	Yes	ME1328 (3/8" OD)
ME50P-2	ME50P-5	ME50-2	ME50-2-01	No	ME1331 (1/2" OD) ME1332 (5/8" OD)

SERVICEMAN'S FRIEND

The serviceman's friend (METL051 & METL052) eliminates the hassle of carrying numerous bushing and fittings to each job site. It has three threads on one end with a hose barb and an 1/8" MNPT on the other end. A hose can easily be attached to either end and can be connected to a manometer or other flow meters to check line pressure on an appliance.

Part No.	Connection	Connection
METL051	5/16"-32 Male / 1/8" MNPT / 1/2"-24 Male	Standard test hose fitting/1/8" MNPT
METL052	5/16"-32 Male / 1/8" MNPT / 1/4" MNPT	Standard test hose fitting/1/8" MNPT



LOW PRESSURE TEST BLOCK

Designed to test low pressure lines for system leaks. The factory installed check valve allows the line to be pressurized and adjusted to the desired test pressure.

Part No.	Inlet	PSIG
MEJ610/15	3/4" FNPT	0-15
MEJ610/30	3/4" FNPT	0-30
MEJ610/60	3/4" FNPT	0-60
MEJ610/100	3/4" FNPT	0-100



MEJ610/30



MEJ603HP

PRESSURE TEST ACCESSORIES

These accessories are easily adaptable to industry standard pressure test equipment and provide a very reliable, inexpensive, permanent way to test both high and low pressure lines in domestic tank installations.

FEATURES

- · Reliable method to test high and low pressure tap installations
- Provides an effective method to bleed vapor for pressure equalization and more accurate gauge readings
- Allows for an effective method to bleed vapor from the testing equipment prior to disconnect
- · High quality liquid filled pressure gauge

Part No.	Outlet	Inlet	PSIG	Factory Installed Vent Valve
MEJ602*	1/4" FNPT	1/4" MNPT	_	Yes
MEJ603LP	1/4" FNPT	1/4" MNPT	0-15	Yes
MEJ603HP	1/4" FNPT	1/4" MNPT	0-300	Yes







Part No. Approx. Connection Connection Length 1/4" Hose ID MER432-6 1/8" MNPT 1/4" FNPT 6" MER432-12 1/8" MNPT 1/4" FNPT 12"

Designed to provide an inexpensive way to permanently install a pressure tap upstream or downstream from the first stage regulator. The #54 orifice port provides controlled line pressure for more accurate readings and protects test equipment from pressure spikes while allowing easy installation of pressure test monitoring devices.

Part No.				Port Hole with
With Plug	Without Plug	Connection	Connection	#54 Orifice
ME295	ME295-1	Male Hard Nose POL	Female POL	1/8" FNPT
ME295SN	ME295SN-1	Male Soft Nose POL	Female POL	1/8" FNPT
ME296	ME296-1	1/4" MNPT	1/4" FNPT	1/8" FNPT
ME297	ME297-1	3/8" MNPT	3/8" FNPT	1/8" FNPT
ME298	ME298-1	1/2" MNPT	1/2" FNPT	1/8" FNPT
-	MEJ595	1/2" MNPT	1/2" FNPT	1/4" FNPT with no Orifice
ME299	ME299-1	3/4" MNPT	3/4" FNPT	1/8" FNPT



MER432 Series

This check valve allows the line to be pressurized and adjusted to the desired pressure through the same valve.

NOTE: To help eliminate valve failure, the valve cap should remain on the valve when line is not be pressurized or adjusted. Any dirt, debris, water or other contaminants can potentially jam the valve or compromise the sealing surface causing the valve to leak.



Part No.	Connection	Connection
ME10BTK-1-01	1/8" FNPT	5/16"-32 Female



Part No.	Connection	Connection	Thread Sealant
ME-VA2	1/4" MNPT	5/16"-32 Male	No
ME-VA1	1/8" MNPT	5/16"-32 Male	No
MEJ608B-02	1/8" MNPT	5/16"-32 Male	Yes



K&A SAFETY TEST EQUIPMENT

LEAK CHECK AND REGULATOR TESTING KITS

Intended for bobtail drivers who are trained to conduct out of gas leak check tests. The ME-SQTG Series gauge assembly give the service technician what is needed to test pressure regulators for flow set point and lock-up pressure in addition to leak check testing.

NOTE: Model number suffix A or B designates which type of pressure tap valve will be used. The A designates the type VA valve (Schrader) and B designates the type VB valve (1/4" flare).



ME-QTG16B

ME-QTG127A and **ME-QTG128B** Dual Gauge Kits are used for leak check tests at intermediate pressure using the 30 PSI gauge and also leak check tests at tank pressure using the 300 PSI gauge and the high pressure test block supplied with the kit. The hose assembly connection to the system pressure tap valve incorporates a quick disconnect fitting to either pressure gauge. Kit includes six pressure tap valves, either type A or type B depending on which kit is specified.

ME-QTG16A and **ME-QTG16B** Dual Gauge Kits are used for leak check test at intermediate pressure using the 30 PSI gauge and testing first stage regulator. The 35" water column gauge is used for testing low pressure second stage regulator set point and lock up press.

ME-SQTG4A and **ME-SQTG4B** Four Gauge Kits include a 30 PSI gauge, a 300 PSI gauge, a 5 PSI gauge, a 35" water column gauge, and a high pressure test block plus six pressure tap valves either type A or type B depending on which kit is specified. The hose quick disconnect allows for attachment of any one of the gauges. A leak check pressure tap valve can be anywhere in the system with the proper gauge attached for leak check testing. This kit also allows the service technician to test all pressure regulators, including the first stage, using the 30 PSI gauge, a 2 PSI regulator using the 5 PSI gauge, and low pressure 11' W.C. regulators or appliance manifold pressure using the 35" WC gauge.

Part No.	Description		
ME-QTG127A	Dual Gauge Leak Check Kit - 30 and 300 PSI Gauges with Type A Valves (6)		
ME-QTG128B	Dual Gauge Leak Check Kit - 30 and 300 PSI Gauges with Type B Valves (6)		
ME-QTG16A	Dual Gauge Leak Check Kit - 30 PSI and 35" WC Gauges with Type A Valves (6)		
ME-QTG16B	Dual Gauge Leak Check Kit - 30 PSI and 35" WC Gauges with Type B Valves (6)		
ME-SQTG-4A	Four Gauge Kits (Includes 5, 30, 300 PSI and 35" WC Gauges) with Type A Valves (
ME-SQTG-4B	Four Gauge Kits (Includes 5, 30, 300 PSI and 35" WC Gauges) with Type B Valves (6)		



ME-SQTG-4B

REPLACEMENT GAUGES AND ADAPTERS



Adapters			
Part No.	Description		
ME-AD-AB	Adapter - Connects Type A hose swivel connector to type B pressure tap valve		
ME-AD-BA	Adapter - Connects Type B hose swivel connector to type A pressure tap valve		
Gauges			
w/ 1/4" MNPT Connection	w/ Quick Disconnect Nipple	Description	
MEJ501	ME-GA30N	0-30 PSI Bourdon tube gauge - 1/4" MNPT Inlet	
MEJ600-02	ME-GA300N 0-300 PSI Bourdon tube gauge - 1/4" MNPT Inlet		
ME50ECO-2	ME-GA35WCN 35 inch water column, diaphragm capsule gauge		
ME-GA5	ME-GA5N	5 PSI diaphragm capsule gauge	



ME-AD-BA



GAUGE ASSEMBLIES AND VALVES

Intended for bobtail drivers who are trained to conduct out of gas leak check tests. The SOTG Series gauge assembly give the service technician what is needed to test pressure regulators for flow set point and lock-up pressure in addition to leak check testing.

NOTE: Model number suffix A or B designates which type of pressure tap valve will be used. The A designates the type VA valve (Schrader) and B designates the type VB valve (1/4" flare).

ME-TGA ME-TGB

ME-TGA and ME-TGB Single Point Gauge Assemblies come with a 30 PSIG gauge and are used for leak check tests at intermediate pressure at outlet of first stage regulator or inlet to second stage regulator.

ME-KVA and ME-KVB Multi Point Kits are gauge assemblies with 30 PSI gauges and built in regulators that limit the pressure to the gauge to 12 PSI so the gauge can be used for leak check testing at intermediate pressure taps or at tank pressure using the high pressure test block. Kit includes twelve 1/8" NPT valves and six 1/4" NPT pressure tap valves.



ME-KVB

Part No.	Description	Pressure Setting		
ME-TGA	Type A (Schrader) Single Point Gauge Assembly	30 PSIG		
ME-TGB	Type B (1/4" Flare) Single Point Gauge Assembly 30			
ME-KVA	Type A Multi Point Test Kit	30 PSIG		
ME-KVB	Type B Multi Point Test Kit			
ME-SKVA	Type A Universal Test Kit 3			
ME-SKVB	Type B Universal Test Kit 35" W			

ME-SKVA and ME-SKVB Universal Kits are gauge assemblies with 35" W.C. gauges and built-in regulators that limit the pressure to the gauge to 21" W.C. so the gauge can be used for leak check testing anywhere in the system. It can also be used to measure second stage, low pressure regulator set point and lock up pressure or appliance manifold pressure. Kit includes twelve 1/8 npt and six 1/4" NPT pressure tap valves.



ME-SKVA or ME-SKVB

GAUGE ASSEMBLY PRESSURE TAP VALVES



Part No.	Description	
ME-HSA	Hose End Swivel Connector x Type A Pressure Tap Valve	
ME-HSB-S	Straight Hose End Swivel Connector 1/4" FNPT x 1/4" F/ Flare	
ME-HSB Hose End Swivel Connector x Type B Pressure Tap Valve		
ME-HRS	Gasket for ME-HSB (A) - Pkg of 25pc	



ME-HSA





Part No.	Description	Connection	Connection
ME-VA1	Type A Pressure	1/8" MNPT	Cobrodor
ME-VA2	Tap Valve	1/4" MNPT	Schrader
ME-VB1	Type B Pressure	1/8" MNPT	1/4" Flare
ME-VB2	Tap Valve	1/4" MNPT	1/4 Flate



	Part No.	Description
Acme Adapters	ME251-02	3-1/4" Acme Screen
	ME251-03	3-1/4" Acme Retaining Ring for Screen
	MEW4	1-1/4" Acme Flat Gasket for Motor Fuel
	MEW3	1-1/4" Acme Flat Gasket
Acme	MEW2	1-3/4" Acme Flat Gasket
Gaskets	MEW5	2-1/4" Acme Flat Gasket
	MEW6	3-1/4" Acme Flat Gasket
	MEW7	4-1/4" Acme Flat Gasket
	ME868-16-05	Universal 1-1/4" - 2" Replacement Excela-Flange™ O-Ring
	ME870-6-06	3/4" Back Check Valves O-ring
Back Check Valves	ME870-10-06	1-1/4" Back Check Valves O-ring
	ME870-16-06	2" Back Check Valves O-ring
	ME870-24-06	3" Back Check Valves O-ring
	ME840-6K	3/4" & 1" High Flow Bypass Complete Repair Kit - Less Spring
	ME840-6SRK	3/4" & 1" High Flow Bypass Complete Seal Repair Kit
	ME840-8-108-60	3/4" & 1" High Flow Bypass Valve Replacement Spring 25-60 PSI (Blue)
	ME840-8-108-150	3/4" & 1" High Flow Bypass Valve Replacement Spring 50-150 PSI (Green)
	ME840-8-108-225	3/4" & 1" High Flow Bypass Valve Replacement Spring 100-225 PSI (Red)
	ME870-24-06	3/4" & 1" High Flow Bypass Valve Replacement Bonnet O-Ring
	ME840CK	1-1/4" - 2" Classic Poppet with Nitrile O-rings Complete Repair Kit
	ME840CVK	1-1/4" - 2" Classic Poppet with FKM O-rings Complete Repair Kit
	ME840K	1-1/4" - 2" Standard Poppet with Nitrile O-rings Complete Repair Kit
	ME840VK	1-1/4" - 2" Standard Poppet with FKM O-rings Complete Repair Kit
	ME840SRK	1-1/4" - 2" High Flow Bypass Seal Repair Kit
	ME840-16-108-40	1-1/4" - 2" High Flow Bypass Valve Spring 20-40 PSI (Blue)
	ME840-16-108-70	1-1/4" - 2" High Flow Bypass Valve Spring 41-70 PSI (Green)
Bypass Valves	ME840-16-108-90	1-1/4" - 2" High Flow Bypass Valve Spring 71-90 PSI (Yellow)
(High Flow)	ME840-16-108-125	1-1/4" - 2" High Flow Bypass Valve Spring 91-125 PSI (Orange)
	ME840-16-108-150	1-1/4" - 2" High Flow Bypass Valve Spring 126-150 PSI (Red)
	ME868-16-05	1-1/4" - 2" Universal 4 Bolt Flange O-Ring
	ME840-16-109	1-1/4" - 2" Universal Bonnet O-Ring
	ME840-16-110	1-1/4" - 2" Universal Spring Guide O-Ring
	ME840-16-104	1-1/4" - 2" Universal Valve Poppet - Stainless Steel
	ME840C-16-104	1-1/4" - 2" Classic Style Valve Poppet - Stainless Steel
	ME840-24K	3" High Flow Bypass Complete Repair Kit - Less Spring
	ME840-24SRK	3" High Flow Bypass Seal Repair Kit
	ME840-24-105-75	3" High Flow Bypass Valve Spring 25-75 PSI
	ME840-24-105-100	3" High Flow Bypass Valve Spring 0-100 PSI
	ME840-24-105-200	3" High Flow Bypass Valve Spring 100-200 PSI
	ME904SK-24	3"-300# Bypass Valve Spiral Ring Flange Gasket - Carbon Steel
	ME980SK-24	3"-300# Bypass Valve Flange Stud Kit
	ME815K	Bonnet Assembly for ME830
Combination Valves	MEP449S-101	Replacement Protective Weather Boot
	ME601-902	Replacement 1-3/4" F. Acme Cap w/ Lanyard - Plastic
	ME601-6SRK	Complete Seal Repair Kit For ME601-6 Fill Valve
Container Fill Valves	ME601-10SRK	Complete Seal Repair Kit For ME601-10 Fill Valve
	ME601-10-108	Replacement Nylon Body Gasket For ME601-10
	ME601-10-901	Replacement Molded Valve Poppet For ME601-10
Dispensing Filter (LPG/NH3 - High Flow)	ME680-8-ERK	1" High Capacity Replacement Filter Element Kit - includes element, o-rings & lubricant

	Part No.	Description
Dispensing Filter (LPG/NH3 - High Flow)	ME680-8-ERK	1" High Capacity Replacement Filter Element Kit - includes element, o-rings & lubricant
Dispensing Valves (Quick-Acting)	ME800-HRK	ME800, ME810, and ME820 Series Handle Repair Kit
	ME980-903K	1-1/4"-3" ESV Cable Latch Assembly
	ME980-904K	1-1/4"-3" ESV Pneumatic Latch Assembly
	ME980-905	Universal Thermally Activated Remote Cable Release Mechanism
	ME980-905-25	Universal Thermally Activated Remote Cable Release Mechanism w/ 25' Cable
	ME980-905-50	Universal Thermally Activated Remote Cable Release Mechanism w/ 50' Cable
	ME980-906-25	Universal Remote Release Cable - 25'
	ME980-906-50	Universal Remote Release Cable - 50'
	ME980-907	Remote Thermally Activated Elbow 1/4" CC Inlet - For Pneumatic Latch Systems
	ME980HRK	1-1/4"-3" ESV Replacement Handle Assy.
F01/	ME980PGA	1-1/4"-3" ESV Packing Gland Assembly
ESV	ME980-6K	3/4" - 1" ESV Complete Repair Kit
Emergency Shutoff	ME980-6SRK	3/4" - 1" ESV Valve Seal Repair Kit
Valves	ME980-6-902	ESV Valve Pneumatic Release Replacement Kit
Valveo	ME980-6-903	ESV Valve Cable Release Replacement Kit
	ME980-10-901	1-1/4" Replacement (ESV) & Back Check Valve Clapper Assy.
	ME980-16-901	2" Replacement (ESV) & Back Check Valve Clapper Assy.
	ME980-24-901	3" Replacement (ESV) & Back Check Valve Clapper Assy.
	ME980-10K	1-1/4" (ESV) Complete Valve Repair Kit
	ME980-16K	2" (ESV) Complete Valve Repair Kit
	ME980-24K	3" (ESV) Complete Valve Repair Kit
	ME980-10SRK	1-1/4" (ESV) Seal Repair Kit
	ME980-16SRK	2" (ESV) Seal Repair Kit
	ME980-24SRK	3" (ESV) Seal Repair Kit
Excess Flow Valves (<i>Excela-Flange</i> ™)	MEP873-102	Replacement Torque Posts
	MEPS-UT12X	Replacement Poly Cap for MEVS-PVE431 & 431B
External Pressure	MEPS-431	1" FNPT Pipeaway Adapter for MEVS-PVE431 & 431B
Relief Valves	MEV250-015	MEV250 Series Stainless Steel Weep Hole Deflector
	MEV250-013	Relief Valve Dust Cap with Lanyard
Fill Check Adapters	ME571-06	Replacement Plastic Spacer Ring For ME571
Fill Check Adapters	ME571-2-03	Replacement Nose Gasket For ME571
	MES-1284-21-1	Universal ASME/DOT lift truck float gauge dial screw
	MES-1284-21-2	Junior float gauge head gasket
	ME930-905	ME930 Series 4" DOT Dial-Glow/Black
Float Gauges	ME930-211	ME930/940 Series Float Bulb
(Accu-Max)	ME930C-905	ME930 Series 4" DOT Dial-Silver/Black
	ME940-905	ME940 Series 8" ASME Dial-Glow/Black
	ME940C-905	ME940 Series 8" ASME Dial—Silver/Black
Flow Indicating Check Valve	ME981-901	1-1/4" - 3" Replacement Swing Check Indicator Dial
Fuse Plugs	ME205-013	1/8" MPT Thermal Safety Plug
	ME206-09	3/8 MPT Thermal Safety Plug 212 Deg
	ME515-3	7" Male Hard Nose POL x 1/4" MNPT Stem-Brass
Filler Couplings	ME516-1	6" Male Hard Nose POL x 1/4" MNPT Stem-Brass
(Type I)	ME516S-01	6" Male Hard Nose POL x 1/4" MNPT Stem—Stainless Steel
	ME516-2H	1-5/16" F. Acme Extension with Forged Handle

	Part No.	Description
	ME390WR-1	6" Soft Nose Male Soft Nose POL with O-ring x 1/4" MNPT Stem—Brass
Filler Couplings	ME390SWR-1	6" Soft Nose Male Soft Nose POL with O-ring x 1/4" MNPT Stem—Stainless Steel
(POL)	ME390-2H	.880 Left Handed Male Thread Extension with Forged Handle
Gas Box	ME952-07	ME951 and ME952 Series Dust Cap
	ME815K	1/2", 3/4" & 1" Angle & Globe Valve Complete Bonnet Assembly
	ME815-10BRK	1-1/4" & 1-1/2" Angle & Globe Valve Complete Bonnet Assembly
	ME815-10SRK	1-1/4" & 1-1/2" Angle & Globe Valve Replacement Seal Repair Kit
	ME815-10/16HRK	1-1/4", 1-1/2" & 2" Angle & Globe Valve Replacement Handle & Retaining Nut
	ME815-16BRK	2" Angle & Globe Valve Complete Bonnet Assembly
	ME815IBC-16BRK	2" Angle & Globe Valve with Integrated Back Check Complete Bonnet Assembly
	ME815P-16BRK	2" Angle & Globe Valve with Pilot Complete Bonnet Assembly
	ME815-16SRK	2" Angle & Globe Valve Replacement Seal Repair Kit
Olaha	ME815IBC-16SRK	2" Angle & Globe Valve with Integrated Back Check Replacement Seal Repair Kit
Globe &	ME815P-16SRK	2" Angle & Globe Valve with Pilot Replacement Seal Repair Kit
Angle Valves	ME815-24BRK	3" Angle & Globe Valve Replacement Bonnet Assembly
7g. 0	ME815-24SRK	3" Angle & Globe Valve Replacement Seal Kit
	ME815-24HRK	3" Angle & Globe Valve Replacement Handle Kit
	ME825-3F-BRK	3" Flanged Globe Valve Complete Bonnet Repair Kit
	ME825-3F-SRK	3" Flanged Globe Valve Seal Repair Kit
	ME825-4F-BRK	4" Flanged Globe Valve Complete Bonnet Repair Kit
	ME825-4F-SRK	4" Flanged Globe Valve Seal Repair Kit
	ME980SK-24	3" & 4"-300LB ESV & Globe Valve Flange Stud Kit
	ME904S-3F-027	3"-300 LB Spiral Ring Flange Gasket-Carbon Steel
	ME904S-4F-027	4"-300 LB Spiral Ring Flange Gasket-Carbon Steel
	ME3162-08-02K	1 Pair 1/2" Hose Clamps & Bolts
	ME3162-12-02K	1 Pair 3/4" Hose Clamps & Bolts
Hose Clamps	ME3162-16-02K	1 Pair 1" Hose Clamps & Bolts
	ME3162-20-02K	1 Pair 1-1/4" Hose Clamps & Bolts
	ME3162-24-02K	1 Pair 1-1/2" Hose Clamps & Bolts
	ME3162-32-02K	1 Pair 2" Hose Clamps & Bolts
Hose End Holster	MEP801-03	MEP801 Series Black Urethane Holster Sleeve
	MEP801-04	MEP801 Series Black Urethane Holster Strap
Hose End Swivel	ME850SS-K	Seal Repair Kit
	ME800-HRK	ME800 and ME800EXT Series Handle Repair Kit
Hose End Valves	ME800-LSRK	ME800 and ME800EXT Series Lower Seal Repair Kit
	ME800-SARK	ME800 and ME800EXT Series Stem Assembly Repair Kit
	ME800-USRK	ME800 and ME800EXT Series Upper Seal Repair Kit
	ME800-HRK	ME1075 and ME1005 Series Handle repair Kit
	ME1075-SARK	ME1075 Full Stem Repair Kit
Hose End Valves	ME1075V-6FK	ME1075 3/4" Flange Kit
(Excela-Flange™)	ME1075V-8FK	ME1075 1"Flange Kit
	ME1005-SARK	ME1005 Full Stem Repair Kit
	ME1005V-6FK	ME1005 3/4" Flange Kit
	ME1005V-8FK	ME1005 1"Flange Kit
	ME9000-BBK	Split Bronze Bearing Kit w/ Hardware
Hose Reel	ME9000-BER	Bearing Rod Kit
(Excela-Wynd™)	ME9000-CAK	Carriage Assembly
	ME9000-CBK	Carriage Slider Bearing Kit

	Part No.	Description
	ME9000-GGK	Gear Guard Repair Kit w/ Hardware
	ME9000-GMS	Gimbal Roller Set w/ Hardware
	ME9000-GRS	Guide Roller Assembly
	ME9000-GSK	Gear Segment Kit w/ Hardware
	ME9000-HGS	Hose Guard Set
	ME9000-ISK	Idler Sprocket Kit w/ Hardware
	ME9000-LCG	Gimbal Assembly
	ME9000-LCK	Level-Wynd Chain Kit
	ME9000-LOR	Offset Riser Kit w/ Hardware
Hose Reel	ME9000-LWC	Level Wind Cover w/ Hardware
(Excela-Wynd™)	ME9000-LWG	Level Wind Gear Kit
	ME9000-MCK	Manual Crank
	ME9000-MGK	Motor Gear Kit
	ME9000-MHK	500 RPM MotorKit w/ Hardware
	ME9000-SBK	Split Bearing Repair Kit w/ Hardware
	ME9000-SEK	Sensor Repair Kit w/ Hardware
	ME9000WSDA	Weather Shield, Diamond Plate
	ME9000WSSA	Weather Shield, Smooth
	VSC9000-FFK	Firmware Flashing Kit
	VSC9000-VSC	Variable Speed Controller
Industrial Regulator MEGR-1133 Series	MEGR-1133H-01/05	2-5PSI Spring For MEGR-1133H Series
Industrial Regulator	MEGR-164-01/125	Replacement 1-125PSI Spring for MEGR-164 Series
MEGR-164 Series	MEGR-164-03	Replacement Diaphragm for MEGR-164 Series
Industrial Regulator MEGR-198H Series	MEGR-198H-03	Replacement Diaphragm for MEGR-198H Series
	MEGR-199-01/10	Replacement Spring For MEGR-199 Series 2-10PSI - Blue
	MEGR-199-01/15	Replacement Spring For MEGR-199 Series 5-15PSI - Brown
	MEGR-199-01/20	Replacement Spring For MEGR-199 Series 10-20PSI - Green
In directical Description	MEGR-199-01/5	Replacement Spring For MEGR-199 Series 1-5PSI - Yellow
Industrial Regulator MEGR-199 Series	MEGR-199-01/65	Replacement Spring For MEGR-199 Series 10-65PSI - Green Stripe
	MEGR-199-02/1.125	Replacement Main Orifice For MEGR-199 Series 1-1/8"
	MEGR-199-03	Replacement Diaphragm For MEGR-199 Series
	MEGR-199-05	Replacement Body Housing Gasket For MEGR-199 Series
	MEGR-199-06	Replacement Main Seat Disc For MEGR-199 Series - Nitrile
	MEGR-CS1200-02/25	1/4" Orifice for MEGR-CS1200 Series
	MEGR-CS1200-02/312	5/16" Orifice for MEGR-CS1200 Series
	MEGR-CS1200-02/38	3/8" Orifice for MEGR-CS1200 Series
In duntain Demulates	MEGR-CS1200-02/50	1/2" Orifice for MEGR-CS1200 Series
Industrial Regulator MEGR-CS1200 Series	MEGR-CS1200-02/625	5/8" Orifice for MEGR-CS1200 Series
	MEGR-CS1200-01/6.5	3.5-6.5"WC Spring for MEGR-CS1200 Series (Red)
	MEGR-CS1200-01/14	6-14"WC Spring for MEGR-CS1200 Series (Green)
	MEGR-CS1200-01/33	12-33"WC Spring for MEGR-CS1200 Series (Orange)
	MEGR-CS1200-04	Replacement seat assembly for MEGR-CS1200 Series
	MEGR-S1202-RK	MEGR-S1202 GH Series Complete Rebuild Kit
	MEGR-S1202-01/9	5-9"WC Spring for MEGR-S1202G Series (Black)
Industrial Regulator	MEGR-S1202-01/18	8.5-18"WC Spring for MEGR-S1202H Series (White)
MEGR-S1202 Series	MEGR-S1202-01/30	14-30"WC Spring for MEGR-S1202H Series (Green)
	MEGR-S1202-01/2	1-2 PSI Spring for MEGR-S1202H Series (Blue)
	MEGR-S1202-01/3.25	1.5-3.25PSI Spring for MEGR-S1202H Series (Orange)

	Part No.	Description
	MEGR-S1202-01/5	2-5PSI Spring for MEGR-S1202H-"XX"L only (Yellow)
	MEGR-S1202-02/50	1/2" Orifice for MEGR-S1202 Series
	MEGR-S1202-02/75	3/4" Orifice for MEGR-S1202 Series
Industrial Regulator	MEGR-S1202-02/250	1/4"" Orifice for MEGR-S1202 Series
MEGR-S1202 Series	MEGR-S1202-02/375	3/8" Orifice for MEGR-S1202 Series
	MEGR-S1202-02/100	1" Orifice for MEGR-S1202 Series
	MEGR-S1202-02/1187	1-3/16" Orifice for MEGR-S1202 Series
	MEGR-1289-8-01/4.5	1-4.5 PSI Spring For MEGR-1289 1" Series (Pink)
	MEGR-1289-8-01/15	4-15 PSI Spring For MEGR-1289 1" Series (Red)
	MEGR-1289-8-01/20	10-20 PSI Spring For MEGR-1289 1" Series (Silver)
	MEGR-1289-8-01/50	15-50 PSI Spring For MEGR-1289 1" Series (Green)
Industrial Regulator	MEGR-1289-16-01/18	7-18"WC Spring For MEGR-1289 2" Series (Blue)
MEGR-1289 Series	MEGR-1289-16-01/2.25	.5-2.25PSI Spring For MEGR-1289 2" Series (Grey)
	MEGR-1289-16-01/7	1.75-7 PSI Spring For MEGR-1289 2" Series (Green)
	MEGR-1289-16-01/10	4-10 PSI Spring For MEGR-1289 2" Series (Red)
	MEGR-1289-16-04	Replacement seal gasket for MEGR-1289 2" Series
	MEGR-1289-16-05	Replacement dust cap for MEGR-1289 2" Series
	MEGR-1627-01/20	5-20 PSI Spring For MEGR-1627 Series (Yellow)
	MEGR-1627-01/40	15-40 PSI Spring For MEGR-1627 Series (Green)
	MEGR-1627-01/95	10-95 PSI Spring For MEGR-1627Series (Blue)
	MEGR-1627-02/25	1/4" Aluminum Orifice For MEGR-1627 Series
Industrial Regulator	MEGR-1627-02/38	3/8" Aluminum Orifice For MEGR-1627 Series
MEGR-1627 Series	MEGR-1627-02/50	1/2" Alum Orifice For MEGR-1627 Series
	MEGR-1627-04	Vent Assembly For MEGR-1627 Series
	MEGR-1627-05	Adjusting Screw Cover - Plastic For MEGR-1627 Series
	MEGR-1627-03	Replacement Diaphragm For MEGR-1627 Series
	MEGR 1627-03R	Replacement Diaphragm For MEGR-1627R Series
	MEGR-1630-01/10	3-10 PSI Spring For MEGR-1630 Series (Red stripe)
	MEGR-1630-01/20	8-20 PSI Spring For MEGR-1630 Series (Olive drab)
	MEGR-1630-01/30	17-30 PSI Spring For MEGR-1630 Series (Silver)
Industrial Regulator	MEGR-1630-02/25	1/4" Orifice For MEGR-1630 Series
MEGR-1630 Series	MEGR-1630-02/38	3/8" Orifice For MEGR-1630 Series
MEGIC 1000 Conco	MEGR-1630-02/50	1/2" Orifice For MEGR-1630 Series
	MEGR-1630-04	Vent Assembly For MEGR-1630 Series
	MEGR-1630-04 MEGR-1630-03	Replacement Diaphragm For MEGR-1630 Series
Internal Value	ME205-013	212° F. Thermal Safety Plug for ME205, ME205R, ME225, ME226, ME227, ME228, ME552, ME710
Internal Valve Actuators	ME206-09	212° F. Thermal Safety Flug for ME203, ME2037, ME223, ME223, ME223, ME232, ME2332, ME210
Internal Combination Valves 1-1/4" (Excelerator™)	ME1000F-101/40	Replacement 20 Mesh Screen
	ME990-10-VRK	Excelerator 1-1/4" Internal Valve Rebuild Kit
	ME990-10-SRK	Excelerator 1-1/4" Internal Valve Seal Repair Kit
	ME990-10-PRK	Excelerator 1-1/4" - 1-1/2" Internal Valve Stem Packing Repair Kit
Internal Valves	ME990-10-PGA	Excelerator 1-1/4" - 1-1/2" Internal Valve Stem Packing Gland Assy.
1-1/4" Threaded	ME990-10-106-35	Excelerator 1-1/4" Internal Valve Excess Flow Spring - 35 GPM (Blue)
(Excelerator™)	ME990-10-106-55	Excelerator 1-1/4" Internal Valve Excess Flow Spring - 55 GPM (Green)
,	ME990-10-106-85	Excelerator 1-1/4" Internal Valve Excess Flow Spring - 85 GPM (Grage)
	ME990-10-129	Excelerator 1-1/4" Internal Valve Manual Lever
ı	MEP147-01	1-1/4" Plated Steel Cable Connector Ring For 1-1/4"-3" Internal Valves
	WILF 14/-01	1-1/4 Frated Steet Cable Confidential Ming Pol 1-1/4 -3 Hitemativatives

	Part No.	Description		
	ME990-12-VRK	1-1/2" Internal Valve Complete Repair Kit		
	ME990-12-SRK	1-1/2" Internal Valve Seal Repair Kit		
	ME990-10-PGA	1-1/4" - 1-1/2" Internal Valve Packing Gland Assembly		
	ME990-10-PRK	1-1/4" - 1-1/2" Internal Valve Stem Packing Repair Kit		
Internal Valves	MEP147-01	Cable Connector Ring for 1-1/4" - 3" Excelerator™ Internal Valves		
1-1/2" Threaded	ME990-10-129	Manual Operating Lever		
Tee Body	ME990-160	Universal Internal Valve Fusible Link - 212° F.		
(Excelerator™)	ME992-12-106-45	1-1/2" Internal Valve Excess Flow Spring - 45 GPM (Orange)		
	ME992-12-106-60	1-1/2" Internal Valve Excess Flow Spring - 60 GPM (Red)		
	ME992-12-106-85	1-1/2" Internal Valve Excess Flow Spring - 85 GPM (Yellow)		
	ME992-12-106-110	1-1/2" Internal Valve Excess Flow Spring - 110 GPM (Purple)		
	ME992-12-106-125	1-1/2" Internal Valve Excess Flow Spring - 125 GPM (Brown)		
	ME990-140	2"-3" Manual Operating Lever - Standard		
	ME990-160	Universal Internal Valve Fusible Link 212 Degrees		
	ME990-16-VRK	2" Internal Valve Rebuild Kit		
	ME990-16-SRK	2" Internal Valve Seal Repair Kit		
	ME990-24-VRK	3", 3"DF, 3"DFM Internal Valve Rebuild Kit		
	ME990-24-SRK	3", 3"DF, 3"DFM Internal Valve Seal Repair Kit		
	ME990-PRK	2" & 3" Internal Valve Stem Packing Repair Kit		
Internal Valves	ME990-PGA	2" & 3" Internal Valve Stem Packing Gland Assy.		
2" & 3" Threaded	ME990-16-106-110	2" Internal Valve Excess Flow Spring - 110GPM (Yellow)		
&	ME990-16-106-160	2" Internal Valve Excess Flow Spring - 160GPM (Green)		
Threaded Tee Body	ME990-16-106-260	2" Internal Valve Excess Flow Spring - 260GPM (Blue)		
(Excelerator™)	ME990-106-175	3" Internal Valve Excess Flow Spring - 175GPM (Purple)		
	ME990-106-250	3" Internal Valve Excess Flow Spring - 250GPM (Black)		
	ME990-106-300	3" Internal Valve Excess Flow Spring - 300GPM (Green)		
	ME990-106-375	3" Internal Valve Excess Flow Spring - 375GPM (Yellow)		
	ME990-106-400	3" Internal Valve Excess Flow Spring - 400GPM (Red)		
	ME990-106-475	3" Internal Valve Excess Flow Spring - 475GPM (Silver)		
	ME990-106-500	3" Internal Valve Excess Flow Spring - 500GPM (White)		
	MEP147-01	Cable Connector Ring for 1-1/4"-3" Internal Valves		
	ME990-24-SRK	Internal Valve Seal Repair Kit (less ME990-3F Series)		
	ME990-24-VRK	3", 3DF, 3DFM Internal Valve Complete Rebuild Kit (less ME990-3F Series)		
	ME990-3DF-121	3" Double Flange Self-Guiding Poppet Retaining Nut		
	ME990-3DF-122	3" Double Flange Retaining Nut Roll Pin		
Internal Velvee	ME990-3DF-138	3" Double Flange Screen Mounting Post		
Internal Valves 3" Flanged	ME990-3DF-144	3" Double Flange Filter Screen Perforated - Stainless Steel		
& Double Flanged	ME990-3DF-145	3" Double Flange Filter Cap Perforated - Stainless Steel		
Off-Set	ME990-3DF-146	3" Double Flange Screen Mounting Post - Locknut		
(Excelerator™)	ME990-3DF-148	3" Double Flange Stem Guide Bracket		
	ME990-3DF-153	3" Single & Double Flange Internal Valve Inlet Flange Gasket - Stainless Steel		
	ME990-3F-VRK	3" Single Flange Internal Valve Complete Rebuild Kit		
	ME990-3F-SRK	3" Single Flange Internal Valve Seal Repair Kit		
	ME990-3F-PRK	3" Single Flange Internal Valve Stem Packing Repair Kit		
	ME990-3F-PGA	3" Single Flange Internal Valve Stem Packing Gland Assembly.		

	Part No.	Description			
	ME990-3F-109	3" Single Flange Internal Valve Outlet Flange Gasket - Stainless Steel			
	ME990-3F-110	3" Single Flange Internal Valve Mounting Stud (5-3/4" OAL B7 Xylan Coated)			
	ME990-3F-24-140	3" Modified Single & Double Flange Manual Operating Lever - Short			
	ME990-3F-24-150	3" & 4" Internal Valve Mounting Sleeve / Bushing			
	ME990-PRK	2" & 3" Internal Valve Stem Packing Repair Kit (less ME990-3F Series)			
	ME990-PGA	2" & 3" Internal Valve Packing Gland Assy. (less ME990-3F Series)			
	ME990-3F-109	3" Single Flange Internal Valve Outlet Flange Gasket - Stainless Steel			
	ME990-PRK	2" & 3" Internal Valve Stem Packing Repair Kit (less ME990-3F Series)			
	ME990-PGA	2" & 3" Internal Valve Packing Gland Assy. (less ME990-3F Series)			
	ME990-106-175	3" Internal Valve Excess Flow Spring - 175GPM (Purple)			
Internal Valves	ME990-106-250	3" Internal Valve Excess Flow Spring - 250GPM (Black)			
3" Flanged	ME990-106-300	3" Internal Valve Excess Flow Spring - 300GPM (Green)			
& Double Flanged	ME990-106-375	3" Internal Valve Excess Flow Spring - 375GPM (Yellow)			
Off-Set	ME990-106-400	3" Internal Valve Excess Flow Spring - 400GPM (Red)			
(Excelerator™)	ME990-106-475	3" Internal Valve Excess Flow Spring - 475GPM (Silver)			
,	ME990-106-500	3" Internal Valve Excess Flow Spring - 500GPM (White)			
	ME990-140	3" Manual Operating Lever - Standard			
	ME990-151	3" Internal Valve Tank Side Mounting Stud 3-1/2" OAL B7			
	ME990-160	Universal Internal Valve Fusible Link - 212° F.			
	ME930-244	3" Double Flange Stem Guide Bracket Screw #10-32			
	ME904SK-01	3" Modified Single & Double Flange Internal Valve Tank Side Mount Stud 3" OAL - B7			
	ME904SK-02	3" Internal Valve Mounting Stud Standard Hex Nut 3/4-10 B8			
	ME904S-3F-027	Excelerator 3" Double Flange Outlet/3" Modified Inlet Flange Gasket			
	ME990-3DF0-102 ME990-3DF0-103	Offset Stand-Off 1/2-13UNC-2A x 5/16-24UNF-2A x 1.67"OAL - SS Offset Gland Plug 1-3/8-12UNF-2A x 1-5/8"HX - SS			
	MEP147-01	Cable Connector Ring for 1-1/4" - 3" Internal Valves			
	MEP990-4F	Manual Latch For 4" Internal Valves			
	ME990-4F-VRK	4" Internal Valve Rebuild Kit			
	ME990-4F-SRK	4" Internal Valve Seal Repair Kit			
	ME990-4F-PRK	4" Internal Valve Stem Packing Repair Kit			
	ME990-4F-PGA	4" Internal Valve Stem Packing Gland Assy.			
	ME990-4F-146	4" Internal Valve Filter Screen Retain Bolt - 1/4-28			
	ME990-4F-153	4" Internal Valve Inlet Flange Gasket			
	ME990-4F-172	4" Internal Valve Outlet Flange Gasket			
	ME990-4F-106-375	4" Internal Valve Excess Flow Spring - 375GPM (Cyan)			
Internal Valves	ME990-4F-106-500	4" Internal Valve Excess Flow Spring - 500GPM (Black)			
4" Flanged					
(Excelerator™)	ME990-4F-106-650	4" Internal Valve Excess Flow Spring - 650GPM (Green)			
	ME990-4F-106-850	4" Internal Valve Excess Flow Spring - 850GPM (Yellow)			
	ME990-4F-106-1250	4" Internal Valve Excess Flow Spring - 1250GPM (Red)			
	ME990-4F-106-1500	4" Internal Valve Excess Flow Spring - 1500GPM (White)			
	ME990-4F-144	4" Internal Valve Filter Screen Perforated - Stainless Steel			
	ME990-4F-145	4" Internal Valve Filter Cap Perforated - Stainless Steel			
	ME990-4F-162	4" Internal Valve Filter Screen/Cap #5 MESH			
	ME990-4F-151	4" Internal Valve Mounting Stud 6-3/4"OAL B7 Xylan Coated			
	ME000 150				
	ME990-152	3" Modified & 4" Internal Valve Mounting Stud Heavy Hex Nut 3/4-10 B8			

	Part No.	Description
	ME990-4DFM-VRK	4DFM Internal Valve Rebuild Kit
Internal Valves	ME990-4DFM-SRK	4DFM Internal Valve Seal Repair Kit
4" & 6"	ME990-4DFM-PRK	4DFM & 6DFM Internal Valve Packing Repair Kit
Double Flanged	ME990-4DFM-PGA	4DFM & 6DFM Internal Valve Stem Packing Gland Assy.
(Excelerator™)	ME990-6DFM-VRK	6DFM Internal Valve Rebuild Kit
	ME990-6DFM-SRK	6DFM Internal Valve Seal Repair Kit
	ME530-03	ME530, ME531, ME532 and ME533 Series Key
Keys	ME578-02	ME530, ME531, ME532 and ME533 series key ME578 and ME600 Series Key
	ME461	1-5/8" UNS Female Thread Replacement Cap and Gasket for ME460 & ME462
Liquid	ME461S	1-5/8" UNS Female Thread Replacement Cap and Gasket for ME462S
Withdrawal	ME461SS	1-5/8" UNS Female Thread Replacement Cap and Gasket for ME462SS
Adapters &	ME458-03	ME458, ME460 and ME462 Series Nylon Gasket
Tank Valves	ME458-04	ME458 Series Nitrile 0-ring
	MEP449S-101	ME449EXS/22 Replacement Protective Weather Boot
Low Pressure	ME50-H	ME50P-2 and ME60P-2 Hose and Bell Assembly
Test Kits	ME60P-2-01	ME60P-2 Screw Driver to Adjust Gauge
	ME904S-3F-027	Replacement Excelerator 3" Double Flange Outlet/3" Modified Inlet Flange Gasket
	ME904S-4F-027	Replacement 4" Modified Flange Flexatalic Gasket For ME904S-4F
Manifold	ME904SK	Quad-Port, 3/4-10UNC Mounting Stud Kit W/Nuts - 8Studs
(Relief Valves)	ME904SK-02	Replacement 3" Internal Valve Mounting Stud Standard Hex Nut 3/4-10 B8
	MEV125-109	Replacement Plastic Rain Cap for MEV125 Series Relief Valves - Black
Moto-Seal	ME795-3-02	Replacement Tip Seal
	ME670-BRK	Replacement Bonnet Assembly for ME670, ME671, ME672 & ME673 Series Valves
	ME670-SRK	Replacement Seal Repair Kit for ME670, ME671, ME672 & ME673 Series Valves
	ME670-USRK	Replacement Upper Stem Seal Repair Kit for ME670, ME671, ME672 & ME673 Series
Multipurpose	ME670-HRK	Replacement Handle Repair Kit for ME670, ME671, ME672 & ME673 Series Valves
Withdrawal Valves	ME671IBC-BRK	Replacement Bonnet Assembly for ME671IBC Series Valves
	ME671IBC-SRK	Replacement Seal Repair Kit for ME671IBC Series Valves
	ME670-107	Replacement Data Plate for ME670DEX
	ME670-108	Replacement Data Plate for ME670DBC
	ME9101C1BRK	Complete ASME/DOT Valve Replacement Bonnet Assembly w/ Handwheel
	ME9101BRK	Replacement U niversal Bonnet Repair Assembly, Less Handwheel - Fits all MEC Service Valves
	ME9101C1-102	ASME/DOT Replacement Service Valve Handwheel - Zinc
Multi-Service	ME9101P5BRK	Bonnet Repair Kit, 3/4"MNPT Motor Fuel Service Valve
ASME Container	ME9101P5-109	Universal Replacement Handwheel Retaining Screw #10-32
Vapor Valves	ME9101P5-114	Universal Replacement Service Valve Bonnet Seal
	MES-1901S	Replacement Handle for MES-PVE3250C, 3250CLG. ALG7T, ADT-7, CLM, 1427B, 1447B & 2035A Series Valves
	ME662-102	Replacement Handle for ME662, 665, MES-3329, 3250BC, 2034CLT, 1447C & 1449 Series Valves
	ME662-901K	Replacement Double Check Fill Valve Kit for ME662
Multi-Service	ME663	Replacement Double Check Vapor Return Valve 3/4" MNPT x 1-1/4" ACME
ASME Container	MES-2030-100KIT	Fill Valve Repair Kit for MES-PVE2030BC Series Valves
Vapor Valves	MES-3329-13LH-KIT	Replacement Bonnet Kit for MES-PVE3329, 3250BC, 2030BC, 2033CLT, 2034CLT, 1447C & 1449 Series
	MES-3429-RK	Dual Bonnet O-Ring Repair Kit for MES-PVE2033CLDB, DLBD, 3250ALG7DB & 3329 Series Valves



	Part No.	Description
	568-110-01	Description POL O-ring
O-rings	ME220M-02	· · · · · · · · · · · · · · · · · · ·
	ME1002A	Motor Fuel Service Valve ME220M O-ring Male Hard Nose POL x 1/4" MNPT—Tailpiece Only
	ME1002A ME1002B	7/8" POL Nut
	ME1002B ME1002BLH	1-1/8" POL Nut
POL Adapters	ME1600AH	POL Hex Brass Ha ndwheel
1 OL Adapters	ME1600AT	POL Round Brass Handwheel
	ME1630-02	Plastic Handwheel for 7/8" POL Nut
	ME1630-03	Plastic Handwheel Spring
Quick Acting Cylinder Hose End Valves	ME777-129	Thread Cap for ME777 Filler Valve
1103e Liid Valves	ME983-SRK	Excelerator High Flow Railcar ESV - Seal Repair Kit - Nitrile
	ME983-VRK	Excelerator High Flow Railcar ESV - Complete Valve Repair Kit - Nitrile
Dailean FOV	ME983-119-150	Excelerator High Flow Railcar ESV - Replacement Excess Flow Spring 150 GPM (Black)
Railcar ESV		
(<i>Excelerator™</i>) High Flow	ME983-119-250	Excelerator High Flow Railcar ESV - Replacement Excess Flow Spring 250 GPM (Black)
nigh riow	ME983-119-500	Excelerator High Flow Railcar ESV - Replacement Excess Flow Spring 500 GPM (Black)
	ME983-121	Excelerator High Flow Railcar ESV - Replacement Quick Disconnect Nipple
Regulator Vent Kit	ME900-6	90° Regulator Vent Assembly w/ Filter
(Flex-Vent™)	ME960-106	Hose Clamp
(Fight Form)	ME960-107	Anchor Screw
	ME9101BRK	MEC Universal Bonnet Replacement Assembly w/o Handwheel
	ME9101C1BRK	MEC 100LB. Service Valve Bonnet Assy. w/ Handwheel
	ME9101P5BRK	MEC Engine Fuel Service Valve Bonnet Assy. w/ Handwheel
Service Valves	ME9101C1-102	Universal Replacement POL Service Valve Handwheel
	ME9101P5-105	Universal Replacement Motor Fuel Service Valve Handwheel
	ME9101P5-109	Replacement Handwheel Screw #10-32 - Stainless Steel
	ME9101P5-113	Replacement Engine Fuel Service Valve Name Plate
	ME9101P5-114	Universal Replacement Bonnet Seal - Nylon ME875S-16 Glass
	ME875S-16-05	
Sight Flow Swing	ME875S-16-06 ME875S-16-07	ME875S-16 Glass Gasket ME875S-16 Nitrile O-ring Seal
Check Valves	ME875S-24-05	ME875S-24 Glass
Check valves	ME875S-24-06	ME875S-24 Glass Gasket
	ME875S-24-07	ME875S-24 Nitrile O-ring Seal
Toggle Valves	ME791K	Non-Locking Series Bonnet Repair Kit
(Quick-Acting)	ME791K	Locking Series Bonnet Repair Kit
	i	
Transfer Angle Valves	ME815K	ME449S and ME449EXS Series Bonnet Assembly
Turbo-Flo LE™	ME807CRK	ME807/ME808 Coupling Repair Kit - Brass
Transfer /	ME807SCRK	ME807/ME808 Coupling Repair Kit - Steel
Shutoff Valve (ME807, ME808)	ME807HRK	ME807/808 Handle Repair Kit - Black
(IVILOU7, IVIEOUO)	ME807VRK	ME807-16 Valve Repair Kit
Turbo-Flo LE™	ME185	3-1/4" ACME Dust Plug with Lanyard
Transfer Valve	ME806CRK	ME806 Coupling Repair Kit
(ME806)	ME806HRK	ME806 Handle Repair Kit
	ME806VRK	ME806 Valve Repair Kit



	Part No.	Description
	ME663SRK	Replacement Upper Seal Repair Kit for ME663
Vapor Service	MES-1901S	MES-3250 Series Valve Shutoff Handwheel .375" ID x 2.00" OD - Aluminum
Valves	MES-3250-8LH-KIT	Bonnet Assy Kit for MES-PVE3250 & 2035A Series
	MES-3329-13LH-KIT	Bonnet Assy Kit for MES-PVE3250BC & PVE2030 Series
Vapor Equalizing Valves	ME663SRK	Replacement Upper Seal Repair Kit for ME663
	ME840CK	1-1/4" - 2" Classic Poppet with Nitrile O-rings Complete Repair Kit
	ME840CVK	1-1/4" - 2" Classic Poppet with FKM O-rings Complete Repair Kit
	ME840K	1-1/4" - 2" Standard Poppet with Nitrile O-rings Complete Repair Kit
	ME840VK	1-1/4" - 2" Standard Poppet with FKM O-rings Complete Repair Kit
	ME840-16-108-40	Bypass Valve Spring 20-40 PSI (Blue)
Versa-Fill™	ME840-16-108-70	Bypass Valve Spring 40-70 PSI (Green)
Bypass Valves	ME840-16-108-90	Bypass Valve Spring 70-90 PSI (Yellow)
Bypado varred	ME840-16-108-125	Bypass Valve Spring 90-125 PSI (Orange)
	ME840-16-108-150	Bypass Valve Spring 125-150 PSI (Red)
	ME845-HRK	Versa-Fill Bypass Handle Repair Kit
	ME845-PGA	Versa-Fill Bypass Packing Gland Assembly
	ME845-SRK	Versa-Fill Bypass Seal Repair Kit
	ME845-VRK	Versa-Fill Bypass Complete Valve Repair Kit
Wheel Chock Bracket	ME200B-103	Replacement Rubber Bumper Pad
Wheel chock blacket	ME200EXT	Wheel Chock Block 6" Standoff Extension Kit
	ME650-03/20	1/2" & 3/4" Y-Strainers 20 Mesh Screen
	ME650-03	1/2" & 3/4" Y-Strainers 40 Mesh Screen
	ME650-03/80	1/2" & 3/4" Y-Strainers 80 Mesh Screen
	ME652-03/20	1" Y-Strainer 20 Mesh Screen
	ME652-03	1" Y-Strainer 40 Mesh Screen
	ME652-03/80	1" Y-Strainer 80 Mesh Screen
	ME653-02/20	1-1/4" Y-Strainer 20 Mesh Screen
	ME653-02	1-1/4" Y-Strainer 40 Mesh Screen
	ME653-02/80	1-1/4" Y-Strainer 80 Mesh Screen
	ME654-03	1-1/2" Y-Strainer 40 Mesh Screen
	ME655-03/20	2" Y-Strainer 20 Mesh Screen
	ME655-03	2" Y-Strainer 40 Mesh Screen
Y-Strainers	ME655-03/80	2" Y-Strainer 80 Mesh Screen
1 oli dilicio	ME656-03	3" Y-Strainer 40 Mesh Screen
	ME656-03/80	3" Y-Strainer 80 Mesh Screen
	ME656S-3F-109	Replacement 3" Filter Flange Gasket
	ME656S-3F-110	Replacement 3" Filter Flange O-Ring
	ME656S-3F-901	Replacement 3" Flange Y-Strainer Filter
	ME656S-4F-108	Replacement 4" Filter Flange Gasket
	ME656S-4F-110	Replacement 4" Filter Flange O-Ring
	ME656S-4F-901	Replacement 4" Flange Y-Strainer Filter
	ME980SK-16	2" -300LB Flange Stud & Nut Kit
	ME980SK-24	3" & 4"-300LB Flange Stud & Nut Kit
	ME980SK-16-103	2"-300 LB Flange Spiral Wound Gasket
	ME904S-3F-027	3"-300 LB Flange Spiral Wound Gasket
	ME904S-4F-027	4"-300 LB Flange Spiral Wound Gasket



PRODUCTS BY PART NUMBER

568-110-01	139	ME220M-02	139	ME420	199	ME625-34	135
A1132	206	ME225	112	ME421	199	ME634-24	131
A1133		ME226		ME422		ME635 Series	
A1138		ME227		ME423		ME645G Series	
A1139		ME228		ME424		ME646 Series	
A6132		ME229 Series		ME425		ME650S-656S Series.	
A6133	206	ME229-EL	181	ME431 Series	135	ME662	173
A6138	206	ME233 Series	134	ME441 Series	135-136	ME663	171
A6139	206	ME239	136	ME442 Series	134	ME664	171
ME4H		ME250 Series		ME449 Series		ME664-24	
ME10BTK-04		ME251 Series		ME450		ME665	
ME10BTK-1-01		ME252-16 Series.		ME453		ME670 Series	
ME23 Series		ME262 Series		ME455		ME671D Series	
ME24 Series	205	ME270	134	ME458 Series	143-144	ME672D	169
ME26C	205	ME273 Series	134	ME460	143	ME673 Series	170
ME27 Series		ME275 Series	134	ME461		ME673DEX-6SP	
ME50ECO-2		ME277 Series		ME462 Series		ME680-8	
ME50P Series		ME284		ME474		ME690 Series	
						MEG90 Series	202
ME60-2		ME285		ME475 Series		ME691 Series	
ME60P Series		ME286		ME477		ME693 Series	
ME100	131	ME287	197	ME480 Series	202	ME707	112
ME101	131	ME295 Series	211	ME481	200, 202	ME708	112
ME106 Series	135	ME296 Series	211	ME483	197	ME7091	
ME108 Series		ME297 Series		ME484		ME710	
ME109 Series		ME298 Series		ME485		ME777 Series	
ME110 Series		ME299 Series		ME487		ME778 Series	
ME111 Series	131	ME301	196	ME488		ME779 Series	
ME112 Series	131	ME302	196	ME491	197	ME790	
ME120 Series	131	ME303	196	ME492	197	ME790SN	180
ME121S Series	131	ME304		ME493	197	ME790L	
ME130 Series		ME305		ME494		ME791 Series	105
						ME792 Series	
ME134WR/ME134SWR		ME306		ME496			
ME135		ME307		ME497 Series		ME796	
ME140	131	ME308		ME498 Series		ME800 Series	
ME141 Series	131	ME309-1	205	ME502 Series	133-134	ME806-16 Series	52
ME150 Series	131	ME312-5MV	194	ME503-16 Series	133-134	ME807-16 Series	
ME151 Series		ME318		ME503JT-16 Series		ME807PIB	
ME160 Series		ME319		ME503PIB		ME808-16 Series	
ME178 Series		ME322		ME504-24		ME808PIB	
ME179 Series		ME345	• • • • • •	ME508-24 Series		ME810 Series	
ME180 Series	136	ME348	195	ME515	183	ME810FSV Series	
ME181 Series	136	ME351	196	ME516 Series	183	ME813 Series	58-59
ME192	133	ME352	196	ME517 Series	191	ME815 Series	57
ME193	133	ME353 Series	196	ME518 Series	191	ME815-16LHK	
ME200 Series		ME354 Series		ME519 Series		ME815IBC-16	
ME200PIB		ME355 Series		ME520S-8		ME815P-16	
ME200PIBK		ME356 Series		ME521S-4		ME818 Series	
ME202 Series	139	ME357	196	ME530 Series	197	ME819 Series	58-59, 61
ME204	128, 139	ME388	184	ME540	76	ME820 Series	79
ME205 Series	113	ME390 Series	184	ME551	113	ME820FSV Series	123
ME205-013		ME392		ME552		ME821 Series	
ME206		ME392P		ME568		ME822 Series	
ME206-09		ME393 Series		ME569		ME823 Series	
ME207		ME393-1		ME570		ME824 Series	
ME207SF	113	ME393-2	184	ME571 Series	80	ME824IBC-16	
ME208SF	113	ME393EX Series	193	ME572 Series	80	ME824P-16	60
ME209 Series	133	ME394	183-184	ME574 Series	80	ME825 Series	
ME210		ME398		ME578 Series		ME825-3F	61
ME211						ME825-4F	
		ME399		ME600 Series		IVIEOZU-4F	03
ME212		ME412		ME601 Series		ME825IBC-16	60
ME213 Series		ME413		ME602-8		ME825P-16	60
ME214 Series	133	ME414	199	ME605-34	135	ME825P-16-4 Series	62
ME215 Series	134	ME415	199	ME611 Series	134	ME829	
ME216 Series		ME415-01		ME612 Series		ME830 Series	
ME217 Series		ME416		ME613		ME831 Series	
ME217PIB		ME417		ME614 Series		ME840 Series	
ME220 Series	180-181	ME418	199	ME623	134	ME841 Series	

MEB45 Series — 70-71 ME992-24 Series — 99 ME7323. — 207 MESR 1-2520 Series — 10 ME845 Series — 70-71 ME992-25 Fesries — 100 ME7325. — 207 MESR 1-2594 Series — 16 ME805S Series — 70 MESR 1-2594 Series — 64 ME805S Series — 70 MESR 1-2594 Series — 64 ME805S Series — 70 MESR 1-2594 Series — 64 ME805S Series — 70 MESR 1-2594 Series — 64 ME805S Series — 10 ME7327. — 20 MESR 1-2594 Series — 64 ME805S Series — 10 ME7327. — 20 MESR 1-2594 Series — 64 ME805S Series — 10 ME7328. — 20 MESR 1-252 Series — 10 ME7329. — 20 MESR 1-252 Series — 10 ME7329. — 20 MESR 1-252 Series — 10 ME7329. — 20 MESR 1-252 Series — 21 MESR 1-252 Series — 10 ME7329. — 20 MESR 1-252 Series — 21 MESR 1-252 Series — 10 ME7328. — 20 MESR 1-252 Series — 21 MESR 1-252 Series — 22 MESR 1-252 Series — 90 ME707 Series — 74 ME373. — 20 MESR 1-252 Series — 22 MESR 1-252 Series — 90 ME707 Series — 74 MESR 1-252 Series — 22 MESR 1-252 Series — 20 MESR 1-252 Series — 20 MESR 1-252 Series — 22 MESR 1	ME842 Series66, 82	ME992-12 Series	95	ME5931 Series	195	MEGR-1252 Series17
MEB45 Series — 70-71 Mc5092-22 Series — 100 Mc7325.— 207 McSR-1226H Series — 14 McB450S Series — 77 Mc9092-25 Series — 100 Mc7325.— 207 McSR-1290H Series — 46 McB450SS Series — 8 Mc9939-15 Series — 101 Mc7327.— 207 McSR-1290H Series — 48 McB950S Series — 101 Mc7327.— 207 McSR-1290H Series — 48 McB9510S Series — 101 Mc7327.— 207 McSR-1220H Series — 16 Mc7330.— 207 McSR-1220H Series — 16 Mc7330.— 207 McSR-1220H Series — 16 Mc7330.— 207 McSR-1220 Series — 17 Mc						
MEB456 Series — 70-71 ME90923-F Series — 100 ME7325. — 207 MEGR-1290H Series — 46 MEB565S Series — 68 ME9093-B L Series — 101 ME7327. — 207 MEGR-1290H Series — 46 MEB665 Series — 108 ME9093-E Series — 101 ME7327. — 207 MEGR-1205 Series — 18, 19 ME9093-E Series — 101 ME7329. — 207 MEGR-1205 Series — 21 MER665 Series — 30 ME943-2-F Series — 102 ME7339. — 207 MEGR-1205 Series — 21 ME804 Series — 30 ME943-E Series — 102 ME7339. — 207 MEGR-1205 Series — 21 MER6660 Series — 30 ME943-E Series — 103 ME7339. — 207 MEGR-1205 Series — 30 ME805 Series — 74 ME7332. — 207 MEGR-1205 Series — 32 ME8069 Series — 90 ME1075 Series — 74 ME334. — 181 MER69 Series — 90 ME1075 Series — 74 ME334. — 181 MER69 Series — 87 ME1032 — 208 ME9010 Series — 14 ME870-10-1 — 129 ME1332. — 208 ME9010 Series — 172 MEGR-16022 Series — 14 ME870-10-1 — 129 ME1332. — 208 ME91010 Series — 172 MEGR-16025 Series — 30 ME870-10-1 — 129 ME1332. — 208 ME91010 Series — 172 MEGR-16025 Series — 30 ME870-10-1 — 129 ME1332. — 208 ME91010 Series — 172 MEGR-16025 Series — 30 ME870-10-1 — 29 ME1332. — 208 ME91010 Series — 173 MEGR-16025 Series — 30 ME870-1 — 129 ME1332. — 208 ME91010 Series — 173 MEGR-16025 Series — 30 ME870-1 — 129 ME1332. — 208 ME91010 Series — 174 MEGR-16025 Series — 30 ME870-1 — 129 ME734 Series — 209 ME133 Series — 209 ME1032 Series — 209 ME873 Series — 209 ME1032 Series — 30 ME970-1 M						MEGR-1252H Series12
MEB93S Series		ME992S-2F Series	100	ME7325	207	MEGR-1289H Series46
MEB095 Series		ME992S-3F Series	100	ME7326	207	MEGR-1290H Series46
MEB095 Series	ME854S/ME855S Series68	ME993S-16 Series	101	ME7327	207	MEGR-1622 Series18, 19
MEB68AB Series				ME7329	207	MEGR-1622C Series21
MEB68HIB. .55 MET000 Series. .91 ME732. .207 MER6162EIS peries. .21 MEB69 Series. .90 MET075 Series. .74 MEB333. .207 MER676 Series. .13 ME070 Series. .87 ME1328. .208 MED000 Series. .49-50 MER676 Series. .14 ME070-10-1 .129 ME1331. .208 MED101C Series. .172 MEGR-1630. .43 MEB70-6-1 .129 ME1508. .195 MED101H Series. .172 MEGR-1632 Series. .31 MEB70SW-16. .89 ME1638. .195 MED101H Series. .178 MEGR-1632 Series. .31 MEB73 Series. .86 ME1645. .205 MEAD-BA. .209 MEGR-1632 Series. .31 MEB873 Series. .87 ME1658 Series. .205 ME742 Series. .204 MEGR-1642D-DF. .16 ME263 Series. .38 ME1653 Series. .205 ME742 Series. .203 MEGR-1642D-DF. .16	ME861S Series130	ME994S-2F Series	102	ME7330	207	MEGR-1622D Series16
ME869 Series	ME866-868 Series55	ME994S-3F Series	105	ME7331	207	MEGR-1622E Series23
ME869 Series	ME868MIB55			ME7332	207	MEGR-1622ED Series22
MEB70-10-1 129 ME1331. 208 ME9010 Series. 49-50 MEGR-1627 Series 43 MEB70-16-01 129 ME1332. 208 ME91010 Series. 172 MER67-6-1 129 ME1629. 1955 ME91011 Series. 172 MEGR-1632 Series. 27 MEB70-6-1 129 ME1629. 1955 ME91011 Series. 178 MEGR-1632 Series. 27 MEB70-6-1 129 ME1629. 1955 ME91011 Series. 178 MEGR-1632 Series. 37 MEB70-6-1 129 ME1638. 195 ME9101P Series. 178 MEGR-1632 Series. 30 MEB72 Series. 8.7 ME1641 Series. 195 ME-AD-B. 209 MEGR-1632T Series. 30 MEB73 Series. 8.6 ME1645. 205 ME7A-DB. 209 MEGR-1642-DFF. 2.0 MEB73 Series. 8.6 ME1645. 205 ME7A-DB. 209 MEGR-1642-DFF. 16 MEB73 Series. 8.8 ME1651 Series. 205 ME7A-DB. 209 MEGR-1642-DFF. 16 MEB73 Series. 8.8 ME1651 Series. 205 ME7A-DB. 209 MEGR-1642-DFF. 16 MEB73 Series. 8.8 ME1651 Series. 205 ME7A-BB. 209 MEGR-1642-DFF. 16 MEB73 Series. 8.8 ME1653 Series. 205 ME7A-Series. 204 MEGR-1652D Series. 16 ME898 Series. 8.8 ME1653 Series. 205 ME7A-Series. 203 MEGR-1652D Series. 16 ME898 Series. 8.8 ME1653 Series. 195 ME7A-Series. 203 MEGR-1652D Series. 16 ME898 Series. 8.8 ME1653 Series. 195 ME7A-Series. 203 MEGR-1652D Series. 16 ME898 Series. 8.8 ME1653 Series. 195 ME7A-Series. 203 MEGR-1652D Series. 39 ME5A-Series. 204 MEGR-1052E-DFH. 22 ME898 Series. 8.8 ME1653 Series. 195 ME7A-Series. 203 MEGR-1652D Series. 39 ME5A-Series. 204 MEGR-1052E-DFH. 22 ME898 Series. 30 MEGR-1652D Series. 39 ME5A-Series. 204 MEGR-1052E-DFH. 22 ME898 Series. 30 MEGR-1652D Series. 39 ME5A-Series. 204 MEGR-1052E-DFH. 22 ME596 Series. 39 ME5A-Series. 30 MEGR-1652D Series. 30 MEGR-1652D Seri		ME1005 Sereis	74	ME7333	207	MEGR-1622H Series13-14
MEB70-10-1	ME869 Series90	ME1075 Series	74	ME8346	181	MEGR-1622HT Series14
MEB70-10-1				ME9000 Series	49-50	MEGR-1627 Series43
MEB70F0-1 .129 MET029 .195 ME9101H Series .178 MEGR 1632F Series .31 MEB70SW-16 .89 ME1638 .195 ME101D Series .178 MECR 1622F Series .30 MEB73S Series .86 ME164F Series .195 ME-AD-AB .209 MEGR 1622F Series .20 ME874S Series .125 ME164F Sories .205 MEFAH - .204 MEGR 1632 Series .18 ME875S Series .83 ME165S Series .205 MEFAH - .204 MEGR 1652 Series .16 MEB82S Series .83 ME165S Series .195 MEFAH Series .203 MEGR 1652E DFH .22 MEB83S Series .83 ME165S Series .195 MEFAH Series .203 MEGR 1652E DFH .22 MEB902S Series .151 .195 ME165S Series .195 MEFAH Series .203 MEGR 102 Series .41 ME904S Series .157-159 ME165G Series .195 MEFAH Series .204 MEGR 102 Series		ME1331	208			MEGR-163043
MEBTOSW-16. 89 METG38 series. 195 METG41 Series. 178 MEGR-1527 Series. 30 MEBG7 Series. 86 METG45 Series. 205 ME-AD-B. 209 MEGR-1642-DFF. 20 MEBG7S-16. 125 METG45-78N. 205 MET-AB. 209 MEGR-1642-DFF. 16 MEBG8S Series. 126 METG50 Series. 205 MEF44 Series. 203 MEGR-1652 Series. 18 MEBBS Series. 83 METG53 Series. 195 MEF44 Series. 204 MEGR-1652 DePt- 22 MEBBS Series. 83 METG55 Series. 195 MEF48 Series. 204 MEGR-1652E-DFH. 22 MEBBS Series. 189 MET665 Series. 195 MEF46 Series. 203 MEGR-1652E-DFH. 22 MEB90PIB. 78 MET655 Series. 195 MEF46 Series. 203 MEGR-1020Fer. 33 ME903S Series. 159.19 ME1665 Series. 196 MEF55 Series. 204 MEGR-121 Series. 39	ME870-16-01129	ME1332	208	ME9101D Series	172	MEGR-1632 Series27
MEB72 Series 87 ME1641 Series 195 ME-AD-BA 209 MEGR142PF 20 MEB73S Series 126 ME164578N 205 MEFA1-6 204 MEGR15S Series 126 ME1650 Series 205 MEFA1-6 204 MEGR15S Series 18 ME882S Series 33 ME1653 Series 203 MEFA4 Series 204 MEGR16522 Series 18 ME882S Series 33 ME1653 Series 195 MEFA4 Series 203 MEGR1652E-DFH 22 MEB841-16 84 ME1655 Series 195 MEFA8 Series 203 MEGR1652E-DFH 22 ME902D Series 158-159 ME1653 Series 195 MEFA8 Series 203 MEGR152D-Series 37 ME902S Series 157-159 ME1650 Series 186 MEP216 Series 204 MEGR-11310F 42 ME930 Series 157-159 ME1662 Series 186 ME-GA30NO 209 MEGR-11310F 42 ME931 Series 150 ME15133 ME1663 Seri	ME870-6-1129	ME1629	195	ME9101H Series	178	MEGR-1632E Series31
MEB73S Series 86 ME164578N. 205 MEA19-16. 204 MEGR16578N. 15 ME1650 Series 125 ME1650 Series 205 MEF42 Series 203 MEGR1652D Series 16 MEB80 Series 33 ME1651 Series 205 MEF44 Series 203 MEGR1652D Series 16 ME883S Series 33 ME1654 Series 195 MEF48 Series 203 MEGR1652EPDFFH 22 ME880 Files 33 ME1656 Series 195 MEF48 Series 203 MEGR1652EPDFFH 22 ME880 Files 198 ME1655 Series 195 MEF648 Series 204 MEGR-102407106 Series .42 ME903S Series 158-159 ME1607 Series 186 MEF54 Series 204 MEGR-1102 Series .42 ME904S Series 157-159 ME1661 Series 186 ME-6,30N 209 MEGR-130 Series .42 ME930 Series 150,151-153 ME1663 Series 186 ME-6,30N 209 MEGR-130 Series .44 <td< td=""><td>ME870SW-1689</td><td>ME1638</td><td>195</td><td>ME9101P Series</td><td>178</td><td>MEGR-1632T Series30</td></td<>	ME870SW-1689	ME1638	195	ME9101P Series	178	MEGR-1632T Series30
MEB73S Series 86 ME164578N. 205 MEA19-16. 204 MEGR16578N. 15 ME1650 Series 125 ME1650 Series 205 MEF42 Series 203 MEGR1652D Series 16 MEB80 Series 33 ME1651 Series 205 MEF44 Series 203 MEGR1652D Series 16 ME883S Series 33 ME1654 Series 195 MEF48 Series 203 MEGR1652EPDFFH 22 ME880 Files 33 ME1656 Series 195 MEF48 Series 203 MEGR1652EPDFFH 22 ME880 Files 198 ME1655 Series 195 MEF648 Series 204 MEGR-102407106 Series .42 ME903S Series 158-159 ME1607 Series 186 MEF54 Series 204 MEGR-1102 Series .42 ME904S Series 157-159 ME1661 Series 186 ME-6,30N 209 MEGR-130 Series .42 ME930 Series 150,151-153 ME1663 Series 186 ME-6,30N 209 MEGR-130 Series .44 <td< td=""><td>ME872 Series87</td><td>ME1641 Series</td><td>195</td><td>ME-AD-AB</td><td>209</td><td>MEGR-1642-DFF20</td></td<>	ME872 Series87	ME1641 Series	195	ME-AD-AB	209	MEGR-1642-DFF20
MEB80 Series 126 ME1650 Series 205 MEF42 Series 203 MECR-1652D Series 16 ME880 Series 83 ME1653 Series 195 ME744 Series 203 MECR-1652E-DFH 22 MER83S Series 83 ME1653 Series 195 ME746 Series 203 MECR-1652E-DFH 22 MER83S Series 84 ME1655 Series 195 ME746 Series 203 MECR-1912 Series 204 MECR-1912 Series 39 MES90S Series 157 ME1665 Series 195 ME748 Series 204 MECR-1912 Series 39 ME902S Series 157 ME1660 Series 186 ME754 Series 204 MECR-1913 MECR-1913 Series 39 ME903 Series 157 ME1660 Series 186 ME-6A300N 209 MECR-1913 Series 39 MEGR-1913 Series 39 MECR-1913 Series 39 MESR-1913 Series 39 MESR-1913 Series 39 MESR-1913 Series 30		ME1645	205	ME-AD-BA	209	MEGR-1642D-DFF16
MEB82/S Series	ME874S-16125	ME1645-78N	205	MEF41-6	204	MEGR-1652 Series18
MEB83S Series	ME875S Series126	ME1650 Series	205	MEF42 Series	203	MEGR-1652D Series16
MEB83S Series .83 ME1656 Series .195 MEF48 Series .203 MEGR-1912 Series .34 MEB80-16 .84 ME1655 Series .195 ME749 Series .203 MEGR-2104/21/05 Series .34 ME902S Series .157-159 ME1660 Series .185 MEF53 Series .203 MEGR-6120 Series .39 ME903S Series .157-159 ME1660 Series .186 MEF216 Series .204 MEGR-6121 Series .39 ME904SK .157-159 ME1661 Series .186 ME-GA30N .209 MEGR-11301F. .42 ME904SK .157-153 ME1662 Series .186 ME-GA30N .209 MEGR-RVB. .343 ME930D Series .150, 151-153 ME1663 Series .186 ME-GA5N .209 ME1675 Series .44 ME931 .150 ME1665 Series .186 ME-GA5N .209 MEH25 Series .140 ME940 Series .192 ME1680 Series .186 ME-GMC4-Series .194 MEH575 Series .167 </td <td>ME880 Series83</td> <td>ME1651</td> <td>205</td> <td>MEF44 Series</td> <td>204</td> <td>MEGR-1652E-DFH23</td>	ME880 Series83	ME1651	205	MEF44 Series	204	MEGR-1652E-DFH23
MEB89PIB 78	ME882S Series83	ME1653 Series	195	MEF46 Series	203	MEGR-1652ED-DFH22
MEB89PIB 78	ME883S Series83	ME1654 Series	195	MEF48 Series	203	MEGR-1912 Series37
MESP032 Series		ME1655 Series	195	MEF49 Series	204	MEGR-2104/2106 Series41
MESP03S Series. 157-159 ME1660 Series. 186 ME7216 Series. 204 MEGR-C13200 Series. 42 ME904S Series. 157-159 ME1661 Series. 186 ME-GA300N. 209 MEGR-C3200 Series. 44 ME930D Series. 148-149 ME1663 Series. 186 ME-GA5WCN. 209 MEHS-S 20 MERS-S 20 MEHS-S 20 MERS-S 107 MEHS-S 20 MEHS-S 167 MEHS-S 20 MERS-S 107 MEHS-S 20 MERS-S 102 MERS-S 107 MEHS-S 20 MEHS-S <	ME890PIB78	ME1656 Series	195	MEF54 Series	203	MEGR-6120 Series39
ME904S Series 157-159	ME902S Series158-159	ME1657	195	MEF55 Series	204	MEGR-6121 Series39
ME904SK 157 ME1662 Series 186 ME-GA30NN 209 MEGR-ST202 Series 34-35 ME930 Spriess 150, 151-153 ME1664 Series 186 ME-GA5SWCN 209 MEGR-ST202 Series 44 ME930 DD Series 148-149 ME1664 Series 186 ME-GA5N 209 MEHSA 210 ME931 150 ME1665 Series 186 ME-GASN 209 MEHSS Series 143,167 ME931 Series 150 ME1669 Series 186 ME-GMC4 194 MEH50 Series 167 ME951 Series 192 ME1680 Series 186 ME-GMC4 194 MEH725 Series 167 ME952 Series 192 ME1680 Tables 187 MEGR-100C 24 MEH225 Series 132 ME960 Series 28 ME1684 195 MEGR-100C 24 MEH523 165 ME990 Series 120 ME1687** 186 MEGR-130-50 38,112 MEH503 165 ME990 Series 120 <	ME903S Series157-159	ME1660 Series	186	MEF216 Series	204	MEGR-11301F42
ME904SK 157 ME1662 Series 186 ME-GA30NN 209 MEGR-ST202 Series 34-35 ME930 Spriess 150, 151-153 ME1664 Series 186 ME-GA5SWCN 209 MEGR-ST202 Series 44 ME930 DD Series 148-149 ME1664 Series 186 ME-GA5N 209 MEHSA 210 ME931 150 ME1665 Series 186 ME-GASN 209 MEHSS Series 143,167 ME931 Series 150 ME1669 Series 186 ME-GMC4 194 MEH50 Series 167 ME951 Series 192 ME1680 Series 186 ME-GMC4 194 MEH725 Series 167 ME952 Series 192 ME1680 Tables 187 MEGR-100C 24 MEH225 Series 132 ME960 Series 28 ME1684 195 MEGR-100C 24 MEH523 165 ME990 Series 120 ME1687** 186 MEGR-130-50 38,112 MEH503 165 ME990 Series 120 <		ME1661 Series	186	ME-GA30N	209	MEGR-CS1200 Series44
ME930DD Series	ME904SK157	ME1662 Series	186	ME-GA300N	209	MEGR-RVB34-35
ME931 1.50 ME1665 Series 186 ME-GASM 209 MELSS Series 143,167 ME940 Series 150, 151-153 ME1669 Series 186 ME-GMC4 Series 194 MEH50 Series 167 ME951 Series 192 ME1680 Series 186 ME-GMCL4 194 MEH275 Series 167 ME952 Series 192 ME1680 Series 186 ME-GMCL4 194 MEH275 Series 132, 143, 167 ME952 Series 192 ME1680 Series 187 MEGR-130 Series 44 MEH50S Series 167 ME970P 196 ME1684 188 195 MEGR-130 Series 38 MEH502 165 ME980 Series 120 ME1687 205 MEGR-130 Series 40 MEL256B 138 ME980-906 Series 120 ME1689 20 205 MEGR-130 Series 40 MEL256B 138 ME980-906 Series 120 ME1689 5890 187 MEGR-198 Series 40 MEL2402 Series 132 ME980 Series <td>ME930 Series150, 151-153</td> <td>ME1663 Series</td> <td>186</td> <td>ME-GA35WCN</td> <td>209</td> <td>MEGR-S1202 Series44</td>	ME930 Series150, 151-153	ME1663 Series	186	ME-GA35WCN	209	MEGR-S1202 Series44
ME932 150 ME1669 Series. 186-187 ME-GMC4 Series. 194 MEH50 Series. 167 ME940 Series. 150, 151-153 ME1679 Series. 186 ME-GMC6. 194 MEH75 Series. 167 ME951 Series. 192 ME1680 Tess. 187 MEGR-HISRI Series. 44 MEH501 Series. 123, 143, 167 ME952-07. 191 ME1680-128 Series. 187 MEGR-HISRI Series. 44 MEH501 Series. 167 ME960 Series. 28 ME1684. 195 MEGR-130 Series. 38 MEH502. 165 ME990 Series. 120 ME1684.*Y. 186 MEGR-130-50. 38, 112 MEH503. 165 ME980 Series. 120 ME1687. 205 MEGR-164 Series. 40 MEJ25GB. 138 ME980-905.** 114 ME1689. 205 MEGR-164 Series. 40 MEJ400 Series. 132, 143 ME980C Series. 120 ME1689-5890 187 MEGR-198 Series. 47 MEJ401 Series. 142	ME930DD Series148-149	ME1664 Series	186	ME-GA5	209	ME-HSA210
ME940 Series. 150, 151-153 ME1679 Series. 167 ME951 Series. 192 ME1680 Series. 186 ME-GMCL4. 194 MEH75 Series. 132 (143, 167) ME952 Series. 192 ME1680 Series. 187 MEGR-100C. 24 MEH58. 210 ME960 Series. 28 ME1684. 195 MEGR-100C. 24 MEH58. 210 ME960 Series. 28 ME1684. 195 MEGR-130-50. 38, 112 MEH580. 165 ME990 Series. 120 ME1687. 205 MEGR-130-50. 38, 112 MEH503. 165 ME980-905. 114 ME1689. 205 MEGR-175CS series. 33 MEJ400 Series. 133 ME980-906."X". 114 ME1689-S890. 187 MEGR-198H Series. 42 MEJ401 Series. 142 ME980 Series. 120 ME1689-S890. 187 MEGR-198 Series. 47 MEJ402S-120. 141 ME980 Series. 121 ME1689-S899. 187 MEGR-218.<	ME931150			ME-GA5N	209	MEH25 Series143,167
ME951 Series .192 ME1680 Series .186 ME-GMCL4 .194 MEH225 Series .132, 143, 167 ME952-07 .191 ME1680-12B Series .187 MEGR-1HSRL Series .44 MEH501 Series .167 ME970- .196 ME1683 .195 MEGR-130 Series .38 MEH502 .165 ME970P. .196 ME1684"X" .186 MEGR-130-50 .38, 112 MEH503 .165 ME980 Series .120 ME1687" .205 MEGR-130-50 .38, 112 MEH503 .165 ME980 Series .120 ME1689" .205 MEGR-130-50 .38, 112 MEH503 .165 ME980 Series .120 ME1689" Series .205 MEGR-198 Series .40 MEJ2.5GB .133 ME980 OS Series .121 ME1689 -5B90 .187 MEGR-198 Series .42 MEJ401 Series .142 ME980 Series .121 ME1689 -5B90 .187 MEGR-218 Series .47 MEJ402S Series .130 MEJ401 Series		ME1669 Series	186-187	ME-GMC4 Series	194	MEH50 Series167
ME952 Series .192 ME1680-12B Series .187 MEGR-HOC .24 MEH501 Series .167 ME952-07 .191 ME1683 .195 MEGR-100C .24 ME-HSB .210 ME960 Series .28 ME1684 .195 MEGR-130-Sories .38 MEH503 .165 ME980 Series .120 ME1687 .205 MEGR-130-50 .38, 112 MEH503 .165 ME980-905 .114 ME1689 .205 MEGR-175CS Series .33 MEJ400 Series .132,143 ME980-906-"X" .114 ME1689-"X" Series .177-187 MEGR-198H Series .42 MEJ400 Series .132,143 ME980-906-"X" .114 ME1689-5890 .187 MEGR-198H Series .42 MEJ401 Series .142 ME980SAR-4DFM .121 ME1689-6890 .187 MEGR-299 Series .47 MEJ402 Series .130,143 ME981 Series .124 ME1690 Series .195 MEGR-230 Series .36 MEJ410 Series .101 <tr< td=""><td>ME940 Series150, 151-153</td><td>ME1679 Series</td><td>186</td><td>ME-GMC6</td><td>194</td><td>MEH75 Series167</td></tr<>	ME940 Series150, 151-153	ME1679 Series	186	ME-GMC6	194	MEH75 Series167
ME952-07. 191 ME1683 195 MEGR-100C. 24 ME-HSB. 2.10 ME970P. 196 ME1684. 195 MEGR-130-50. 38, 112 MEH502. 165 ME970P. 196 ME1684*Y". 186 MEGR-130-50. 38, 112 MEH503. 165 ME980-905. 114 ME1689. 205 MEGR-164 Series. 40 MEJ2-5GB. 138 ME980-905.*** 114 ME1689. 205 MEGR-175CS Series. 33 MEJ400 Series. 121,43 ME980-906.*** 114 ME1689. 205 MEGR-198H Series. 42 MEJ400 Series. 132,143 ME980 Series. 120 ME1689.5890. 187 MEGR-199 Series. 47 MEJ401 Series. 142 ME980 Series. 121 ME1699.5890. 187 MEGR-218. 36 MEJ402S. 130,143 ME980 Series. 121 ME1699 Series. 195 MEGR-230 Series. 36 MEJ410 Series. 141 ME981 Series. 124<	ME951 Series192	ME1680 Series	186	ME-GMCL4	194	MEH225 Series132, 143, 167
ME960 Series .28 ME1684 "Y" 186 MEGR-130 Series .38 MEH502 .165 ME970P. 196 ME1684" "Y" 186 MEGR-130-50 .38, 112 MEH503 .165 ME980 Series 120 ME1687 .205 MEGR-146 Series .40 MEJ2 SGB .138 ME980-905 .114 ME1689 .205 MEGR-175CS Series .33 MEJ400 Series .132,143 ME980-906"-X" .114 ME1689-Fises .17-187 MEGR-198H Series .42 MEJ400 Series .132,143 ME980 Series .120 ME1695-B90 .187 MEGR-198H Series .42 MEJ401 Series .141 ME980 SAR-4DFM .121 ME1698-G890 .187 MEGR-218 .36 MEJ402S-120 .141 ME981 Series .124 ME1691 Series .195 MEGR-230 Series .36 MEJ415 Series .144 ME982 Series .124 ME1692 Series .195 MEGR-253 Series .34 MEJ415 Series .144	ME952 Series192	ME1680-12B Series.	187	MEGR-1HSRL Series	44	MEH501 Series167
ME970P. .196 ME1684 "X" .186 MEGR-130-50. .38, 112 MEH503. .165 ME980 Series. .120 ME1687. .205 MEGR-175CS Series. .40 MEJ25GB. .138 ME980-905. .114 ME1689. .205 MEGR-175CS Series. .33 MEJ400 Series. .132,143 ME980-906"-X" .114 ME1689-SB90. .187 MEGR-198H Series. .42 MEJ401Series. .142 ME980SAR-4DFM. .121 ME1689-6B90. .187 MEGR-199 Series. .47 MEJ402S. .130,143 ME980SAR-6DFM. .121 ME1690 Series. .195 MEGR-230 Series. .36 MEJ410 Series. .141 ME981 Series. .124 ME1691 Series. .196 MEGR-231 .36 MEJ410 Series. .144 ME982 Series. .124 ME1691 Series. .195 MEGR-231 .36 MEJ500. .138 ME990-10 Series. .122 ME1695 Series. .204 MEGR-253 Series. .34 MEJ500. .138	ME952-07191	ME1683	195	MEGR-100C	24	ME-HSB210
ME980 Series 120 ME1687 205 MEGR-164 Series 40 MEJ2.5GB 138 ME980-905 114 ME1689 205 MEGR-175CS Series 33 MEJ400 Series 132,143 ME980-906-"X" 114 ME1689-"X" Series 177-187 MEGR-198H Series 42 MEJ401 Series 142 ME980C Series 120 ME1689-5B90 187 MEGR-199 Series 47 MEJ402S 130,143 ME980SAR-6DFM 121 ME1689-6B90 187 MEGR-218 36 MEJ402S-120 141 ME981 Series 124 ME1691 Series 195 MEGR-230 Series 36 MEJ410 Series 141 ME981 Series 124 ME1691 Series 196 MEGR-230 Series 36 MEJ410 Series 144 ME982 Series 124 ME1692 195 MEGR-230 Series 34 MEJ500 138 ME983-16 Series 122 ME1695 Series 204 MEGR-230 Series 35 MEJ500 138 ME990-10 Series </td <td>ME960 Series28</td> <td>ME1684</td> <td>195</td> <td>MEGR-130 Series</td> <td>38</td> <td>MEH502165</td>	ME960 Series28	ME1684	195	MEGR-130 Series	38	MEH502165
ME980-905. 114 ME1689. 205 MEGR-175CS Series. 33 MEJ400 Series. 132,143 ME980-906-"X" 114 ME1689-"X" Series. 177-187 MEGR-1981 Series. 42 MEJ401 Series. 142 ME980SAR-4DFM. 121 ME1689-6B90. 187 MEGR-199 Series. 47 MEJ402S. 130,143 ME980SAR-4DFM. 121 ME1689-6B90. 187 MEGR-218. 36 MEJ402S-120. 141 ME981 Series. 124 ME1691 Series. 195 MEGR-230 Series. 36 MEJ410 Series. 144 ME982 Series. 124 ME1691 Series. 196 MEGR-230 Series. 36 MEJ415 Series. 141 ME983-16 Series. 124 ME1692. 195 MEGR-235 Series. 34 MEJ415 Series. 141 ME990-10 Series. 122 ME1695 Series. 204 MEGR-291 Series. 35 MEJ500. 138 ME990-10 Series. 92 ME1699. 196 MEGR-295 Series. 35 MEJ501. 138	ME970P196			MEGR-130-50	38, 112	MEH503165
ME980-906-"X" 114 ME1689-"X" Series 177-187 MEGR-198H Series 42 MEJ401Series 142 ME980C Series 120 ME1689-5890 187 MEGR-199 Series 47 MEJ402S 130,143 ME980SAR-4DFM 121 ME1689-6B90 187 MEGR-218 36 MEJ402S-120 141 ME980SAR-6DFM 121 ME1690 Series 195 MEGR-230 Series 36 MEJ410 Series 141 ME981 Series 124 ME1691 Series 196 MEGR-231 Series 36 MEJ410 Series 144 ME982 Series 124 ME1691 Series 196 MEGR-231 Series 36 MEJ410 Series 144 ME983 Series 124 ME1692 195 MEGR-231 Series 34 MEJ410 Series 144 ME983 Series 122 ME1695 Series 204 MEGR-291 Series 35 MEJ500 138 ME990-10 Series 92 ME1699 196 MEGR-295 Series 35 MEJ501 138 ME990-10				MEGR-164 Series	40	
ME980C Series. 120 ME1689-5B90. 187 MEGR-199 Series. 47 MEJ402S. 130,143 ME980SAR-4DFM 121 ME1689-6B90. 187 MEGR-218. 36 MEJ402S-120. 141 ME980SAR-6DFM 121 ME1690 Series. 195 MEGR-230 Series. 36 MEJ410 Series. 144 ME981 Series 124 ME1691 Series. 196 MEGR-231. 36 MEJ410 Series. 144 ME982 Series 124 ME1691 Series. 195 MEGR-231. 36 MEJ410 Series. 144 ME983 16 Series. 122 ME1695 Series. 204 MEGR-291 Series. 34 MEJ500. 138 ME990-10 Series. 92 ME1695 Series. 204 MEGR-295 Series. 35 MEJ501. 138, 209 ME990-10 Series. 92 ME1690 Series. 198 MEGR-295 Series. 35 MEJ502. 138 ME990-10-902. 114 ME1700 Series. 198 MEGR-295 Series. 35 MEJ502. 138	ME980-905114	ME1689	205	MEGR-175CS Series	33	MEJ400 Series132,143
ME980SAR-4DFM 121 ME1689-6B90 187 MEGR-218 36 MEJ402S-120 141 ME980SAR-6DFM 121 ME1690 Series 195 MEGR-230 Series 36 MEJ410 Series 141 ME981 Series 124 ME1691 Series 196 MEGR-231 36 MEJ415 Series 144 ME982 Series 124 ME1692 195 MEGR-253 Series 34 MEJ500 138 ME983-16 Series 122 ME1692 196 MEGR-291 Series 34 MEJ501 138, 209 ME990-10 Series 92 ME1699 196 MEGR-295 Series 35 MEJ501 138, 209 ME990-16 Series 92 ME1699 196 MEGR-298 Series 35 MEJ502 138 ME990-16 Series 96 ME1701 Series 198 MEGR-300 Series 35 MEJ503 138 ME990-16 Series 96 ME1702 Series 198 MEGR-350 Series 35 MEJ503 138 ME990-16 Series 96		ME1689-"X" Series	177-187	MEGR-198H Series	42	MEJ401Series142
ME980SAR-6DFM. 121 ME1690 Series 195 MEGR-230 Series. 36 MEJ410 Series. 141 ME981 Series. 124 ME1691 Series 196 MEGR-231 36 MEJ415 Series. 144 ME982 Series. 124 ME1692. 195 MEGR-253 Series. 34 MEJ500. 138 ME993-16 Series. 122 ME1695 Series. 204 MEGR-291 Series. 35 MEJ501. 138, 209 ME990-10 Series. 92 ME1699. 196 MEGR-295 Series. 35 MEJ502. 138 ME990-10-902. 114 ME1700 Series. 198 MEGR-298 Series. 35 MEJ503. 138 ME990-16 Series. 96 ME1701 Series. 198 MEGR-300 Series. 32 MEJ504. 138 ME990-3F Series. 96 ME1702 Series. 198 MEGR-350 Series. 38 MEJ503. 138 ME990-3F Series. 103 ME1704B. 198 MEGR-360. 38 MEJ510. 138 ME990-3F Ser		ME1689-5B90	187			
ME981 Series. 124 ME1691 Series. 196 MEGR-231 36 MEJ415 Series. 144 ME982 Series. 124 ME1692 195 MEGR-253 Series. 34 MEJ500 138 ME983-16 Series. 122 ME1695 Series. 204 MEGR-291 Series. 35 MEJ501 138 209 ME990-10 Series. 92 ME1699 196 MEGR-295 Series. 35 MEJ502 138 ME990-10-902 114 ME1700 Series. 198 MEGR-298 Series. 35 MEJ503 138 ME990-16 Series. .96 ME1701 Series. 198 MEGR-300 Series. 32 MEJ503 138 ME990-24 Series. .96 ME1702 Series. 198 MEGR-300 Series. 32 MEJ504 138 ME990-3F Series. .103 ME1704B. 198 MEGR-350 Series. 38 MEJ510 138 ME990-4F Series. .107 ME1704B. .198 MEGR-350 Series. .38 MEJ510 138 ME9	ME980SAR-4DFM121	ME1689-6B90	187	MEGR-218	36	MEJ402S-120141
ME982 Series. 124 ME1692. 195 MEGR-253 Series. 34 MEJ500. 138 ME983-16 Series. 122 ME1695 Series. 204 MEGR-291 Series. 35 MEJ501. 138, 209 ME990-10 Series. 92 ME1699. 196 MEGR-295 Series. 35 MEJ502. 138 ME990-10-902. 114 ME1700 Series. 198 MEGR-295 Series. 35 MEJ502. 138 ME990-16 Series. 96 ME1701 Series. 198 MEGR-300 Series. 32 MEJ504. 138 ME990-24 Series. 96 ME1702 Series. 198 MEGR-350 Series. 32 MEJ505. 138 ME990-3F Series. 103 ME1704B. 198 MEGR-350 Series. 38 MEJ505. 138 ME990-4F Series. 107 ME1705A. 198 MEGR-360. 38 MEJ510. 138 ME990S-2DFM Series. 97 ME2130. 25-26, 29-30 MEGR-861. 33, 35, 35 MEJ512. 138 ME990S-2F-16	ME980SAR-6DFM121	ME1690 Series	195	MEGR-230 Series	36	MEJ410 Series141
ME983-16 Series 122 ME1695 Series 204 MEGR-291 Series 35 MEJ501 138, 209 ME990-10 Series .92 ME1699 .196 MEGR-295 Series .35 MEJ502 .138 ME990-10-902 .114 ME1700 Series .198 MEGR-298 Series .35 MEJ503 .138 ME990-16 Series .96 ME1701 Series .198 MEGR-300 Series .32 MEJ504 .138 ME990-24 Series .96 ME1702 Series .198 MEGR-350 Series .32 MEJ505 .138 ME990-3F Series .103 ME1704 ME .198 MEGR-350 Series .38 MEJ510 .138 ME990-4F Series .103 ME1705A .198 MEGR-360 .38 MEJ510 .138 ME990S-2DFM Series .97 ME2130 .25-26, 29-30 MEGR-861 .33, 35 MEJ512 .138 ME990S-3DFM Series .97 ME2131 .204 MEGR-862 .33, 35, 35 MEJ513 .138 ME990S-3DFM	ME981 Series124	ME1691 Series	196	MEGR-231	36	MEJ415 Series144
ME990-10 Series 92 ME1699 196 MEGR-295 Series 35 MEJ502 138 ME990-10-902 114 ME1700 Series 198 MEGR-298 Series 35 MEJ503 138 ME990-16 Series 96 ME1701 Series 198 MEGR-300 Series 32 MEJ504 138 ME990-24 Series 96 ME1702 Series 198 MEGR-350 Series 38 MEJ505 138 ME990-3F Series 103 ME1704B 198 MEGR-351 38 MEJ505 138 ME990-4F Series 107 ME1705A 198 MEGR-360 38 MEJ510 138 ME990-2DFM Series 107 ME2130 25-26, 29-30 MEGR-861 33, 35 MEJ511 138 ME990S-2F-16 Series 97 ME2131 204 MEGR-862 33, 35, 35 MEJ512 138 ME990S-3DFM Series 105 ME2132 204 MEGR-900 33, 35, 35 MEJ516 138 ME990S-3DFM Series 105 ME3	ME982 Series124			MEGR-253 Series	34	MEJ500138
ME990-10-902 114 ME1700 Series 198 MEGR-298 Series .35 MEJ503 138 ME990-16 Series .96 ME1701 Series .198 MEGR-300 Series .32 MEJ504 .138 ME990-24 Series .96 ME1702 Series .198 MEGR-350 Series .38 MEJ505 .138 ME990-3F Series .103 ME1704B .198 MEGR-351 .38 MEJ510 .138 ME990-4F Series .107 ME1705A .198 MEGR-360 .38 MEJ510 .138 ME990S-2DFM Series .97 ME2130 .25-26, 29-30 MEGR-861 .33, 35 MEJ512 .138 ME990S-3F-16 Series .97 ME2131 .204 MEGR-862 .33, 35, 35 MEJ513 .138 ME990S-3DFM Series .105 ME3162 Series .129 MEGR-1122H Series .09 MEJ520 .138 ME990S-3PF-24 Series .106 ME3194C .90 MEGR-1122H Series .10 MEJ524 .138 ME990S-3F-24 Series .105 ME3197C .90 MEGR-1133 Series .45 <td< td=""><td></td><td>ME1695 Series</td><td>204</td><td>MEGR-291 Series</td><td>35</td><td>· · · · · · · · · · · · · · · · · · ·</td></td<>		ME1695 Series	204	MEGR-291 Series	35	· · · · · · · · · · · · · · · · · · ·
ME990-16 Series .96 ME1701 Series .198 MEGR-300 Series .32 MEJ504 .138 ME990-24 Series .96 ME1702 Series .198 MEGR-350 Series .38 MEJ505 .138 ME990-3F Series .103 ME1704B .198 MEGR-351 .38 MEJ510 .138 ME990-4F Series .107 ME1705A .198 MEGR-360 .38 MEJ511 .138 ME990S-2DFM Series .97 ME2130 .25-26, 29-30 MEGR-861 .33, 35 MEJ512 .138 ME990S-3PFM Series .97 ME2131 .204 MEGR-862 .33, 35, 35 MEJ513 .138 ME990S-3DFM Series .105 ME2132 .204 MEGR-900 .33, 35, 35 MEJ516 .138 ME990S-3DFM Series .105 ME3162 Series .129 MEGR-1122H Series .09 MEJ520 .138 ME990S-3F-24 Series .106 ME3194C .90 MEGR-1222H Series .10 MEJ524 .138 ME990S-3F-24 Series .105 ME3197C .90 MEGR-1133 Series .45 <t< td=""><td>ME990-10 Series92</td><td>ME1699</td><td>196</td><td>MEGR-295 Series</td><td>35</td><td></td></t<>	ME990-10 Series92	ME1699	196	MEGR-295 Series	35	
ME990-24 Series .96 ME1702 Series .198 MEGR-350 Series .38 MEJ505 .138 ME990-3F Series .103 ME1704B .198 MEGR-351 .38 MEJ510 .138 ME990-4F Series .107 ME1705A .198 MEGR-360 .38 MEJ511 .138 ME990S-2DFM Series .97 ME2130 .25-26, 29-30 MEGR-861 .33, 35 MEJ512 .138 ME990S-2F-16 Series .97 ME2131 .204 MEGR-862 .33, 35, 35 MEJ513 .138 ME990S-3DF .105 ME2132 .204 MEGR-900 .33, 35, 35 MEJ516 .138 ME990S-3DFM Series .105 ME3162 Series .129 MEGR-1122H Series .09 MEJ520 .138 ME990S-3DFO Series .106 ME3194C .90 MEGR-1122H Series .09 MEJ520 .138 ME990S-3F-24 Series .105 ME3197C .90 MEGR-1133 Series .45 MEJ526 .138,142 ME990SAR-4DFM Series .108 ME3400 Series .88 MEGR-1222 Series .17	ME990-10-902114	ME1700 Series	198	MEGR-298 Series	35	MEJ503138
ME990-3F Series 103 ME1704B 198 MEGR-351 38 MEJ510 138 ME990-4F Series 107 ME1705A 198 MEGR-360 38 MEJ511 138 ME990S-2DFM Series .97 ME2130 25-26, 29-30 MEGR-861 33, 35 MEJ512 138 ME990S-2F-16 Series .97 ME2131 204 MEGR-862 33, 35, 35 MEJ513 138 ME990S-3DF .105 ME2132 204 MEGR-900 33, 35, 35 MEJ516 138 ME990S-3DFM Series .105 ME3162 Series 129 MEGR-1122H Series .09 MEJ520 138 ME990S-3DFO Series .106 ME3194C .90 MEGR-1222H Series .10 MEJ520 .138 ME990S-3F-24 Series .105 ME3197C .90 MEGR-1133 Series .45 MEJ526 .138,142 ME990SAR-4DFM Series .108 ME3400 Series .88 MEGR-1222 Series .17 MEJ542 .138 ME991-10 Series .93 ME3600 Series .84 MEGR-1222D Series .16 MEJ552		ME1701 Series	198	MEGR-300 Series	32	MEJ504138
ME990-4F Series 107 ME1705A 198 MEGR-360 38 MEJ511 138 ME990S-2DFM Series .97 ME2130 .25-26, 29-30 MEGR-861 .33, 35 MEJ512 .138 ME990S-2F-16 Series .97 ME2131 .204 MEGR-862 .33, 35, 35 MEJ513 .138 ME990S-3DF .105 ME2132 .204 MEGR-900 .33, 35, 35 MEJ516 .138 ME990S-3DFM Series .105 ME3162 Series .129 MEGR-1122H Series .09 MEJ520 .138 ME990S-3DFO Series .106 ME3194C .90 MEGR-1222H Series .10 MEJ524 .138 ME990S-3F-24 Series .105 ME3197C .90 MEGR-1133 Series .45 MEJ526 .138,142 ME990SAR-4DFM Series .108 ME3400 Series .88 MEGR-1222 Series .17 MEJ542 .138,142 ME990SAR-6DFM Series .108 ME3500 Series .84 MEGR-1222D Series .16 MEJ552 .138 ME991-10 Series .93 ME3600 Series .85 MEGR-1222H Series	ME990-24 Series96			MEGR-350 Series	38	
ME990S-2DFM Series .97 ME2130 .25-26, 29-30 MEGR-861 .33, 35 MEJ512 .138 ME990S-2F-16 Series .97 ME2131 .204 MEGR-862 .33, 35, 35 MEJ513 .138 ME990S-3DF .105 ME2132 .204 MEGR-900 .33, 35, 35 MEJ516 .138 ME990S-3DFM Series .105 ME3162 Series .129 MEGR-1122H Series .09 MEJ520 .138 ME990S-3DFO Series .106 ME3194C .90 MEGR-1222H Series .10 MEJ524 .138 ME990S-3F-24 Series .105 ME3197C .90 MEGR-1133 Series .45 MEJ526 .138,142 ME990SAR-4DFM Series .108 ME3400 Series .88 MEGR-1222 Series .17 MEJ542 .138,142 ME990SAR-6DFM Series .108 ME3500 Series .84 MEGR-1222D Series .16 MEJ552 .138 ME991-10 Series .93 ME3600 Series .85 MEGR-1222HT Series .13 MEJ580 .138 ME991-16 Series .98 ME4231-4857 .206 MEGR-1232 S	ME990-3F Series103	ME1704B	198	MEGR-351	38	MEJ510138
ME990S-2F-16 Series .97 ME2131 204 MEGR-862 .33, 35, 35 MEJ513 .138 ME990S-3DF .105 ME2132 204 MEGR-900 .33, 35, 35 MEJ516 .138 ME990S-3DFM Series .105 ME3162 Series .129 MEGR-1122H Series .09 MEJ520 .138 ME990S-3DFO Series .106 ME3194C .90 MEGR-1222H Series .10 MEJ524 .138 ME990S-3F-24 Series .105 ME3197C .90 MEGR-1133 Series .45 MEJ526 .138,142 ME990SAR-4DFM Series .108 ME3400 Series .88 MEGR-1222 Series .17 MEJ542 .138,142 ME990SAR-6DFM Series .108 ME3500 Series .84 MEGR-1222D Series .16 MEJ552 .138 ME991-10 Series .93 ME3600 Series .85 MEGR-1222HT Series .13 MEJ580 .138 ME991-16 Series .98 ME4231-4857 .206 MEGR-1232 Series .25 MEJ595 .211 ME991-24 Series .98 ME5231-ME5835 .206 MEGR-1232E Ser	ME990-4F Series107			MEGR-360	38	
ME990S-3DF 105 ME2132 204 MEGR-900 33, 35, 35 MEJ516 138 ME990S-3DFM Series 105 ME3162 Series 129 MEGR-1122H Series 09 MEJ520 138 ME990S-3DFO Series 106 ME3194C 90 MEGR-1222H Series 10 MEJ524 138 ME990S-3F-24 Series 105 ME3197C 90 MEGR-1133 Series 45 MEJ526 138,142 ME990SAR-4DFM Series 108 ME3400 Series 88 MEGR-1222 Series 17 MEJ542 138,142 ME990SAR-6DFM Series 108 ME3500 Series 84 MEGR-1222D Series 16 MEJ552 138 ME991-10 Series 93 ME3600 Series 85 MEGR-1222H Series 13 MEJ580 138 ME991-16 Series 98 ME4231-4857 206 MEGR-1232 Series 25 MEJ595 211 ME991-24 Series 98 ME5231-ME5835 206 MEGR-1232 Series 31 MEJ600 207	ME990S-2DFM Series97	ME2130	25-26, 29-30			
ME990S-3DFM Series 105 ME3162 Series 129 MEGR-1122H Series .09 MEJ520 .138 ME990S-3DFO Series 106 ME3194C .90 MEGR-1222H Series .10 MEJ524 .138 ME990S-3F-24 Series .105 ME3197C .90 MEGR-1133 Series .45 MEJ526 .138,142 ME990SAR-4DFM Series .108 ME3400 Series .88 MEGR-1222 Series .17 MEJ542 .138,142 ME990SAR-6DFM Series .108 ME3500 Series .84 MEGR-1222D Series .16 MEJ552 .138 ME991-10 Series .93 ME3600 Series .85 MEGR-1222HT Series .13 MEJ580 .138 ME991-16 Series .98 ME4231-4857 .206 MEGR-1232 Series .25 MEJ595 .211 ME991-24 Series .98 ME5231-ME5835 .206 MEGR-1232 Series .31 MEJ600 .207	ME990S-2F-16 Series97	ME2131	204			MEJ513138
ME990S-3DFO Series 106 ME3194C 90 MEGR-1222H Series 10 MEJ524 138 ME990S-3F-24 Series 105 ME3197C 90 MEGR-1133 Series 45 MEJ526 138,142 ME990SAR-4DFM Series 108 ME3400 Series 88 MEGR-1222 Series 17 MEJ542 138,142 ME990SAR-6DFM Series 108 ME3500 Series 84 MEGR-1222D Series 16 MEJ552 138 ME991-10 Series 93 ME3600 Series 85 MEGR-1222HT Series 13 MEJ580 138 ME991-16 Series 98 ME4231-4857 206 MEGR-1232 Series 25 MEJ595 211 ME991-24 Series 98 ME5231-ME5835 206 MEGR-1232E Series 31 MEJ600 207	ME990S-3DF105	ME2132	204	MEGR-900	33, 35, 35	
ME990S-3F-24 Series 105 ME3197C 90 MEGR-1133 Series 45 MEJ526 138,142 ME990SAR-4DFM Series 108 ME3400 Series 88 MEGR-1222 Series 17 MEJ542 138,142 ME990SAR-6DFM Series 108 ME3500 Series 84 MEGR-1222D Series 16 MEJ552 138 ME991-10 Series 93 ME3600 Series 85 MEGR-1222HT Series 13 MEJ580 138 ME991-16 Series 98 ME4231-4857 206 MEGR-1232 Series 25 MEJ595 211 ME991-24 Series 98 ME5231-ME5835 206 MEGR-1232E Series 31 MEJ600 207	ME990S-3DFM Series105					
ME990SAR-4DFM Series. 108 ME3400 Series. 88 MEGR-1222 Series. 17 MEJ542. 138,142 ME990SAR-6DFM Series. 108 ME3500 Series. 84 MEGR-1222D Series. 16 MEJ552. 138 ME991-10 Series. 93 ME3600 Series. 85 MEGR-1222HT Series. 13 MEJ580. 138 ME991-16 Series. 98 ME4231-4857. 206 MEGR-1232 Series. 25 MEJ595. 211 ME991-24 Series. 98 ME5231-ME5835. 206 MEGR-1232 Series. 31 MEJ600. 207				MEGR-1222H Series	10	
ME990SAR-6DFM Series 108 ME3500 Series 84 MEGR-1222D Series 16 MEJ552 138 ME991-10 Series 93 ME3600 Series 85 MEGR-1222HT Series 13 MEJ580 138 ME991-16 Series 98 ME4231-4857 206 MEGR-1232 Series 25 MEJ595 211 ME991-24 Series 98 ME5231-ME5835 206 MEGR-1232E Series 31 MEJ600 207	ME990S-3F-24 Series105					
ME991-10 Series .93 ME3600 Series .85 MEGR-1222HT Series .13 MEJ580 .138 ME991-16 Series .98 ME4231-4857 .206 MEGR-1232 Series .25 MEJ595 .211 ME991-24 Series .98 ME5231-ME5835 .206 MEGR-1232 Series .31 MEJ600 .207						
ME991-16 Series						
ME991-24 Series98 ME5231-ME5835206 MEGR-1232E Series31 MEJ600						
ME992-10 Series						
	ME992-10 Series94	ME5930 Series	195	MEGR-1232T Series	30	MEJ600-02138, 209

MEJ601 Series207	MEP841 Series72
MEJ602211	MEP841H66
MEJ602H141,167	MEP841H-24/1669
MEJ603HP211	MEP841HC Series66
MEJ603HP-01138	MEP87382
MEJ603LP211	MEP930WG153
MEJ603LP-01138	MEP96028
MEJ604211	MEP980PN-100116
MEJ606141	MEP990-24114
MEJ608B-02211	MEP990-2DFM & 3DFM118
MEJ610 Series208	MEP990-4DFM & 6DFM118
MEJ700138	MEP990-4DFM/3DFM119, 157
MEJ701138	MEP990-4F114
MEJ702138	MEP994-2F102
MEJ703138	MEP995S Series64
ME-KVA210	MEP996S Series64
ME-KVB210	MEP997S-24/1665
ME-LD Series208	MEP99869
ME-NS4 Series203	MEP999S Series64
MEP2 Series204	MEP999SPE-1665
MEP082137	MEP1600 Series21
MEP100197	MEP163225-27
MEP104-24129	MEP-GMC1140
MEP104-95140	MEP-RDC1140
MEP10555	MEPS-433-45A165
MEP120B/MEP120C136	MEPS-443-45A165
MEP121184	MEPS-445-21162
MEP122184	MEPS-453-45A165
MEP123158	MER401 Series188
MEP125178	MER403 Series188
MEP126179	MER404 Series188
MEP147136	MER405 Series188
MEP148135-136	MER406AR Series188
MEP167135-136	MER407 Series188
MEP168135-136	MER408 Series188
MEP170161	MER409 Series188
MEP173160	MER410 Series188
MEP174160	MER412 Series188
MEP175C162	MER413 Series188
MEP175P162	MER414 Series188
MEP175-45162	MER421 Series188
MEP175-90162	MER422 Series188
MEP178/ME178K158, 161	MER423 Series188
MEP18382,136	MER425 Series189
MEP183-10282	MER425H Series189
MEP200FIR84, 163	MER425HSS Series189
MEP250161,163	MER425SS Series189
MEP300FIR84, 163	MER426 Series188
MEP456A198	MER426H Series189
MEP502134	MER427 Series188
MEP503134	MER428 Series188
MEP650114	MER429 Series188
MEP651114	MER432 Series211
MEP700185	MER434 Series188
MEP801 Series76 ,78	MER470-MER473190
MEP802 Series76, 78	MER610 Series187
MEP803PCK Series78	MER611 Series187
MEP804 Series76, 78	MER613 Series187
MEP840 Series72	ME-RVSDC-4194
MEP840H66	ME-QTG127A209
MEP840HC Series66	ME-QTG128B209

/IE-QTG16A	
/IE-QTG16B	
MES-FG1280 Series	.146
MES-FG1281 Series	.147
/IES-FG1284-001U	.145
/IES-FG2184-001U	.146
MES-FG2281 Series	146
MES-FG2284-001U	.145
MES-FG3981 Series	145
/IE-SKVA	.210
ME-SKVB	.210
MES-PVE10ARF	141
MES-PVE2030BC Series	176
MES-PVE2035AT Series	177
MES-PVE2098 Series	.179
MES-PVE3250 Series174	-175
/IE-SQTG-4A	.209
ME-SQTG-4B	
/IE-TGA	
ИЕ-TGB	
MESTF33	
MET443	
/IET444	
/IET445	
1E-T9-444	
METL051	
METL052	
/IE-US4 Series	
/IE-VA1210	
/IE-VA2210	
ле-VB1	
ле-vв2	
MEV25 Series	
/IEV50 Series	
MEV75 Series	
MEV75FIR	
MEV125 Series157	
MEV200FIR Series	
MEV200SIR Series	
//EV250 Series157	
/IEV250-013	
MEV300FIR Series	
MEV300FIR-3F Series	
MEVS-PVE431 Series	
NEVS-PVE445 Series	
MEVS-UVE433 Series	
MEVS-UVE443 Series	
//EVS-UVE445 Series	
NEVS-UVE445 Series NEVS-UVE453 Series	
MEW1-MEW6	
'I∟∀∀ I ⁻ IVI∟∀∀∪	109

PRODUCTS BY SECTION

EXCELA-FLO REGULATORS

TRUCK & PLANT EQUIPMENT

ACCU-MAX FLOAT GAUGES

PRESSURE RELIEF VALVES & MANIFOLDS

DOT/ASME CONTAINER VALVES

DISPENSING VALVES & ADAPTERS

PIGTAILS, HOGTAILS & HOSE ASSEMBLIES

FITTINGS & ACCESSORIES

Α

Acme Adapters & Reducers Acme Caps, Flanges & Plugs Acme Spanner Wrenches Actuators & Accessories

Е

Back Check Valves
Back Chech Fill Valves (Single and Double)
Back Pressure Regulator Relief Valves
Breakaway Couplings & Accessories
Bulkheads
Bypass Valves

C

Camping Elbows, Fittings & Tees
Camping Kits & Adapters
Carburetion Equipment
CGA 555 Fittings
Combination Valves
Companion Flanges
Container Fill Valves

Container Service Valves Cross-Over Self Load Intake Adaper Cylinder Collars Cylinder Valve Wrenches (OPD/QCC & POL)

D

Dielectric Pigtails Dielectric Unions

Dispensing Filter (for LPG/NH3) Dispensing Valves (Quick Acting) Double Back Check Valves Double Check Filler Valves

Е

Engine Fuel Valves & Accessories
Emergency Shutoff Valves & Accessories
Equalizing Valves (Vapor)
Excess Flow Adapters

Excess Flow Valves (Container)

H

Filler Couplings
Fill Check Adapters (Hose End)
Ferrules & Menders (Hose)
Fixed Maximum Liquid Level Gauges
Flange Unions
Flange Adapters
Flare Fittings
Flex-Vent Regulator Vent Kit

Float Gauges & Accessories Flow Indicating Check Valve Four Bolt Flange Union

Fuse Plugs

G

Gas Box (Convenience Outlet)
Globe & Angle Valves
Grounding Stud

Н

High Pressure Gas Connections
High Pressure Test Blocks & Accessories
Hogtails (Copper)
Hose Barbs

Hoses (Thermoplastic)
Hose End Delivery Valves & Accessories
Hose End Valve Holster
Hose End Swivel Connectors
Hose Clamp Couplings

Hose Reel Control Switch Covers

Т

Internal Valves & Accessories

Hose Reel Control

Leak Detector

L

Leak Check and Regulator Testing Kits LED Light Strip Liquid Transfer Valves & Adapters Locking Handwheel Kit Low Emission Products Low Pressure Test Blocks, Kits & Accessories

M

Manifolds (Relief Valves)
Methanol Injector
Multi-Purpose Valves
Multi-Service Valves

Ν

Needle Valves

Ρ

Pigtails (Copper)
Pipeaway Adapters
Pipe Thread Adapters
POL Filler Couplings
POL Fittings
POL Thread Clean Out Tool
Pressure Gauges & Accessories
Pressure Test Kits, Blocks & Accessories

Q

Quick Acting Hose End Valves (Low Emission)

Pump Auxiliary Suction Intake Flange Adapters

Quick Connect Filler Coupling Quick Disconnect Couplings

R

Railcar ESV
Regulators & Accessories
Relief Valves & Accessories (Hydrostatic)
Relief Valves & Accessories (Pressure)

S

Safe-T-Locks
Seal Gasket Kit
Serviceman's Friend
Service Valves
Sight Flow Valves
Single Check Remote Fill Valve
Smart Interlock Technologies & Accessories
Socket Weld Bodies
Strainers
Stainless Steel Braided Pigtails
Swivel Connectors (Hose End)

Т

Tank Filler Valves
Tee Check & Block Manifolds
Thermometers (Container)
Toggle Valves (Quick Acting)
Turbo-Flo LE Excela-Flange Dry Break
Transfer Valves
Turbo-Flo LE Transfer System &
Accessories
Turbo-Flo LE Shutoff Valve & Accessories
Type I (QCC) Filler Couplings & Adapters
Type I (QCC) Connectors

U

Underground Tank Cluster Manifold Underground Tank Cluster Removal Tool Utility Bracket

V

Vapor Couplings Vapor Equalizing Valves Vent Valves

V۷

Wheel Chocks & Accessories Withdrawal Valves

Υ

Y-Strainers

Warranty Information

WARNING

Marshall Excelsior's products are mechanical devices made of materials such as rubber and metal, and are subject to wear, the effects of contaminants, corrosion, and aging, and these devices will eventually become inoperative. Regular inspection and maintenance is essential. Marshall Excelsior's products have a long record of quality and service, and therefore LP-Gas dealers may forget hazards that can arise from using aging devices that have outlived their safe service life. The safe service life of these products will be affected by the environment and the conditions of their use. The LP-Gas dealer knows better than anyone what this environment and the conditions of use are.

There are developing trends in state legislation and proposed national legislation making the owner of products responsible for replacing products before they outlive their safe service life. LP-Gas dealers should be aware of such legislation as it affects them.

All Marshall Excelsior products must be installed, inspected and maintained by a trained and experienced professional adhering to all installation instructions, product and safety warnings, local, state, and federal regulations, codes and standards and any other standards set by, but not limited to, NFPA, DOT or ANSI.

LP-Gas is a highly explosive and flammable gas that should never be vented near a possible ignition source.

LIMITED WARRANTY

THIS WARRANTY for Marshall Excelsior manufactured products is provided by Marshall Excelsior, Inc., 1506 George Brown Drive, Marshall, MI 49068. Marshall Excelsior, unless otherwise specified in writing, warrants to the original buyer that for a period of five (5) years from the date of manufacture its products and repair kits will be free from defects in material and workmanship under normal service and use. This warranty covers manufacturing defects MARSHALL EXCELSIOR'S LIABILITY (EXCEPT AS TO TITLE) only, and does not cover defects and product non-compliance due to, misuse, alteration, neglect, accident, fire, or other external causes, alterations, or repairs. This limited warranty also does not cover normal wear and tear. During this warranty period, if a defect arises in the product, and you follow the instructions for returning the product, Marshall Excelsior will, at its option, to the extent permitted by law, either (i) repair the product using either new or refurbished parts, (ii) replace the product with a new or refurbished product that is equivalent to the product that is to be replaced, or (iii) refund to you all or part of the purchase price of the product. This limited warranty applies to the extent permitted by law, to any repair, replacement part or replacement device for the remainder of the original warranty period or for ninety (90) days whichever period is longer. All replaced parts and products for which a refund is given shall become the property of Marshall Excelsior. This is the only warranty or representation made by Marshall Excelsior, and the sole basis for liability respecting quality, performance, defects, repair, delivery, and replacement of products and repair kits. The foregoing shall constitute Marshall Excelsior's sole liability.

Marshall Excelsior does not warrant any product or part that has been altered, accidentally damaged, disassembled, modified, misused, neglected, not properly maintained or installed. Marshall Excelsior does not warrant cosmetic issues including but not limited to dents, scratches, product discoloration, color fading or any other imperfection that does not affect the functionality of the product. Marshall Excelsior does not warranty any product

or part not installed according to Marshall Excelsior's installation instructions or installed in violation of any regulation or warning by state, local, or federal regulators, or in violation of any standard or code set by, but not limited to, NFPA, DOT or ANSI requirements. The foregoing shall constitute Marshall Excelsior's sole liability to distributors, vendees and end users.

K&A PRODUCTD LIMITED WARRANTY

Marshall Excelsior warrants K&A products and repair kits to the original buyer to be free of defects in material and workmanship under normal service and use for one year from manufactured date

LIMITATIONS

TO THE EXTENT PERMITTED BY LAW, THE WARRANTY AND REMEDIES SET FORTH ABOVE ARE EXCLUSIVE AND IN LIEU OF ALL OTHER WARRANTIES AND REMEDIES, AND MARSHALL EXCELSIOR SPECIFICALLY DISCLAIMS ALL STATUTORY OR IM-PLIED WARRANTIES, INCLUDING, BUT NOT LIMITED TO, WAR-RANTIES OF MERCHANTABILITY, FITNESS FOR A PARTICULAR PURPOSE AND AGAINST HIDDEN OR LATENT DEFECTS. IF MARSHALL EXCELSIOR CANNOT LAWFULLY DISCLAIM STATU-TORY OR IMPLIED WARRANTIES, THEN TO THE EXTENT PER-MITTED BY LAW, ALL SUCH WARRANTIES SHALL BE LIMITED IN DURATION TO THE DURATION OF THIS EXPRESS LIMITED WARRANTY AND TO REPAIR OR REPLACEMENT AND SERVICE.

MARSHALL EXCELSIOR IS NOT RESPONSIBLE FOR DIRECT, SPECIAL, INCIDENTAL OR CONSEQUENTIAL DAMAGES RE-SULTING FROM ANY BREACH OF WARRANTY OR UNDER ANY OTHER LEGAL THEORY.

ARISING OUT OF THE SALE, USE OR OPERATION OF PRODUCTS OR REPAIR KITS, WHETHER ON CLAIMS FOR BREACH OF WAR-RANTY, CONTRACT, NEGLIGENCE OR OTHERWISE (INCLUD-ING CLAIMS OF CONSEQUENTIAL OR INCIDENTAL DAMAGES) SHALL NOT IN ANY EVENT EXCEED THE COST OF FURNISHING OR REPLACEMENT OF THE DEFECTIVE PRODUCT OR REPAIR

WARRANTY CLAIMS AND NOTICE

Warranty claims shall be made in writing to Marshall Excelsior's Home Office at 1506 George Brown Drive, Marshall, Michigan 49068 by the distributor, vendee or end user within twenty (20) days of discovery of the defect and the product must be postmarked and shipped F.O.B. origin to Marshall Excelsior's Home Office within thirty (30) days of the discovery of the defect. Marshall Excelsior will not accept any products or repair kits that does not have a Return Material Authorization (RMA) number from the Home Office in Marshall, Michigan. After Marshall Excelsior has inspected the product and deemed the product to be defective, at its discretion, Marshall Excelsior will repair, replace or refund the purchase price of the defective product or repair kit. If the buyer does not comply with the above stated requirements the buyer will waive unconditionally and absolutely any and all claims arising out of the alleged defect.

COMPLIANCE

Marshall Excelsior manufactures all of our products to the highest industry standards. All of our products meet or exceed the requirements of the Compressed Gas Association (CGA), the National Fire Protection Association (NFPA), American National Standards Institute (ANSI), American Society of Mechanical Engineers (ASME) or Underwriters Laboratories, Inc. (UL) where indicated.

PRODUCT CHANGES

Marshall Excelsior reserves the right to change product specifications at any time. We are constantly evaluating our products and incorporating engineering advances to ensure our products perform and comply with changes in market conditions, government mandates, and code changes. Marshall Excelsior shall not be required to modify any equipment already sold or in service.

FILTERS

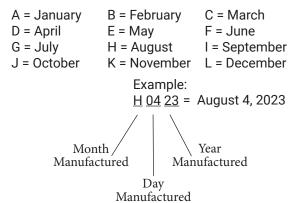
Marshall Excelsior develops products to be used in a debris, dirt and contamination free system. Installing an in-line filter may be necessary in a system that contains unclean product or when the system contains debris, dirt, scale, rust or other contaminates.

PRODUCT AGE

Marshall Excelsior products are mechanical devices that are subject to wear, contaminants, corrosion, and aging of components made of materials such as rubber and metal. Over time these devices will eventually become inoperative. The safe service life of these products will reflect the environment and conditions of use that they are subjected to. Regular inspection and maintenance is essential. Marshall Excelsior products have a long record of quality and service, so LP-Gas dealers may forget hazards that can arise from using aging devices that have outlived their safe service life. The length of a device's life is determined by the environment in which it is used, and the LP-Gas dealer knows better than anyone about this environment.

There are developing trends in state legislation and proposed national legislation making the owner of products responsible for replacing products before they outlive their safe service life. LP-Gas dealers should be aware of such legislation as it affects them.

To determine the product's age, check the product for a date code consisting of a series of letters and numbers.



NOTE: Internal relief valves feature a different date code system.



SIR/ EXTERNAL RELIEF VALVES





BASE ENGINEERING

Marshall Excelsior Company is very proud to have BASE Engineering, a world leader in fuel transfer automation, as a part of the MEC Group of companies. Our combined expertise allows us to provide customers with exceptional application depth and collaborative solutions for today and tomorrow's oil & gas industry.

Headquartered in Saint John, New Brunswick Canada, BASE Engineering specializes in systems that provide safe, reliable wireless connection, control and reporting. Since 1996 over 100,000 BASE systems have been deployed around the globe to increase job safety and productivity.

BASE systems are the perfect complement to MEC's innovative industrial LPG and NH_3 equipment. In this partnership we share a passion for all things tank and truck related, as well as a strong dedication to exceed our customer's expectations.

WE SPEAK TRUCK



ProControl3 Universal Remote

PHONE 1.800.924.1010
WEB WWW.BASENG.COM





MARSHALL EXCELSIOR COMPANY

1506 GEORGE BROWN DRIVE . MARSHALL, MI UNITED STATES . 49068

PHONE 1.269.789.6700

E-MAIL SALES@MARSHALLEXCELSIOR.COM

WEBSITE MARSHALLEXCELSIOR.COM



